Application: Achievement First Linden Charter School

Achievement First External Reporting - external reporting@achievementfirst.org 2022-2023 Annual Report

Summary

ID: 000000185

Last submitted: Nov 1 2023 09:32 PM (EDT)

Labels: SUNY Trustees

Entry 1 School Info and Cover Page

Completed - Aug 1 2023

Instructions

Required of ALL Charter Schools

Each Annual Report begins with a completed School Information and Cover Page. The information is collected in a survey format within the <u>Annual Report Portal</u>. When entering information in the portal, some of the following items may not appear, depending on your authorizer and/or your responses to related items.

Entry 1 School Information and Cover Page

(New schools that were not open for instruction for the 2022-2023 school year are not required to complete or submit an annual report this year).

Please be advised that you will need to complete this cover page (including signatures) <u>before</u> all of the other tasks assigned to you by your school's authorizer are visible on your task page. While completing this cover page task, please ensure that you select the correct authorizer (as of June 30, 2023) or you may not be assigned the correct tasks.

BASIC INFORMATION

a. SCHOOL NAME

(Select name from the drop down menu)

ACHIEVEMENT FIRST LINDEN CHARTER SCHOOL 800000082611

AF Linden
b. CHARTER AUTHORIZER (As of June 30th, 2023)
Please select the correct authorizer as of June 30, 2023 or you may not be assigned the correct tasks.
SUNY BOARD OF TRUSTEES
c. School Unionized
Is your charter school unionized?
No
d. DISTRICT / CSD OF LOCATION
CSD #19 - BROOKLYN
e. Date of Approved Initial Charter
Oct 28 2013
f. Date School First Opened for Instruction
Aug 21 2014

a1. Popular School Name

g. Approved School Mission and Key Design Elements
(Regents, NYCDOE and Buffalo BOE authorized schools only)
We are a SUNY authorized school.
h. School Website Address
https://www.achievementfirst.org/school/achievement-first-linden-elementary-school/
i. Total Approved Charter Enrollment for 2022-2023 School Year
824
j. Total Enrollment on June 30, 2023 - excluding Pre-K program enrollment
679

k. Grades Served

O 1 1 1 1 1 1	0000 0000		/ 1 1	D 1/		
Grades served during th	ie 2022-2023	school vear	(exclude	Pre-K	program	students):

Use the CTRL button to select multiple grades to accurately capture every grade level served.

Responses Selected:

k		
1		
2		
3		
4		
5		
6		
7		
8		

I. Charter Management Organization

Do you have a **Charter Management Organization**?

Yes

I1. Charter Management Organization Name

Achievement First

info@achievementfirst.org	
13. Charter Management Organization Email Phone Num	ber
203-773-3223	
FACILITIES INFORMATION	
m. FACILITIES	
Will the school maintain or operate multiple sites in 2023-20)24?
	Yes, 2 sites
School Site 1 (Primary)	

12. Charter Management Organization Email Address

m1. SCHOOL SITES

Please provide information on Site 1 for the upcoming school year.

	Physical Address	Phone Number	District/CSD	Grades to be Served at Site for previous year (K-5, 6-9, etc.)	Grades to be Served at Site for coming year (K-5, 6-9, etc.)	Receives Rental Assistance for Which Grades (If yes, enter the appropriate grades. If no,
	000)/5 =					enter No).
Site 1	800 Van Siclen Ave Brooklyn	347-471-2700	NYC CSD 19	K-4	K-4	No

m1a. Please provide the contact information for Site 1.

	Name	Title	Work Phone	Alternate Phone	Email Address
School Leader	Mariama Diallo	Principal	347-471-2700		mariamadiallo@a chievementfirst.o rg.
Operational Leader	Stacy Ann Brissett	Director of Operations	347-471-2700		stacyannbrissett @achievementfir st.org
Compliance Contact	Min Kwon	Director of Compliance			minkwon@achie vementfirst.org
Complaint Contact	Blakely Simoneau	General Counsel			BlakelySimonea u@achievementf irst.org
DASA Coordinator	Stacy Ann Brissett	Director of Operations	347-471-2700		stacyannbrissett @achievementfir st.org
Phone Contact for After Hours Emergencies					

m1b. Is site 1 in public (co-located) space or in private space?

Co-located Space

$\ensuremath{\mathsf{m1c}}.$ Please list the terms of your current co-location.

	Date school	Is school	If so, list year	Is school	If so, list the	School at Full
	will leave	working with	expansion will	working with	proposed	Capacity at
	current co-	NYCDOE to	occur.	NYCDOE to	space and	Site
	location	expand into		move to	year planned	
		current		separate	for move	
		space?		space?		
Site 1		No		No		Yes

IF LOCATED IN PRIVATE SPACE IN NYC OR IN DISTRICTS OUTSIDE NYC

m1d. Upload a current Certificate of Occupancy (COO) and the annual Fire Inspection Report for school site 1 if located in private space in NYC or located outside of NYC.

Certificate of Occupancy and Fire Inspection. Provide a copy of a current and non-expired certificate of occupancy (if outside NYC or in private space in NYC). For schools that are not in district space (NYC colocations), provide a copy of a current and non-expired certificate of occupancy, and a copy of the current annual fire inspection results, which should be dated on or after July 1, 2023.

- Fire inspection certificates must be updated annually. For the upcoming school year 2023-2024,
 submit a current fire inspection certificate.
- If the fire inspection certificate is dated after the August 1, 2022 submission of the Annual Report, please submit the new certificate with the Annual Report entries due on November 1, 2023.

Site 1 Certificate of Occupancy (COO)

Site 1 Fire Inspection Report

This is required, marked optional for administrative purposes.

School Site 2

m2. SCHOOL SITES


Please provide information on Site 2 for the upcoming school year.

	Physical Address	Phone Number	District/CSD	Grades to be Served at Site	Grades to be Served at Site	Receives Rental
				for previous year (K-5, 6-9, etc.)	for coming year (K-5, 6-9, etc.)	Assistance for Which Grades (If yes, enter
						the appropriate grades. If no, enter No).
Site 2	2390 Pitkin Avenue, Brooklyn, NY 11208	347-471-2705	NYC CSD 19	5-8	5-8	Yes

m2a. Please provide the contact information for Site 2.

	Name	Title	Work Phone	Alternate Phone	Email Address
School Leader	Stephanie Blieka	Prinicpal	347-471-2705		stephanieblieka @achievementfir st.org
Operational Leader	Christine Williams	Director of Operations	347-471-2705		christinewilliams @achievementfir st.org
Compliance Contact	Min Kwon	Director of Compliance			minkwon@achie vementfirst.org
Complaint Contact	Blakely Simoneau	General Counsel			BlakelySimonea u@achievementf irst.org
DASA Coordinator	Christine Williams	Director of Operations	347-471-2705		christinewilliams @achievementfir st.org
Phone Contact for After Hours Emergencies					

m2b. Is site 2 in public (co-located) space or in private space?



IF LOCATED IN PRIVATE SPACE IN NYC OR IN DISTRICTS OUTSIDE NYC

m1d. Upload a current Certificate of Occupancy (COO) and the annual Fire Inspection Report for school site 2 if located in private space in NYC or located outside of NYC.

Certificate of Occupancy and Fire Inspection. Provide a copy of a current and non-expired certificate of occupancy (if outside NYC or in private space in NYC). For schools that are not in district space (NYC colocations), provide a copy of a current and non-expired certificate of occupancy, and a copy of the current annual fire inspection results, which should be dated on or after July 1, 2023.

- Fire inspection certificates must be updated annually. For the upcoming school year 2023-2024,
 submit a current fire inspection certificate.
- If the fire inspection certificate is dated after the August 1, 2022 submission of the Annual Report, please submit the new certificate with the Annual Report entries due on November 1, 2023.

Site 1 Certificate of Occupancy (COO)

Site 2 Fire Inspection Report

This is required, marked optional for administrative purposes.

n. List of owned, rented, leased facilities not used to educate students

Separate by semi-colon (;)

none

CHARTER REVISIONS DURING THE 2022-2023 SCHOOL YEAR

o. Were there any revisions to the school's charter during the 2022-2023 school year? (Please include approved or pending material and non-material charter revisions).

Please note, listing the revisions here does not constitute a request. Schools are advised to seek revision requests through their authorizer directly.

No			

ATTESTATIONS

p. Individual Primarily Responsible for Submitting the Annual Report. (To write type in a phone number with an extension, please use this format: 123-456-7890-3. The dash and number 3 at the end of the phone number refers to the individual's phone extension. Do not type in the work extension or the abbreviation for it - just the dash and the extension number after the phone number).

Name	Min Kwon
Position	Director of Compliance
Phone/Extension	(No response)
Email	minkwon@achievementfirst.org

q. Our signatures (Executive Director/School Leader/Head of School and Board President) below attest that all of the information contained herein is truthful and accurate and that this charter school is in compliance with all aspects of its charter, and with all pertinent Federal, State, and local laws, regulations, and rules. We understand that if any information in any part of this report is found to have been deliberately misrepresented, that will constitute grounds for the revocation of our charter. Click YES to agree and then use the mouse on your PC or the stylus on your mobile device to sign your name).

Responses Selected:

Yes			


As outlined in ENTRY 10:

Our signatures (Executive Director/School Leader/Head of School and Board President) below attest that our school has reviewed, understands and will comply with the employee clearance and fingerprint requirements as outlined in Entry 10 and found in the NYSED CSO Fingerprint Clearance Oct 2019 Memo. Click YES to agree.

Responses Selected:

Yes

Signature, Head of Charter School



Signature, President of the Board of Trustees



Date

Jul 24 2023



Entry 2 Links to Critical Documents on School Website

Completed - Aug 1 2023

Instructions

Required of ALL Charter Schools noting that SUNY-authorized charter schools are not required to submit item 5: Authorizer-approved DASA policy and NYSED-Approved School Discipline Policy

By law, each charter school is required to maintain certain notices and policies listed on its website. Please insert the link from the school's website for each of the items:

- 1. Current Annual Report (i.e., 2021-2022 Annual Report);[1]
- 2. Board meeting notices, agendas and documents;
- 3. New York State School Report Card;
- 4. Authorizer-approved DASA Policy and NYSED-Approved School Discipline Policy (For Regents, NYCDOE, and Buffalo BOE-Authorized Charter Schools ONLY);
- 5. District-wide safety plan, not a building level safety plan (as per the September 2021 <u>Emergency Response Plan Memo</u>;
- 6. Authorizer-approved FOIL Policy; and
- 7. Subject matter list of FOIL records. (Example: See NYSED Subject Matter List)

[1] Each charter school is required to make the Annual Report publicly available by August 1 and to post on their respective charter school website. Each school should post an updated and complete version to include accountability data and financial statements that are not or may not be available until after the August deadline (i.e., Repost when financials have been submitted in November.)

Form for Entry 2 Links to Critical Documents on School Website

School Name: Achievement First Linden Charter School

Required of ALL Charter Schools noting that SUNY-authorized charter schools are not required to submit item 4: Authorizer-approved DASA policy and NYSED-Approved School Discipline Policy

By law, each charter school is required to maintain certain notices and policies listed on its website. Please insert the Link from the school's website for each of the items:

New York State Report Card

Emergency Response Plan Memo

NYSED Subject Matter List

	Link to Documents
1. Current Annual Report (i.e., 2022-2023 Annual Report)	https://www.achievementfirst.org/schools/new-york/ (Reports are located by charter under "Additional Information, Notices, and Policies")
2. Board meeting notices, agendas and documents	https://www.achievementfirst.org/about-us/our-board-members/
3. New York State School Report Card	https://www.achievementfirst.org/schools/new-york/ (Reports are located by charter under "Additional Information, Notices, and Policies")
4. Authorizer-approved DASA Policy and NYSED- Approved School Discipline Policy (For Regents, NYCDOE, and Buffalo BOE-Authorized Charter Schools ONLY)	
5. District-wide safety plan, not a building level safety plan (as per the September 2021 Emergency Response Plan Memo	https://www.achievementfirst.org/schools/new-york/ (Plan is located by charter under "Additional Information, Notices, and Policies")
6. Authorizer-approved FOIL Policy	https://www.achievementfirst.org/schools/new-york/ (Policy is located by charter under "Additional Information, Notices, and Policies")
7. Subject matter list of FOIL records. (Example: See NYSED Subject Matter List)	https://www.achievementfirst.org/schools/new-york/ (Notice is located by charter under "Additional Information, Notices, and Policies")



Entry 3 Progress Toward Goals

Incomplete - Hidden from applicant

Instructions

Regents, NYCDOE, and Buffalo BOE-Authorized Charter Schools ONLY

The following tables reflect formatting in the online portal required for Board of Regents, NYCDOE, and Buffalo BOE authorized charter schools only. These charter schools should report all Progress Toward Charter Goals as per their currently approved charters no later than **November 1**, **2023**.

PLEASE NOTE: This is a required task, and it is marked optional for administrative purposes only.

Entry 3 Progress Toward Goals

PROGRESS TOWARD CHARTER GOALS

Regents, NYCDOE, and Buffalo BOE-Authorized Charter Schools ONLY

Complete the tables provided. List each goal and measure as contained in the school's currently approved charter, and indicate whether the school has met or not met the goal. Please provide information for all goals no later than November 1, 2023.

1. ACADEMIC STUDENT PERFORMANCE GOALS

Regents, NYCDOE, and Buffalo BOE-Authorized Charter Schools ONLY

The following tables reflect formatting in the online portal required for Board of Regents, NYCDOE, and Buffalo BOE authorized charter schools only. These charter schools should report all Progress Toward Charter Goals as per their currently approved charters no later than **November 1, 2023.**

2022-2023 Progress Toward Attainment of Academic Goals

	Academic Student Performance Goal	Measure Used to Evaluate Progress Toward Attainment of Goal	Goal - Met, Not Met or Unable to Assess	If not met, describe efforts the school will take to meet goal. If unable to assess goal, type N/A for Not Applicable
Academic Goal 1				
Academic Goal 2				
Academic Goal 3				
Academic Goal 4				
Academic Goal 5				
Academic Goal 6				
Academic Goal 7				
Academic Goal 8				
Academic Goal 9				
Academic Goal 10				

2.	Do	have	more	academic	goa	ls 1	to	add?	
----	----	------	------	----------	-----	------	----	------	--

(No response)

2022-2023 Progress Toward Attainment of Academic Goals

	Academic Student Performance Goal	Measure Used to Evaluate Progress Toward Attainment of Goal	Goal - Met, Not Met or Unable to Meet	If not met, describe efforts the school will take to meet goal. If unable to assess goal, type N/A for Not Applicable
Academic Goal 21				
Academic Goal 22				
Academic Goal 23				
Academic Goal 24				
Academic Goal 25				
Academic Goal 26				
Academic Goal 27				
Academic Goal 28				
Academic Goal 29				
Academic Goal 30				
Academic Goal 31				
Academic Goal 32				
Academic Goal 33				
Academic Goal 34				
Academic Goal 35				
Academic Goal 36				
Academic Goal 37				
Academic Goal 38				
Academic Goal 39				
Academic Goal 40				
Academic Goal 41				

Academic Goal 42 Academic Goal 43 Academic Goal 44 Academic Goal 45 Academic Goal 46 Academic Goal 47 Academic Goal 48 Academic Goal 48 Academic Goal 49 Academic Goal 50 Academic Goal 51 Academic Goal 52 Academic Goal 53 Academic Goal 54 Academic Goal 55 Academic Goal 56 Academic Goal 57 Academic Goal 58 Academic Goal 58 Academic Goal 57 Academic Goal 58 Academic Goal 58 Academic Goal 59 Academic Goal 60 Academic Goal 61 Academic Goal 62 Academic Goal 63 Academic Goal 64 Academic Goal 65 Academic Goal 65 Academic Goal 66 Academic Goal 67 Academic Goal 68 Academic Goal 67 Academic Goal 68 Academic Goal 68 Academic Goal 69 Academic Goal 69 Academic Goal 69 Academic Goal 60 Academic Goal 61 Academic Goal 62 Academic Goal 63 Academic Goal 64 Academic Goal 65 Academic Goal 67 Academic Goal 68 Academic Goal 68 Academic Goal 69 Academ			
Academic Goal 44 Academic Goal 45 Academic Goal 46 Academic Goal 47 Academic Goal 48 Academic Goal 49 Academic Goal 50 Academic Goal 51 Academic Goal 52 Academic Goal 53 Academic Goal 54 Academic Goal 55 Academic Goal 56 Academic Goal 57 Academic Goal 57 Academic Goal 58 Academic Goal 59 Academic Goal 61 Academic Goal 62 Academic Goal 63 Academic Goal 64 Academic Goal 65 Academic Goal 66 Academic Goal 66 Academic Goal 67	Academic Goal 42		
Academic Goal 45 Academic Goal 46 Academic Goal 47 Academic Goal 48 Academic Goal 49 Academic Goal 50 Academic Goal 51 Academic Goal 52 Academic Goal 53 Academic Goal 54 Academic Goal 55 Academic Goal 56 Academic Goal 57 Academic Goal 58 Academic Goal 58 Academic Goal 58 Academic Goal 59 Academic Goal 59 Academic Goal 59 Academic Goal 60 Academic Goal 61 Academic Goal 61 Academic Goal 62 Academic Goal 63 Academic Goal 64 Academic Goal 65 Academic Goal 65 Academic Goal 66 Academic Goal 66 Academic Goal 66 Academic Goal 67 Academic Goal 68 Academic Goal 68 Academic Goal 68 Academic Goal 66 Academic Goal 67 Academic Goal 66 Academic Goal 67 Academic Goal 67 Academic Goal 68 Academ	Academic Goal 43		
Academic Goal 46 Academic Goal 47 Academic Goal 48 Academic Goal 49 Academic Goal 50 Academic Goal 51 Academic Goal 52 Academic Goal 53 Academic Goal 54 Academic Goal 55 Academic Goal 55 Academic Goal 56 Academic Goal 57 Academic Goal 58 Academic Goal 58 Academic Goal 59 Academic Goal 59 Academic Goal 60 Academic Goal 61 Academic Goal 62 Academic Goal 63 Academic Goal 64 Academic Goal 65 Academic Goal 66 Academic Goal 66 Academic Goal 67 Academic Goal 66 Academic Goal 67 Academic Goal 66 Academic Goal 66 Academic Goal 66 Academic Goal 67 Academic Goal 66	Academic Goal 44		
Academic Goal 47 Academic Goal 48 Academic Goal 49 Academic Goal 50 Academic Goal 51 Academic Goal 52 Academic Goal 53 Academic Goal 54 Academic Goal 55 Academic Goal 56 Academic Goal 57 Academic Goal 58 Academic Goal 59 Academic Goal 59 Academic Goal 60 Academic Goal 61 Academic Goal 62 Academic Goal 63 Academic Goal 63 Academic Goal 64 Academic Goal 65 Academic Goal 66 Academic Goal 66 Academic Goal 67 Academic Goal 66	Academic Goal 45		
Academic Goal 48 Academic Goal 49 Academic Goal 50 Academic Goal 51 Academic Goal 52 Academic Goal 53 Academic Goal 54 Academic Goal 55 Academic Goal 55 Academic Goal 56 Academic Goal 57 Academic Goal 58 Academic Goal 58 Academic Goal 59 Academic Goal 60 Academic Goal 61 Academic Goal 62 Academic Goal 63 Academic Goal 63 Academic Goal 64 Academic Goal 65 Academic Goal 65 Academic Goal 66	Academic Goal 46		
Academic Goal 49 Academic Goal 50 Academic Goal 51 Academic Goal 52 Academic Goal 53 Academic Goal 54 Academic Goal 55 Academic Goal 55 Academic Goal 56 Academic Goal 57 Academic Goal 58 Academic Goal 59 Academic Goal 60 Academic Goal 61 Academic Goal 62 Academic Goal 63 Academic Goal 63 Academic Goal 64 Academic Goal 65 Academic Goal 65 Academic Goal 66	Academic Goal 47		
Academic Goal 50 Academic Goal 51 Academic Goal 52 Academic Goal 53 Academic Goal 54 Academic Goal 55 Academic Goal 55 Academic Goal 56 Academic Goal 57 Academic Goal 58 Academic Goal 58 Academic Goal 59 Academic Goal 60 Academic Goal 61 Academic Goal 62 Academic Goal 63 Academic Goal 63 Academic Goal 64 Academic Goal 65 Academic Goal 65 Academic Goal 66 Academic Goal 66 Academic Goal 67	Academic Goal 48		
Academic Goal 51 Academic Goal 52 Academic Goal 53 Academic Goal 54 Academic Goal 55 Academic Goal 55 Academic Goal 56 Academic Goal 57 Academic Goal 58 Academic Goal 59 Academic Goal 60 Academic Goal 61 Academic Goal 62 Academic Goal 63 Academic Goal 63 Academic Goal 64 Academic Goal 65 Academic Goal 65 Academic Goal 66 Academic Goal 66 Academic Goal 67	Academic Goal 49		
Academic Goal 52 Academic Goal 53 Academic Goal 54 Academic Goal 55 Academic Goal 55 Academic Goal 56 Academic Goal 57 Academic Goal 57 Academic Goal 58 Academic Goal 59 Academic Goal 60 Academic Goal 61 Academic Goal 62 Academic Goal 63 Academic Goal 63 Academic Goal 64 Academic Goal 65 Academic Goal 66 Academic Goal 66 Academic Goal 66 Academic Goal 67	Academic Goal 50		
Academic Goal 53 Academic Goal 54 Academic Goal 55 Academic Goal 56 Academic Goal 57 Academic Goal 57 Academic Goal 58 Academic Goal 59 Academic Goal 60 Academic Goal 61 Academic Goal 62 Academic Goal 63 Academic Goal 64 Academic Goal 65 Academic Goal 65 Academic Goal 66 Academic Goal 66 Academic Goal 67	Academic Goal 51		
Academic Goal 54 Academic Goal 55 Academic Goal 56 Academic Goal 57 Academic Goal 58 Academic Goal 59 Academic Goal 60 Academic Goal 61 Academic Goal 62 Academic Goal 63 Academic Goal 64 Academic Goal 65 Academic Goal 66 Academic Goal 67	Academic Goal 52		
Academic Goal 55 Academic Goal 56 Academic Goal 57 Academic Goal 58 Academic Goal 59 Academic Goal 60 Academic Goal 61 Academic Goal 62 Academic Goal 63 Academic Goal 64 Academic Goal 65 Academic Goal 66 Academic Goal 67	Academic Goal 53		
Academic Goal 56 Academic Goal 57 Academic Goal 58 Academic Goal 59 Academic Goal 60 Academic Goal 61 Academic Goal 62 Academic Goal 63 Academic Goal 64 Academic Goal 65 Academic Goal 66 Academic Goal 67	Academic Goal 54		
Academic Goal 57 Academic Goal 58 Academic Goal 59 Academic Goal 60 Academic Goal 61 Academic Goal 62 Academic Goal 63 Academic Goal 64 Academic Goal 65 Academic Goal 66 Academic Goal 67	Academic Goal 55		
Academic Goal 58 Academic Goal 59 Academic Goal 60 Academic Goal 61 Academic Goal 62 Academic Goal 63 Academic Goal 64 Academic Goal 65 Academic Goal 66 Academic Goal 67	Academic Goal 56		
Academic Goal 59 Academic Goal 60 Academic Goal 61 Academic Goal 62 Academic Goal 63 Academic Goal 64 Academic Goal 65 Academic Goal 66 Academic Goal 67	Academic Goal 57		
Academic Goal 60 Academic Goal 61 Academic Goal 62 Academic Goal 63 Academic Goal 64 Academic Goal 65 Academic Goal 66 Academic Goal 67	Academic Goal 58		
Academic Goal 61 Academic Goal 62 Academic Goal 63 Academic Goal 64 Academic Goal 65 Academic Goal 66 Academic Goal 67	Academic Goal 59		
Academic Goal 62 Academic Goal 63 Academic Goal 64 Academic Goal 65 Academic Goal 66 Academic Goal 67	Academic Goal 60		
Academic Goal 63 Academic Goal 64 Academic Goal 65 Academic Goal 66 Academic Goal 67	Academic Goal 61		
Academic Goal 64 Academic Goal 65 Academic Goal 66 Academic Goal 67	Academic Goal 62		
Academic Goal 65 Academic Goal 66 Academic Goal 67	Academic Goal 63		
Academic Goal 66 Academic Goal 67	Academic Goal 64		
Academic Goal 67	Academic Goal 65		
	Academic Goal 66		
Academic Goal 59	Academic Goal 67		
	Academic Goal 59		

Academic Goal 60		
Academic Goal 61		
Academic Goal 62		

4. ORGANIZATION GOALS

For the 2022-2023 school year, any organization goals that cannot be evaluated due to school closure resulting in a lack of data and changes in testing, surveying, and other usual practices should be reported as "N/A".

2022-2023 Progress Toward Attainment of Organization Goals

	Organizational Goal	Measure Used to Evaluate Progress	Goal - Met, Not Met, or Unable to Assess	If not met, describe efforts the school will take to meet goal. If unable to assess goal, type N/A for Not Applicable
Org Goal 1				
Org Goal 2				
Org Goal 3				
Org Goal 4				
Org Goal 5				
Org Goal 6				
Org Goal 7				
Org Goal 8				
Org Goal 9				
Org Goal 10				
Org Goal 11				
Org Goal 12				
Org Goal 13				
Org Goal 14				
Org Goal 15				
Org Goal 16				
Org Goal 17				
Org Goal 18				
Org Goal 19				
Org Goal 20				

5.	Do	have	more	organizational	goals	to add?	
----	----	------	------	----------------	-------	---------	--

(No	response)
-----	-----------

6. FINANCIAL GOALS

2022-2023 Progress Toward Attainment of Financial Goals

	Financial Goals	Measure Used to Evaluate Progress	Goal - Met, Not Met, or Partially Met	If not met, describe efforts the school will take to meet goal.
Financial Goal 1				
Financial Goal 2				
Financial Goal 3				
Financial Goal 4				
Financial Goal 5				

7. Do have more financial goals to add?

(No response

2021-2022 Progress Toward Attainment of Financial Goals

	Financial Goals	Measure Used to Evaluate Progress	Goal - Met, Not Met, or Partially Met	If not met, describe efforts the school will take to meet goal.
Financial Goal 6				
Financial Goal 7				
Financial Goal 8				
Financial Goal 9				
Financial Goal 10				

Thank you.

Entry 3 Accountability Plan Progress Reports

Completed - Nov 15 2023

Instructions

SUNY-Authorized Charter Schools ONLY- Complete Template and Upload to Epicenter

SUNY-authorized charter schools must download an Accountability Plan Progress Report template at Accountability Plan Progress Report. After completing, SUNY-authorized charter schools must upload the document into the Annual Report Portal, **and** into the SUNY Epicenter document management system by September 15, 2023.

PLEASE NOTE: This is a required task, and it is marked optional for administrative purposes only.

AF Linden 22-23 K-8 SUNY APPR

Filename: AF_Linden_22-23_K-8_SUNY_APPR.pdf Size: 265.8 kB

Entry 4 - Audited Financial Statements

Completed - Nov 1 2023

Required of ALL Charter Schools

ALL SUNY-authorized charter schools must upload the financial statements and related documents in PDF format into the <u>Annual Report Portal</u> and into the SUNY Epicenter document management system no later than **November 1, 2023. SUNY-authorized charter schools** are asked to ensure that security features such as password protection are turned off.

ALL Regents, NYCDOE, and Buffalo BOE-authorized charter schools must upload final, audited financial statements to the <u>Annual Report Portal</u> no later than **November 1, 2023**. Upload the independent auditor's report, any advisory and/or management letter, and the internal controls report as one submission, combined into a PDF file, ensuring that security features such as password protections are removed from all school uploaded documents.

PLEASE NOTE: This task appears as visible and optional task in the online portal until August 1 2023 but will be identified as a required task thereafter and due on November 1, 2023. This is a required task, and it is marked optional for administrative purposes only.

ACHIEVEMENT FIRST BROOKLYN CHARTER SCHOOLS FINAL REPORT AUDIT 2023 (1)

Filename: ACHIEVEMENT FIRST BROOKLYN CHARTER v9ftqcB.pdf Size: 1.2 MB

Entry 4a – Audited Financial Report Template (SUNY)

Completed - Nov 1 2023

Instructions - SUNY-Authorized Charter Schools ONLY

SUNY-authorized schools must download the Excel spreadsheet entitled "Audited Financial Statement Template" at http://www.newyorkcharters.org/fiscal/. After completing, schools must upload the document into the Annual Report Portal and into the SUNY Epicenter document management system no later than **November 1, 2023.**

PLEASE NOTE: This is a required task, and it is marked optional for administrative purposes only.

2022-2023 Annual Financial Audit Template (Linden)

Filename: 2022-2023_Annual_Financial_Audit__h1fCJtp.xlsx Size: 174.4 kB

Entry 4b - Audited Financial Report Template (BOR/NYC/BOE)

Incomplete - Hidden from applicant

Instructions - Regents-Authorized Charter Schools ONLY

Regents-authorized schools must download and complete the Excel spreadsheet entitled "Audited Financial Report Template" from the online portal or the <u>2022-2023 Annual Reports</u> webpage. Upload the completed file in Excel format and submit by **November 1, 2023**.

Please complete one spreadsheet at the Education Corporation level and submit the same spreadsheet for each of the schools.

EDUCATION CORPORATIONS WITH MORE THAN ONE SCHOOL SHOULD COMPLETE THE EXCEL SPREADSHEET FOR THE EDUCATION CORPORATION AS A WHOLE, NOT FOR THE INDIVIDUAL SCHOOLS. PLEASE SUBMIT THE SAME EXCEL SPREADSHEET FOR EACH OF THE SCHOOLS.

PLEASE NOTE: This is a required task, and it is marked optional for administrative purposes only.

Entry 4c – Additional Financial Documents

Incomplete - Hidden from applicant

Regents, NYCDOE and Buffalo BOE authorized schools must upload financial documents and submit by **November 1, 2023**. The items listed below should be uploaded, with an explanation if not applicable or available. For example, a "federal Single Audit was not required because the school did not expend federal funds of more than the \$750,000 Threshold."

- 1. Advisory and/or Management letter
- 2. Federal Single Audit
- 3. Agreed-Upon Procedure Report
- 4. Evidence of Required Escrow Account for each school[1]
- 5. Corrective Action Plan for Audit Findings and Management Letter Recommendations

[1] Note: For BOR schools chartered or renewed after the 2017-2018 school year, the escrow account per school is \$100,000.

PLEASE NOTE: This is a required task, and it is marked optional for administrative purposes only.

Entry 4d - Financial Contact Information

Incomplete - Hidden from applicant

Regents, NYCDOE, and Buffalo BOE authorized schools should enter financial contact information directly into the form within the portal by November 1, 2023.

Form for "Financial Contact Information"

1. School Based Fiscal Contact Information

School Based Fiscal Contact Name	School Based Fiscal Contact Email	School Based Fiscal Contact Phone

2. Audit Firm Contact Information

School Audit Contact	School Audit Contact	School Audit Contact	Years Working With
Name	Email	Phone	This Audit Firm

3. If applicable, please provide contact information for the school's outsourced financial services firm.

Firm Name	Contact Person	Mailing Address	Email	Phone	Years With

Entry 5 – Fiscal Year 2023-2024 Budget

Completed - Nov 2 2023

<u>SUNY-authorized charter schools</u> should download the <u>2023-2024 Budget and Quarterly Report Template and the 2023-2024 Budget Narrative Questionnaire</u> from the SUNY website and upload the completed templates into the Annual Report Portal and into the Epicenter document management system. **Due November 1, 2023**.

<u>Regents, NYCDOE, and Buffalo BOE authorized charter schools</u> should upload a copy of the school's FY22 Budget using the <u>2023-2024 Budget Template</u> into the Annual Report Portal or from the Annual Report website. **Due November 1, 2023**.

The Assumptions column should be completed for all revenue and expense items unless the item is self-explanatory. Where applicable, reference the page number or section in the application narrative that indicates the assumption being made. For instance, student enrollment would reference the applicable page number in Section I, C of the application narrative.

PLEASE NOTE: This is a required task, and it is marked optional for administrative purposes only.

Budget Narrative Questionnaire

Filename: Budget_Narrative_Questionnaire_qPXNu6z.pdf Size: 49.9 kB

2023-24-Budget-and-Quarterly-Report-Linden

Filename: 2023-24-Budget-and-Quarterly-Repo_QRHUVzA.xlsx Size: 529.8 kB

Entry 6 - Board of Trustees Disclosure of Financial Interest Form

Completed - Aug 1 2023

Required of ALL Charter Schools

Each member of the charter school's Board of Trustees who served on a charter school education corporation governing one or more charter schools for any period during the 2022-2023 school year must complete and sign a Trustee <u>Disclosure of Financial Interest Form</u> is due on August 1, 2023. Acceptable signature formats include:

- Digitally certified PDF signature (i.e., DocuSign)
- Manual signature (1. download to print, 2. manually sign, 3. scan signed document to PDF, and 4. upload into portal)

All completed forms must be collected and uploaded in .PDF format for each individual member. The education corporation is responsible for ensuring that each member who served on the board during the 2022-2023 school year completes the form.

Charter schools **must** submit the latest version of the form. Forms completed from past years will not be accepted.

Trustees serving on an education corporation that governs more than one school are not required to complete a separate disclosure for each school governed by the education corporation. In the Trustee Disclosure of Financial Interest Form, trustees must disclose information relevant to any of the schools served by the governing education corporation.

Desiree Dalton

Filename: Desiree_Dalton_EszWCv2.pdf Size: 149.0 kB

Akeem Frett

Filename: Akeem_Frett_L5Ti8Wd.pdf Size: 136.7 kB

Jonathan Atkeson

Filename: Jonathan Atkeson 1CGSycb.pdf Size: 405.9 kB

Josh Vidro

Filename: Josh_Vidro_nlSl4Ey.pdf Size: 526.3 kB

Paul Cabana

Filename: Paul_Cabana_jNa9At4.pdf Size: 496.2 kB

Romy Coquillette

Filename: Romy_Coquillette_x331Rtl.pdf Size: 454.7 kB

Shawn Warren

Filename: Shawn_Warren_yCvx9yk.pdf Size: 424.1 kB

Kevin Miquelon

Filename: Kevin_Miquelon_gTeTKqh.pdf Size: 588.5 kB

Will Robalino_

Filename: Will_Robalino__MTsQbcG.pdf Size: 457.5 kB

Tamika Bradley

Filename: Tamika_Bradley_dlF6fJf.pdf Size: 5.4 MB

Warren Young

Filename: Warren_Young_tCEVV1H.pdf Size: 4.1 MB

Alison Richardson

Filename: Alison_Richardson_SDkpwJi.pdf Size: 9.9 MB

Anup Menon

Filename: Anup_Menon_DYSIpdO.pdf Size: 465.2 kB

Christopher Lynch

Filename: Christopher_Lynch_B6ZTqln.pdf Size: 487.6 kB

Amy Arthur Samuels

Filename: Amy_Arthur_Samuels_pzMCJKs.pdf Size: 3.2 MB

Entry 7 BOT Membership Table

Completed - Aug 1 2023

Instructions

Required of ALL charter schools

ALL charter schools or education corporations governing multiple schools must complete the Board of Trustees Membership Table within the online portal. Please be sure to include and identify parents who are members of the Board of Trustees and indicate whether parents are voting or non-voting members.

Entry 7 BOT Table

1. SUNY-AUTHORIZED charter schools are required to provide informati	tion for VOTING Trustees only.
2. REGENTS, NYCDOE, and BUFFALO BOE-AUTHORIZED charter sch	nools are required to provide information
for allVOTING and NON-VOTING trustees.	

Authorizer:

Who is the authorizer of your charter school?

SUNY

1. 2022-2023 Board Member Information (Enter info for each BOT member)

	Trustee Name	Trustee Email Address	Position on the Board	Committe e Affiliation s	Voting Member Per By- Laws (Y/N)	Number of Complet ed Terms Served	Start Date of Current Term (MM/DD/ YYYY)	End Date of Current Term (MM/DD/ YYYY)	Board Meetings Attended During 2022- 2023
1	Romy Coquillett e		Chair	e, Academi c, Facilities	Yes	2	7/1/2022	9/30/202	8
2	Rhonda Barros		Trustee/ Member	N/A	Yes	1	7/1/2021	6/30/202	5 or less
3	Desiree Dalton		Parent Rep	Academi c	Yes	2	7/1/2022	6/30/202	7
4	Tamika Bradley		Parent Rep	Academi c	Yes	2	7/1/2022	6/30/202	7
5	Jonatha n Atkeson		Trustee/ Member	Facilities	Yes	2	7/1/2022	6/30/202 5	7
6	Warren Young		Treasure r	Executiv e, Finance	Yes	2	7/1/2021	6/30/202 4	7
7	Amy Arthur Samuels		Trustee/ Member	Academi c	Yes	2	7/1/2021	6/30/202	7
8	Kevin Miquelon		Trustee/ Member	Facilities	Yes	1	7/1/2022	6/30/202 5	8

9	Paul Cabana	Trustee/ Member	N/A	Yes	1	11/16/20 22	6/30/202 5	5 or less	
---	----------------	--------------------	-----	-----	---	----------------	---------------	-----------	--

1a. Are there more than 9 members of the Board of Trustees?

Yes

1b. Board Member Information

		Position on the Board	Committe e Affiliation s	Voting Member Per By- Laws (Y/N)	Number of Terms Served	Start Date of Current Term (MM/DD/ YYYY)	End Date of Current Term (MM/DD/ YYYY)	Board Meetings Attended During 2022- 2023
10	Josh Vidro	Trustee/ Member	Facilities	Yes	1	9/1/2021	6/30/202 5	5 or less
11	William Robalino	Trustee/ Member	Finance	Yes	2	7/1/2021	6/30/202 4	5 or less
12	Akeem Frett	Trustee/ Member	Finance	Yes	1	7/1/2020	6/30/202 5	7
13	Christop her J. Lynch	Vice Chair	Executiv e, Finance, Facilities	Yes	2	7/1/2022	6/30/202 3	8
14	Anup Menon	Trustee/ Member	Executiv e	Yes	1	9/1/2021	6/30/202 4	5 or less
15	Shawn Warren Crowley	Trustee/ Member	N/A	Yes	1	2/27/202 3	6/30/202 5	5 or less

\/	_	-
Y	Н	,

1d. 2022-2023 Board Member Information

	Trustee Name	Trustee Email Address	Position on the Board	Committe e Affiliation s	Voting Member Per By- Laws (Y/N)	Number of Terms Served	Start Date of Current Term (MM/DD/ YYYY)	End Date of Current Term (MM/DD/ YYYY)	Board Meetings Attended During 2022- 2023
16	Alison Richards on		Vice Chair	Executiv e, Academi c	Yes	2	7/1/2022	6/30/202	7
17									
18									
19									
20									
21									

2. INFORMATION ABOUT MEMBERS OF THE BOARD OF TRUSTEES

- 1. SUNY-AUTHORIZED charter schools provide response relative to VOTING Trustees only.
- 2. REGENTS, NYCDOE, and BUFFALO BOE-AUTHORIZED charter schools provide a response relative to all trustees.

a. Total Number of BOT Members on June 30, 2023	15
b.Total Number of Members Added During 2022-2023	2
c. Total Number of Members who Departed during 2022- 2023	1
d.Total Number of members, as set in Bylaws, Resolution or Minutes	16

3. 1	Number	of E	Board	meetings	held	during	2022-2023
------	--------	------	-------	----------	------	--------	-----------

9

4. Number of Board meetings scheduled for 2023-2024

6

Total number of Voting Members on June 30, 2023:

15

Total number of Voting Members added during the 2022-2023 school year:

2

1			
Total Ma	aximum Number of Voting members	in 2022-2023, as set by the	board in bylaws, resolution, or minutes:
19			

Thank you.

Entry 8 Board Meeting Minutes

Incomplete - Hidden from applicant

Instructions - Required of Regents, NYCDOE, and Buffalo BOE Authorized Schools ONLY

Total number of Voting Members who departed during the 2022-2023 school year:

Schools must upload a complete set of monthly board meeting minutes (July 2022-June 2023), which should <u>match</u> the number of meetings held during the 2022-2023 school year, as indicated in the above table. The minutes provided must be the final version approved by the school's Board of Trustees and may be uploaded individually or as one single combined file. Board meeting minutes must be submitted by **August 1, 2023**.

Entry 9 Enrollment & Retention

Completed - Aug 1 2023

Instructions for submitting Enrollment and Retention Efforts

Required of ALL Charter Schools

Describe the good faith efforts the charter school has made in 2022-2023 toward meeting targets to attract and retain the enrollment of Students with Disabilities (SWDs), English Language Learners (ELLs), and students who are economically disadvantaged. In addition, describe the school's plans for meeting or making progress toward meeting its enrollment and retention targets in 2023-2024.

*SUNY-authorized charter schools

The education corporation must include a plan for the charter to meet or exceed enrollment and retention targets established by the SUNY Trustees for students with disabilities, ELLs, and students who are eligible to participate in the FRPL program. See the <u>enrollment and retention target calculator</u> to find specific targets.

Entry 9 Enrollment and Retention of Special Populations

	Describe Recruitment Efforts in 2022-2023	Describe Recruitment Plans in 2023- 2024
Economically Disadvantaged	The schools partner with the Achievement First (AF) recruitment team to carry out a comprehensive recruitment strategy consisting of direct outreach, Refer A Friend campaigns, information sessions, school-based open houses, presentations at local education agencies and community based organizations, neighborhood canvassing at nearby high density housing and building locations, participating in the NYC Charter Center application, geo targeted mailings, and both online and outdoor advertising. These techniques have been successful in generating applications and in sharing the opportunity to apply with low-income families. AF implements an at-risk preference for low-income families, and as a result the vast majority of all entering families have qualified for free or reduced price lunch. As a result of extensive presentations to community organizations that serve low-income families, including Head Start and NYCHA daycare centers, the applicant pool of families that qualify for free and reduced price lunch has been large, and the preference has been effective at substantially matching the district percentages of low-income students for the incoming classes.	We plan to use the the same 2022-2023 plans in the 2023-2024 school year.
English Language Learners	The AF student recruitment team is bilingual and has made extensive efforts to reach out to families who speak languages other than 34 / 51	The AF student recruitment team is multi-lingual and has made extensive efforts to reach out to families who speak languages other

English. All outdoor signs are in both English and Spanish, as are all brochures and other marketing materials, including the AF website page for student enrollment. In 2021-22, for instance, direct, bilingual recruiting materials reached more than 30,000 families throughout Brooklyn. Additionally, Spanish speaking members of the recruitment team have presented in Spanish at Head Start daycares and community organizations (e.g., The Coalition for Hispanic Family Services and Bushwick United), and multiple members of the "street teams" that recruited directly in the community were Spanish speakers. While these techniques may change year to year, these are representative of recent recruitment methods. The lottery also uses a weighted preference for Multilingual Learners (MLLs), which the schools doubled for the 2016-17 school year in an effort to both admit and enroll more MLLs.

The last two recruitment seasons included community outreach, canvassing, and event tabling to engage with potential families as well as a wide variety of tactics including, but not limited to:

- Distributed thousands of brochures and other materials in bilingual format (English/Spanish).
- -Attended the Include NYC fair on February 11, 2023 which had hundreds of families, including families of MLLs and other at-risk students, in attendance. As with other events, a bilingual community outreach associate was present.
- Over the course of a given lottery cycle, AF drops off and mails

than English. All outdoor signs are in both English and Spanish, as are all brochures and other marketing materials, including the AF website page for student enrollment. In 2022-23, for instance, direct, bilingual recruiting materials reached more than 30,000 families throughout Brooklyn. Additionally, Spanish speaking members of the recruitment team have presented in Spanish at Head Start programs and community organizations (e.g., The Coalition for Hispanic Family Services and New Life Child Development Center), and multiple members of the "street teams" that recruited directly in the community were Spanish speakers. While these techniques may change year to year, these are representative of recent recruitment methods. The lottery also uses a weighted preference for Multilingual Learners (MLLs).

The last two recruitment seasons included community outreach, canvassing, and event tabling to engage with potential families as well as a wide variety of tactics including, but not limited to:

- Distributed thousands of brochures and other materials in bilingual format (English/Spanish).
- Attended the Include NYC fair on February 11, 2023 which had hundreds of families, including families of MLLs and other at-risk students, in attendance. As with other events, a bilingual community outreach associate was present.
- Over the course of a given lottery cycle, AF drops off and mails
 Spanish applications to numerous local daycare centers (e.g.,

Spanish applications to numerous local daycare centers (e.g., approximately 400 community organizations/daycare centers across many sections of Brooklyn). In December 2022 and February 2023, AF hosted several Spanishlanguage information sessions where the majority of families in attendance primarily spoke languages other than English.

- AF provides translators at orientation and community engagement events at AF schools.
- For our non-fluent Spanish speaking recruitment team members, we also utilized google-translate when we encountered Spanish-only speaking families. Non-Spanish speaking staff members are also paired with a colleague fluent in Spanish that they can call on to support communication with prospective families.
- The refer-a-friend program is shared with families in English and Spanish in the hope of generating word of mouth interest.
- Schools hang recruitment banners outside their facilities in English and Spanish.
- For families that were never selected off of waitlists in previous years and had indicated they were not English-speaking families, AF reaches out in subsequent years with native language speakers (i.e., Spanish-speaking) in order to inform the families about the ability to reapply to AF schools.

approximately 400 community organizations/daycare centers across many sections of Brooklyn). In December 2022 and February 2023, AF hosted several Spanishlanguage information sessions where the majority of families in attendance primarily spoke languages other than English.

- -AF provides translators at orientation and community engagement events at AF schools. For our non-fluent Spanish speaking recruitment team members, we also utilized google-translate when we encountered Spanish-only speaking families. Non-Spanish speaking staff members are also paired with a colleague fluent in Spanish that they can call on to support communication with prospective families.
- The refer-a-friend program is shared with families in English and Spanish in the hope of generating word of mouth interest.
- Schools hang recruitment banners outside their facilities in English and Spanish.
- For families that were never selected off of waitlists in previous years and had indicated they were not English-speaking families, AF reaches out in subsequent years with native language speakers (i.e., Spanish-speaking) in order to inform the families about the ability to reapply to AF schools.

Students with Disabilities

Efforts to recruit students with disabilities have focused primarily on making clear in promotional materials and presentations that AF is highly effective for students with disabilities, and that we offer services in accordance with Individualized Education Programs (IEPs). In addition, the recruitment team reaches out annually to day care centers that are identified by the NYC Department of Education as serving students with disabilities and participates in an Include NYC fair that focuses on providing resources to families with students with disabilities. The AF student recruitment team has partnered with the network special services team to ensure that marketing materials capture the range of services available. AF has reached out specifically to community members who previously agreed to partner with the community outreach team to conduct a family focus group on how AF schools could best meet their needs. During this focus group, the mother of a student with a disability said that her greatest struggle was finding a public school option that held the highest academic standards for her child despite his disability. The school strives to be this option, committed to getting every scholar who walks through our doors to and through college. We believe that sending this message to families with students who have special needs will be a powerful recruiting technique and will help us meet the enrollment target for this population. The lottery also uses a weighted

We plan to use the the same 2022-2023 plans in the 2023-2024 school year.

preference for students with disabilities.
--

	-	
	Describe Retention Efforts in 2022- 2023	Describe Retention Plans in 2023- 2024
Economically Disadvantaged	Retention of students at AF schools is a network-wide priority and one of the key performance indicators identified for schools as part of the network's strategic imperatives. As a network, AF has set an accountability measure of 5%. In addition, each individual school has set an improvement goal for attrition set at no less than 0.5% improvement year over year. While reliable mobility statistics for New York City are difficult to ascertain, we believe that a mobility rate of 5% is significantly below the average annual turnover of urban students. We believe that retention of students within at-risk populations depends primarily on the academic progress these students are making. As such, the most important retention efforts for at-risk populations will be great instruction and regular review of data that ensures that students in these populations are receiving the support and services they need in order to be successful. Data—including academic performance, attendance, and behavior data—are disaggregated and shared with the school leadership team, so that early warning signs can be identified, and appropriate	Retention of students at AF schools is a network-wide priority and one of the key performance indicators identified for schools as part of the network's strategic imperatives. As a network, AF has set a base accountability measure of 5%. Additionally, we have set the following goals: a school is considered proficient with 2%; is exemplary with <2% attrition; and strong growth means -1% attrition, year-over-year, or greater. While reliable mobility statistics for New York City are difficult to ascertain, we believe that a mobility rate of 5% is significantly below the average annual turnover of urban students. We believe that retention of students within at-risk populations depends primarily on the academic progress these students are making. As such, the most important retention efforts for at-risk populations will be great instruction and regular review of data that ensures that students in these populations are receiving the support and services they need in order to be successful. Data—including academic performance, attendance, and behavior data—are disaggregated and shared with the school leadership team, so that
	interventions identified. Our systems and data team	early warning signs can be identified, and appropriate interventions identified.
	conducted an analysis to identify which data is the best predictor of a family exiting. We learned that	Our systems and data team conducted an analysis to identify

attending to family satisfaction, as indicated on our family engagement survey, is the most important data point to inform intervention. AF schools analyze their family engagement data and create a plan to respond to family feedback. Additionally, the network Director of Family Engagement analyzes all of the data and synthesizes the biggest themes heard from families to prioritize and improve network practices.

which data is the best predictor of a family exiting. We learned that attending to family satisfaction, as indicated on our family engagement survey, is the most important data point to inform intervention. AF schools analyze their family engagement data and create a plan to respond to family feedback. Additionally, the network Director of Family Engagement analyzes all of the data and synthesizes the biggest themes heard from families to prioritize and improve network practices.

English Language Learners

Retention of students at AF schools is a network-wide priority and one of the key performance indicators identified for schools as part of the network's strategic imperatives. As a network, AF has set an accountability measure of 5%. In addition, each individual school has set an improvement goal for attrition set at no less than 0.5% improvement year over year. While reliable mobility statistics for New York City are difficult to ascertain, we believe that a mobility rate of 5% is significantly below the average annual turnover of urban students. We believe that retention of students within at-risk populations depends primarily on the academic progress these students are making. As such, the most important retention efforts for at-risk populations will be great instruction, and regular review of data that ensures that students in these populations are receiving the support and services they need in order to be successful. Data including academic performance, attendance, and behavior data—are

Retention of students at AF schools is a network-wide priority and one of the key performance indicators identified for schools as part of the network's strategic imperatives. As a network, AF has set a base accountability measure of 5%. Additionally, we have set the following goals: a school is considered proficient with 2%; is exemplary with <2% attrition; and strong growth means -1% attrition, year-over-year, or greater. While reliable mobility statistics for New York City are difficult to ascertain, we believe that a mobility rate of 5% is significantly below the average annual turnover of urban students. We believe that retention of students within at-risk populations depends primarily on the academic progress these students are making. As such, the most important retention efforts for at-risk populations will be great instruction, and regular review of data that ensures that students in these populations are receiving the support and services they need in order to be successful. Datadisaggregated and shared with the school leadership team, so that early warning signs can be identified, and appropriate interventions identified.

In an effort to reinforce the bilingual recruitment strategies of students who are identified as English learners, AF Team Special Services is focusing on accurate identification and assessment procedures that comply with federal and state guidelines. The classification of English learners and subsequent data on language proficiency is an important first step toward effective programming and qualified staffing for appropriate language services. Serving as a three-pronged retention measure, accurate identification, effective programming, and qualified staffing, provide students and families with evidence of prioritizing our understanding of and services for multilingual students and families. In addition, families of students identified as English learners are invited to family meetings twice a year with the Director of Multilingual Learner Education and the Director of Family Engagement. During these meetings, families are made aware of the programming available at AF and of their rights, which include students' access to meaningful participation in all content classrooms and extracurriculars regardless of language proficiency levels, families' access to translators and translated materials, and data results on their children's language proficiency progress. Finally, the AF network is moving toward a more inclusive, assets-based mindset that including academic performance, attendance, and behavior data—are disaggregated and shared with the school leadership team, so that early warning signs can be identified, and appropriate interventions identified.

In an effort to reinforce the bilingual recruitment strategies of students who are identified as English learners, AF Team Special Services is focusing on accurate identification and assessment procedures that comply with federal and state guidelines. The classification of English learners and subsequent data on language proficiency is an important first step toward effective programming and qualified staffing for appropriate language services. Serving as a three-pronged retention measure, accurate identification, effective programming, and qualified staffing, provide students and families with evidence of prioritizing our understanding of and services for multilingual students and families. In addition, families of students identified as English learners are invited to family meetings with the Director of Multilingual Learner Education and the Director of Family Engagement. During these meetings, families are made aware of the programming available at AF and of their rights, which include students' access to meaningful participation in all content classrooms and extracurriculars regardless of language proficiency levels, families' access to translators and translated materials, and data results on their children's language proficiency progress. Finally, the AF network is

embraces multilingualism and multiculturalism as the goal rather than focus on academic identity as English-only. This vision is being carried out in professional development for all AF teachers and serves to support not only retention of students at AF, but also students' and families' retention of their own languages and cultures.

moving toward a more inclusive, assets-based mindset that embraces multilingualism and multiculturalism as the goal rather than focus on academic identity as English-only. This vision is being carried out in professional development for all AF teachers and serves to support not only retention of students at AF, but also students' and families' retention of their own languages and cultures.

Students with Disabilities

Retention of students at AF schools is a network-wide priority and one of the key performance indicators identified for schools as part of the network's strategic imperatives. As a network, AF has set an accountability measure of 5%. In addition, each individual school has set an improvement goal for attrition set at no less than 0.5% improvement year over year. While reliable mobility statistics for New York City are difficult to ascertain, we believe that a mobility rate of 5% is significantly below the average annual turnover of urban students. We believe that retention of students within at-risk populations depends primarily on the academic progress these students are making. As such, the most important retention efforts for at-risk populations will be great instruction, and regular review of data that ensures that students in these populations are receiving the support and services they need in order to be successful. Data including academic performance, attendance, and behavior data—are disaggregated and shared with the school leadership team, so that early warning signs can be

Retention of students at AF schools is a network-wide priority and one of the key performance indicators identified for schools as part of the network's strategic imperatives. As a network, AF has set a base accountability measure of 5%. Additionally, we have set the following goals: a school is considered proficient with 2%; is exemplary with <2% attrition; and strong growth means -1% attrition. year-over-year, or greater. While reliable mobility statistics for New York City are difficult to ascertain, we believe that a mobility rate of 5% is significantly below the average annual turnover of urban students. We believe that retention of students within at-risk populations depends primarily on the academic progress these students are making. As such, the most important retention efforts for at-risk populations will be great instruction, and regular review of data that ensures that students in these populations are receiving the support and services they need in order to be successful. Data including academic performance, attendance, and behavior data—are disaggregated and shared with the

identified, and appropriate interventions identified.

We believe that strong Tier 2 and Tier 3 interventions, complemented by strong family relationships, are the most effective approaches to prevent the attrition of students with disabilities. In addition to the attrition risk factors described above, we believe there are at least two additional factors for families of students with disabilities. First, families of students with disabilities are more likely to leave if they believe that we hold lower expectations for their children than for their regular education peers. Second, these families are at risk for leaving if they do not understand the services being provided for their children, or if they perceive that more extensive services might be available at another school. As described above, our communication with families about the high expectations we hold for every child, and the differentiated supports and services we provide to make sure each child meets these expectations, will begin with our student recruitment process. These messages will be reinforced in family chats (which are requested of all incoming families), family conferences, and all other communication with families of students with disabilities. Additionally, the network support data team and the managing director of special services will provide disaggregated academic and behavioral data for students with disabilities directly to the principals on a monthly basis, to flag any student for whom additional

school leadership team, so that early warning signs can be identified, and appropriate interventions identified.

We believe that strong Tier 2 and Tier 3 interventions, complemented by strong family relationships, are the most effective approaches to prevent the attrition of students with disabilities. In addition to the attrition risk factors described above, we believe there are at least two additional factors for families of students with disabilities. First, families of students with disabilities are more likely to leave if they believe that we hold lower expectations for their children than for their regular education peers. Second, these families are at risk for leaving if they do not understand the services being provided for their children, or if they perceive that more extensive services might be available at another school. As described above, our communication with families about the high expectations we hold for every child, and the differentiated supports and services we provide to make sure each child meets these expectations, will begin with our student recruitment process. These messages will be reinforced in family chats (which are requested of all incoming families), family conferences, and all other communication with families of students with disabilities. Our experience has been that when students with disabilities make strong academic progress, their families' bond with the school strengthens and they are more likely to stay with us.

support is needed. Our experience has been that when students with disabilities make strong academic progress, their families' bond with the school strengthens and they are more likely to stay with us.

Entry 10 – Teacher and Administrator Attrition

Completed - Aug 1 2023

Form for "Entry 10 – Teacher and Administrator Attrition" Revised to Employee Fingerprint Requirements Attestation

A. TEACH System - Employee Clearance

Required of ALL Charter Schools

Charter schools must ensure that all prospective employees[1] receive clearance through the NYSED Office of School Personnel Review and Accountability (OSPRA) prior to employment. This includes paraprofessionals and other school personnel who are provided or assigned by the district of location, or related/contracted service providers. After an employee has been cleared, schools are required to maintain proof of such clearance in the file of each employee. For the safety of all students, charter schools must take immediate steps to terminate the employment of individuals who have been denied clearance. Once the employees have been terminated, the school must terminate the request for clearance in the TEACH system.

In the Annual Report, charter schools are asked to confirm that all employees have been cleared through the NYSED TEACH system; and, if denied clearance, confirm that the individual or employee has been removed from the TEACH system, and is <u>not</u> employed by the school.

1. Emergency Conditional Clearances

Charter schools are **strongly discouraged** from using the emergency conditional clearance provisions for prospective employees. This is because the school must request clearance through NYSED TEACH, and the school's emergency conditional clearance of the employee terminates <u>automatically</u> once the school receives notification from NYSED regarding the clearance request. Status notification is provided for all prospective employees through the NYSED TEACH portal within 48 hours after the clearance request is submitted. Therefore, at most, a school's emergency conditional clearance will be valid for only 48 hours after approval by the board.

Schools are not permitted to renew or in any way re-establish a prospective employee's emergency conditional clearance after status notification is sent by NYSED through the TEACH portal.

Schools are asked to attest that they have reviewed and understand these requirements. More information can be found in the memo at NYSED CSO Employee Clearance and Fingerprint Memo 10-2019.

[1] Employees who must be cleared include, but are not limited to, teachers, administrative staff, janitors, security personnel and cafeteria workers, and other staff who are present when children are in the school building. This includes paraprofessionals and other school personnel that are provided or assigned by the district of location, as well as related/contracted service providers. See NYSED memorandum dated October 1, 2019 at http://www.nysed.gov/common/nysed/files/programs/charter-schools/employeefingerprintoct19.pdf or visit the NYSED website at: http://www.highered.nysed.gov/tsei/ospra/fingerprintingcharts.html for more information regarding who must be fingerprinted. Also see, 8 NYCRR §87.2.

B. Emergency Conditional Clearances

Emergency Conditional Clearances

Charter schools are strongly discouraged from using the emergency conditional clearance provisions for prospective

employees. This is because the school must request clearance through NYSED TEACH, and the school's emergency

conditional clearance of the employee terminates <u>automatically</u> once the school receives notification from NYSED

regarding the clearance request. Status notification is provided for all prospective employees through the NYSED

TEACH portal within 48 hours after the clearance request is submitted. Therefore, at most, a school's emergency

conditional clearance will be valid for only 48 hours after approval by the board.

Schools are not permitted to renew or in any way re-establish a prospective employee's emergency conditional

clearance after status notification is sent by NYSED through the TEACH portal.

Schools are asked to attest that they have reviewed and understand these requirements. More information can be

found in the memo at NYSED CSO Employee Clearance and Fingerprint Memo 10-2019.

Attestation

Responses Selected:

I hereby attest that the school has reviewed, understands, and will comply with these requirements.

Entry 11 Percent of Uncertified Teachers

Incomplete - Hidden from applicant

Instructions

Required of Regents, NYCDOE, and Buffalo BOE Authorized Charter Schools ONLY

The table below reflects the information collected through the online portal for compliance with New York State Education Law 2854(3)(a-1) for teaching staff qualifications. Uncertified teachers are those not certified pursuant to the State Certification Requirements established by the NYSED Commissioner of Education.

Enter the relevant full-time equivalent (FTE) count of teachers in each column. For example, a school with 20 full-time teachers and 5 half-time teachers would have an FTE count of 22.5.

Entry 11 Uncertified Teachers

School Name:

Instructions for Reporting Percent of Uncertified Teachers

Required of Regents, NYCDOE, and Buffalo BOE Authorized Charter Schools ONLY

The table below reflects the information collected through the online portal for compliance with New York State Education Law 2854(3)(a-1) for teaching staff qualifications. Uncertified teachers are those not certified pursuant to the State Certification Requirements established by the NYSED Commissioner of Education.

Enter the relevant full-time equivalent (FTE) count of teachers in each column. For example, a school with 20 full-time teachers and 5 half-time teachers would have an FTE count of 22.5.

If more than one line applies to a teacher, please include in only one FTE uncertified category. Please do not include paraprofessionals, such as teacher aides.

CATEGORY A. 30% OR 5 UNCERTIFIED TEACHERS WHICHEVER IS LESS

	FTE Count
i. FTE count of uncertified teacher with at least three years of elementary, middle or secondary classroom teaching experience (as of June 30, 2023)	
ii. FTE count of uncertified teachers who are tenured or tenure track college faculty (as of June 30, 2023)	
iii. FTE count of uncertified teachers with two years of Teach for America experience (as of June 30, 2023)	
iv. FTE count of uncertified teachers with exceptional business, professional, artistic, athletic, or military experience (as June 30, 2023)	
Total Category A: 5 or 30% whichever is less	0

CATEGORY B. PLUS FIVE UNCERTIFIED TEACHERS IN MATHEMATICS, SCIENCE, COMPUTER SCIENCE, TECHNOLOGY OR CAREER AND TECHNICAL EDUCATION.

	FTE Count
i. Mathematics	
ii. Science	
iii. Computer Science	
iv. Technology	
v. Career and Technical Education	
Total Category B: not to exceed 5	0

CATEGORY C: PLUS 5 ADDITIONAL UNCERTIFIED TEACHERS

	FTE Count
i. FTE count of uncertified teacher with at least three years of elementary, middle or secondary classroom teaching experience (as of June 30, 2023)	
ii. FTE count of uncertified teachers who are tenured or tenure track college faculty (as of June 30, 2023)	
iii. FTE count of uncertified teachers with two years of Teach for America experience (as of June 30, 2023)	
iv. FTE count of uncertified teachers with exceptional business, professional, artistic, athletic, or military experience (as June 30, 2023)	
Total Category C: not to exceed 5	0

TOTAL FTE COUNT OF **UNCERTIFIED** TEACHERS (Sum of Categories A, B AND C)

(Include teachers who do not fit in one of these categories or if did fit would exceed the numerical limits for that category)
FTE Count
Total
CATEGORY D: TOTAL FTE COUNT OF <u>UNCATEGORIZED</u> , <u>UNCERTIFIED</u> TEACHERS
(Include teachers who do not fit in one of these categories or if did fit would exceed the numerical limits for that category)
FTE Count
Total Category D
CATEGORY E: TOTAL FTE COUNT OF <u>CERTIFIED</u> TEACHERS
FTE Count

Total Category E

CATEGORY F: TOTAL FTE COUNT OF ALL TEACHERS

Please do not include paraprofessionals, such as teacher aides.

	FTE Count
Total Category F	



Thank you.

Entry 12 Organization Chart

Incomplete - Hidden from applicant

Instructions

Required of Regents, NYCDOE, and Buffalo BOE Authorized Charter Schools ONLY

Upload the 2022-2023 **Organization Chart.** The organization chart should be a graphic representation (A list will not be accepted.) and should include position titles and reporting (hierarchical) relationships. Employee names should **not** appear on the chart.

Entry 13 School Calendar

Completed - Aug 1 2023

Instructions for submitting School Calendar

Required of ALL Charter Schools

If the charter school has a tentative calendar based on available information and guidance at the time, please submit with the August 1, 2023 submission. Charter schools must upload a final school calendar into the portal and may do so at any time but no later than **September 15, 2023**.

School calendars must meet the <u>minimum instructional requirements</u> as required of other public schools "... unless the school's charter requires more instructional time than is required under the regulations."

Board of Regents-authorized charter schools also are required to submit school calendars that clearly <u>indicate the</u> start and end date of the instructional year **AND** the number of instructional hours and/or instructional days for each month (also used to align to schools with extended days/years referenced in their mission statements/key design elements), See an example of a calendar showing the requested information. Schools **must** use a calendar format and ensure there is a monthly tally of instructional days.

PLEASE NOTE: This is a required task, and it is marked optional for administrative purposes only.

23-24 Calendar Draft - NY ES MS 2023-2024

Filename: 23-24_Calendar_Draft_-_NY_ES_MS_20_8F44pb9.pdf Size: 920.7 kB

Entry 14 Staff Roster

Incomplete - Hidden from applicant

INSTRUCTIONS

Required of Regents and NYCDOE-authorized Charter Schools ONLY

Please click on the MS Excel <u>Faculty/Staff Roster Template</u> and provide the following information for **ANY and ALL** instructional and non-instructional employees (all faculty and staff employed by the school during the 2022-2023 school year).

Use of the 2022-2023 Annual Report Faculty/Staff Roster Template is required. Each of the data elements, with the exception of the Notes, are required, and use of the drop-down options, when provided, is also required. Reminders: Please use the Notes section provided to add any additional information as deemed necessary. Failure to adhere to the guidelines and validations in the Faculty/Staff Roster Template will result in a resubmission of a fully corrected roster.

Here is the complete list of data elements in the roster template and an explanation of what information is required to correctly complete this task.

Roster Data Elements

Authorizer

NOTE: MUST BE DONE FIRST

School Name and Institution ID

Faculty/Staff First Name

Faculty/Staff Last Name

TEACH ID

Role in School

Explanations

Select your school's authorizer from the **drop-down list first**, before completing the roster.

inst, before completing the foster.

Select your school's name from the **drop-down list**.

Enter the first name of the Faculty/Staff person.

Enter the last name of the Faculty/Staff person.

Enter the **7 digit TEACH ID** for the Faculty/Staff person.

Select the best choice of role of the Faculty/Staff person from the **drop-down list**.

CPR/AED Certification Status

Hire Date

Start Date

Total Years' Experience in this Role

Total Years at this School

Out-of-Certification Justification

Subject Taught

Notes

Select the appropriate choice from the drop-down list.

Enter the date that the Faculty/Staff person was hired.

Enter the date that the Faculty/Staff person actually began employment in this school.

Enter Total Years of Experience that the Faculty/Staff person has in their current role.

Enter the Total Years that the Faculty/Staff person has been employed in this school.

Select the appropriate choice from the **drop-down list**. **Select** the appropriate choice from the **drop-down list**. Optional

Optional Additional Documents to Upload (BOR)

Incomplete

Achievement First Brooklyn K-8 Charters

2022-23 ACCOUNTABILITY PLAN PROGRESS REPORT

Submitted to the SUNY Charter Schools Institute on:

November 15, 2023 By John Sharkey

Charter	School Address	School Phone Number				
Apollo	350 Linwood St Brooklyn, NY 11208	347-471-2620				
Bushwick	125 Covert St Brooklyn, NY 11207	347-471-2550				
Endeavor	510 Waverly Avenue Brooklyn, NY 11238	718-622-5994				
Linden	800 Van Siclen Ave Brooklyn, NY 11207	347-471-2700				
North Brooklyn Prep	200 Woodbine Street Brooklyn, NY 11221	347-471-2690				
Voyager	601 Parkside Avenue Brooklyn, NY 11226	347-471-2640				



John Sharkey and Meaghan Ross prepared this 2022-23 Accountability Progress Report on behalf of the charter school's board of trustees:

	Board Position						
Trustee's Name	Office (e.g., chair, treasurer, secretary)	Committees (e.g., finance, executive)					
Romy Coquillette	Chair	Executive, Academic, Facilities					
Desiree Dalton	Parent Representative	Academic					
Tamika Bradley	Parent Representative	Academic					
Jonathan Atkeson	Trustee/Member	Facilities					
Warren Young	Treasurer	Executive, Finance					
Amy Arthur Samuels	Trustee/Member	Academic					
Kevin Miquelon	Trustee/Member	Facilities					
Paul Cabana	Trustee/Member	N/A					
Josh Vidro	Trustee/Member	Facilities					
William Robalino	Trustee/Member	Finance					
Akeem Frett	Trustee/Member	Finance					
Christopher J. Lynch	Vice Chair	Executive, Finance, Facilities					
Anup Menon	Trustee/Member	Executive					
Shawn Warren Crowley	Trustee/Member	N/A					
Alison Richardson	Vice Chair	Executive, Academic					

School Leaders

Charter	Principal
Apollo	Jessica McDonald has served as the elementary school principal since 2023. Jesse Uggla has served as the middle school principal since 2019.
Bushwick	Courtney Saretzky has served as the elementary school principal since 2017. Samantha Jones has served as the middle school principal since 2022.
Endeavor	Colleen Young has served as the elementary school principal since 2020. Jaden Joseph has served as the middle school principal since 2022.
Linden	Mariama Diallo has served as the elementary school principal since 2022. Stephanie Blieka has served as the middle school principal since 2022.
North Brooklyn Prep	Alicia Harper has served as the elementary school principal since 2021. Katherine Delacruz has served as the middle school principal since 2022.
Voyager	Chris Ford has served as the middle school principal since 2023.

SCHOOL OVERVIEW

The mission of Achievement First schools is to deliver on the promise of equal educational opportunity for all of America's children. We know that every child—regardless of race, zip code or economic status—deserves access to great schools. We prepare our students to deepen their knowledge of self and community, to excel at college, career and life, and to lead lives of purpose and leadership.

Endeavor and Bushwick opened in 2006. Apollo followed in 2010. North Brooklyn Prep and Linden both opened in 2014, and Voyager opened in 2016.

Core elements of the Achievement First model that support our ambitious goal of closing the achievement gap by preparing our students for success include:

- Unwavering focus on breakthrough student achievement and student experience Great Teaching Fueling an Exceptional Student Experience
- Aggressive recruitment and retention of talent and diversity
- Consistent, proven, standards-based curriculum and strong intellectual preparation for lesson delivery
- Disciplined, high-expectations achievement-oriented school culture
- Interim assessments and strategic use of data to drive instruction
- Principals with the power to lead as well as high-quality, focused training for leaders
- Parents as partners

Historically, AF Brooklyn Charter Schools implemented a strong curriculum developed by AF's Teaching and Learning Team. The data you see in this report is still based on implementation of that internal curriculum.

Starting in 23-24, AF Brooklyn Charter Schools transitioned to implementing a mix of external and internal curriculum to ensure that we continued to provide our children with the best possible curriculum available. In 23-24, we are implementing Wit & Wisdom in K-8 ELA, Achievement First Math in K-4 Math, Illustrative Mathematics in 5-8 Math, and OpenSciEd in Grades 6-8, all of which have been greenlit by EdReports after a rigorous review.

A note on Greenfield and Classic references: In the past, you have seen references to "Greenfield" or GF schools as compared to "Classic". Greenfield refers to a separately developed curriculum and instructional model, the components of which are organically incorporated as they are proven effective. As of 2023-24, we are no longer designating schools as "Greenfield" or "Classic," so this will be the last report that includes any reference to these different models.

ENROLLMENT SUMMARY

School	Enrollment by	y Grade Leve	l and Scho	ol Year
Julioui		y Grade Leve	i ana scno	OI ICAI

School Enrollment by Grade Level and School Tear															
	School Year	К	1	2	3	4	5	6	7	8	9	10	11	12	Total
	2020-21	88	91	100	104	95	104	102	87	95					866
Apollo	2021-22	83	80	84	85	94	94	94	96	87					797
	2022-23	58	91	87	84	91	92	93	91	92					779
	2020-21	87	96	98	112	111	110	108	110	98					930
Bushwick	2021-22	82	95	99	104	110	102	105	104	107					908
	2022-23	81	95	98	103	102	102	97	105	104					887
	2020-21	66	109	96	93	96	98	97	101	99					855
Endeavor	2021-22	52	69	98	88	87	95	96	96	90					771
	2022-23	45	63	78	92	87	96	90	91	93					735
	2020-21	69	91	100	104	99	91	93	77	91					724
Linden	2021-22	51	72	90	97	103	100	87	95	72					767
	2022-23	64	62	80	97	94	75	86	70	81					709
North	2020-21	91	96	100	97	97	99	95	97						772
Brooklyn	2021-22	95	86	94	93	93	97	97	95	97					847
Prep	2022-23	90	94	88	88	96	96	94	94	95					835
	2020-21						25	63	66	57					211
Voyager	2021-22							55	64	66					185
	2022-23							41	54	60					155

GOAL 1: ENGLISH LANGUAGE ARTS

All students at Achievement First Charter Schools will be proficient readers and writers of the English language.

BACKGROUND

We are deeply rooted in our commitment to ensuring that scholars find true joy in reading and writing, and that they leave our program with a deep appreciation for great books, new information, and diverse perspectives. Reading is both a means to college and career readiness as well as a worthy endeavor. Writing is a means not only to express oneself clearly and concisely, but an opportunity to ignite a passion for self-discovery and creative expression.

The opportunity gap is both fueled and reinforced by a knowledge and vocabulary gap. We believe that building deep knowledge across a range of essential topics will ensure that students are stronger readers and can access complex, content-rich text. Our texts and writing assignments are selected intentionally to reinforce both *world* and *word* knowledge and to align with our history, science, music and art programs when appropriate.

We do not build knowledge for the sake of building knowledge. Our program aims to ensure that all students are curious citizens, intent on expanding their own knowledge of the world through asking questions, reading, writing and discussion. We aim to spark students' inquisitiveness and develop a sense of joy for building their knowledge about the world and their own communities, identities, and history. Students will seek new understandings and question their previous assumptions on a variety of topics, including those central to the human experience and current world landscape.

Our students must be voracious and critical readers of varied, complex literature and information text. All students will closely read rich text from diverse genres and perspectives to develop both their analytical skill and critical thinking. Texts are selected for their complexity and for their worthiness, ensuring students engage with revolutionary ideas, well-crafted arguments, and great literature. Our program is designed to help students make coherent, thoughtful arguments using sound and sufficient evidence, so that all students can speak and write in a manner that is insightful, persuasive, and critical.

ELEMENTARY AND MIDDLE ELA

ELA Measure 1 - Absolute

Each year, 75 percent of all tested students enrolled in at least their second year will perform at or above proficiency on the New York State English language arts examination for grades 3-8.

The tables below summarize the participation information for this year's test administration as well as the performance of all students and students enrolled for at least two years.

2022 23 State English Language Arts Exam

					Not	Tested			
		Total				Admin	Medically	Other	Total
	Grade	Tested	Absent	Refusal	ELL/IEP	error	excused	reason	Enrolled
	3	82		3					85
	4	82		2					84
	5	89		1					90
Apollo	6	85							85
	7	86	2						88
	8	85	1						86
	All	509	3	6					518
	3	94							94
	4	97							97
	5	106							106
Bushwick	6	95							95
	7	107							107
	8	103							103
	All	602							602
	3	80							80
	4	85							85
	5	84		7					91
Endeavor	6	88		2					90
	7	58	1	1					59
	8	84	1	8					93
	All	479	2	19					500
	3	91							
	4	83							
	5	73							
Linden	6	82							
	7	65							
	8	73							
	All	467							
	3	85		4					89
	4	91		5					96
North	5	95	1						96
Brooklyn	6	86	1	1			1		88
Prep	7	88	2						90
	8	88	1	1					90
	All	533	5	11			1		550

	3					
	4					
	5					
Voyager	6	43	2			45
	7	53	2			55
	8	60				60
	All	154	4			158

Performance on 2022 23 State English Language Arts Exam By All Students and Students Enrolled in At Least Their Second Year¹

			All Students		Enrolled in	at least their S	econd Year
	Grade	Number	Number	Percent	Number	Number	Percent
		Tested	Proficient	Proficient	Tested	Proficient	Proficient
	3	82	40	48.8%	69	36	52.2%
	4	82	41	50.0%	72	34	47.2%
	5	89	25	28.1%	76	21	27.6%
Apollo	6	85	36	42.4%	83	37	44.6%
	7	86	49	57.0%	77	45	58.4%
	8	85	55	64.7%	85	54	63.5%
	All	509	246	48.3%	432	227	49.1%
	3	94	37	39.4%	81	32	39.5%
	4	96	57	59.4%	88	56	63.6%
	5	106	60	56.6%	98	53	54.1%
Bushwick	6	95	44	46.3%	88	41	46.6%
	7	107	58	54.2%	97	52	53.6%
	8	103	77	74.8%	95	74	77.9%
	All	601	333	55.4%	547	308	56.3%
	3	80	44	55.0%	76	40	52.6%
	4	85	48	56.5%	73	45	61.6%
	5	84	32	38.1%	71	27	38.0%
Endeavor	6	88	32	36.4%	82	32	39.0%
	7	58	35	60.3%	50	29	58.0%
	8	84	70	83.3%	78	64	82.1%
	All	479	261	54.5%	430	237	55.1%
	3	91	29	31.9%	76	25	32.9%
	4	83	41	49.4%	74	35	47.3%
Linden	5	73	24	32.9%	81	28	34.6%
Linacii	6	82	33	40.2%	75	32	42.7%
	7	65	34	52.3%	59	34	57.6%

¹ Students are considered "enrolled in at least their second year" if they were enrolled on BEDS day of the school year prior to the most recent exam administration.

	8	73	48	65.8%	72	46	63.9%
	All	467	209	44.8%	437	200	45.8%
	3	85	26	30.6%	79	22	27.8%
	4	91	40	44.0%	82	38	46.3%
North	5	95	41	43.2%	84	33	39.3%
Brooklyn	6	86	31	36.0%	79	28	35.4%
Prep	7	88	55	62.5%	81	50	61.7%
	8	88	67	76.10%	82	62	75.6%
	All	533	260	48.8%	487	233	47.8%
	3						
	4						
	5						
Voyager	6	42	20	47.6%			
	7	52	30	57.7%	50	28	56.0%
	8	60	41	68.3%	58	40	69.0%
	All	154	91	59.1%	108	68	63.0%

ELA Measure 2 - Absolute

Each year, the school's aggregate Performance Index ("PI") on the State English language arts exam will meet that year's state Measure of Interim Progress ("MIP") set forth in the state's ESSA accountability system.

Schools are not required to report attainment of this measure for 2022-23. Subsequent to the completion of this document, the Institute may calculate and report out results to schools pending further information from the NYSED.

ELA Measure 3 - Comparative

Each year, the percent of all tested students who are enrolled in at least their second year and performing at proficiency on the state English language arts exam will be greater than that of all students in the same tested grades in the school district of comparison.

A school compares tested students enrolled in at least their second year to all tested students in the public school district of comparison. Comparisons are between the results for each grade in which the school had tested students in at least their second year at the school and the total result for all students at the corresponding grades in the school district.²

2022 23 State English Language Arts Exam					
Charter School and District Performance by Grade Level					
Grade Percent of Students at or Above Proficiency					

² Schools can access these data when the NYSED releases its database containing grade level ELA and mathematics results for all schools and districts statewide. The NYSED announces the releases of these data <u>here</u>.

			ol Students In 2 nd Year	All District	Students
		Percent Proficient	Number Tested	Percent Proficient	Number Tested
	3	52.2%	69	36.1%	1150
	4	47.2%	72	46.0%	1182
	5	27.6%	76	38.1%	1300
Apollo	6	44.6%	83	30.2%	1254
(District 19)	7	58.4%	77	35.4%	1404
	8	63.5%	85	45.5%	1392
	All	49.1%	432	38.6%	7682
	3	39.5%	81	28.1%	566
	4	63.6%	88	34.9%	541
	5	54.1%	98	31.1%	601
Bushwick	6	46.6%	88	35.6%	710
(District 32)	7	53.6%	97	38.6%	797
	8	77.9%	95	52.7%	787
	All	56.3%	547	37.8%	4002
	3	52.6%	76	60.50%	745
	4	61.6%	73	60.80%	803
	5	38.0%	71	55.50%	797
Endeavor	6	39.0%	82	46.90%	518
(District 13)	7	58.0%	50	53.50%	510
	8	82.1%	78	56.60%	486
	All	55.1%	430	56.30%	3859
	3	32.9%	76	36.1%	1150
	4	47.3%	74	46.0%	1182
	5	34.6%	81	38.1%	1300
Linden	6	42.7%	75	30.2%	1254
(District 19)	7	57.6%	59	35.4%	1404
	8	63.9%	72		
				45.5%	1392
	All	45.8%	437	38.6%	7682
	3	27.8% 46.3%	79	28.1%	566
North D. L.	4		82	34.9%	541
North Brooklyn	5	39.3%	84	31.1%	601
Prep	6	35.4%	79	35.6%	710
(District 32)	7	61.7%	81	38.6%	797
	8	75.6%	82	52.7%	787
	All	47.8%	487	37.8%	4002
	3				
Voyager	4				
(District 17)	5				
	6				

7	56.0%	50	45.1%	1073
8	69.0%	58	54.1%	1080
All	63.0%	108	49.6%	2153

ELA Measure 4 - Comparative

Each year, the school will exceed its predicted level of performance on the state English language arts exam by an effect size of 0.3 or above (performing higher than expected to a meaningful degree) according to a regression analysis controlling for economically disadvantaged students among all public schools in New York State.

The Institute conducts a Comparative Performance Analysis, which compares the school's performance to that of demographically similar public schools statewide. The Institute uses a regression analysis to control for the percentage of economically disadvantaged students among all public schools in New York State. The difference between the school's actual and predicted performance, relative to other schools with similar economically disadvantaged statistics, produces an Effect Size. An Effect Size of 0.3, or performing higher than expected to a meaningful degree, is the target for this measure. Given the timing of the state's release of economically disadvantaged data and the demands of the data analysis, the 2022-23 analysis is not yet available. This report contains 2021-22 results.³

2021 22 English Language Arts Comparative Performance by Grade Level

	Grade	Percent		Students at s 3&4 ⁴		
	Grade	Economically Disadvantaged	Actual	Predicted	Effect Size	
	3	85.0%	45.2	34.6	0.54	
	4	82.4%	25.8	30.6	-0.27	
	5	88.0%	38.9	25.0	0.90	
Apollo	6	86.5%	62.8	46.1	0.99	
	7	82.9%	52.2	38.9	0.72	
	8	81.5%	62.7	42.4	1.08	
	All	84.4%	47.6	36.0	0.66	
	3	82.2%	62.5	35.8	1.36	
	4	86.4%	46.7	28.9	1.00	
	5	86.1%	52.1	25.8	1.58	
Bushwick	6	85.5%	68.0	46.5	1.28	
	7	86.8%	76.0	37.6	2.31	
	8	79.5%	69.4	43.0	1.40	
	All	84.4%	62.3	36.3	1.48	
Endeavor	3	73.3%	57.6	39.4	0.95	

³ These data can be found in the school's Accountability Summary provided by the Institute in spring 2023.

⁴ Typically, the Institute uses schools' mean scale scores (when available) to calculate the comparative performance analysis. Due to the late availability of the 2021-22 mean scale scores, the Institute formally reported out the analysis using proficiency rates. The Institute will retroactively send schools the 2021-22 comparative performance analysis using mean scale scores in fall 2023.

	Grade	Percent Economically		Students at	
		Disadvantaged	Actual	Predicted	Effect Size
	4	74.4%	42.2	34.0	0.47
	5	83.2%	36.3	27.0	0.56
	6	81.3%	73.1	48.1	1.48
	7	80.4%	64.0	39.7	1.31
	8	74.7%	71.8	44.4	1.46
	All	78.0%	57.4	38.7	1.04
	3	86.5%	53.9	34.0	1.02
	4	80.0%	26.8	31.6	-0.27
	5	88.0%	22.3	25.0	-0.17
Linden	6	85.1%	59.0	46.7	0.73
	7	77.9%	40.0	40.6	-0.03
	8	75.0%	61.5	44.4	0.92
	All	82.5%	42.8	36.4	0.34
	3	75.8%	31.8	38.4	-0.34
	4	76.3%	25.8	33.2	-0.42
North	5	80.4%	27.7	28.1	-0.03
Brooklyn	6	75.5%	64.4	50.3	0.85
Prep	7	77.9%	62.6	40.6	1.19
	8	78.6%	74.7	43.3	1.68
	All	77.4%	47.9	38.9	0.49
	3				
	4				
	5				
Voyager	6	80.4%	64.2	48.4	0.93
	7	80.0%	53.0	39.9	0.71
	8	75.8%	68.3	44.1	1.29
	All	78.6%	61.5	43.8	0.97

ELA Measure 5 - Growth

Each year, under the state's Growth Model, the school's mean unadjusted growth percentile in English language arts for all tested students in grades 4-8 will be above the target of 50.

Given the timing of the state's release of Growth Model data, the 2022-23 analysis is not yet available. As such, schools are not required to report on this measure for 2022-23. The Institute will calculate and report out results to schools pending availability of the data.

ELA INTERNAL EXAM RESULTS

During 2022-23, in addition to the New York State 3rd – 8th grade exams, the school primarily used the following assessment to measure student growth and achievement in ELA: STAR Reading in grades 5-8. The following tables evaluate the median student growth percentile for all students. The STAR Reading Assessment is a comprehensive and nationally administered assessment focused on a variety of literacy skills. It is given three times a year in 5-8th grades to assess growth in reading and help identify students for further interventions and support.

Our target goal of 50 refers to the average student growth percentile. STAR Reading is a nationally administered assessment, giving us comparative data. This comparative data helps us understand how students at AF grew relative to peers across the country, given the same initial data. For the purposes of this goal, we expect the average student growth percentile to be at the 50th percentile comparing beginning of year scores to end of year scores.

In 22-23, there were mixed results among the AF Brooklyn schools at meeting the metric of a median SGP of 50 overall. There is a wide range of schools and individual grades exceeding and not meeting this benchmark. In total, two schools met this metric (Apollo and Linden) while four schools did not (Bushwick, Endeavor, North Brooklyn Prep, and Voyager). All but one school (Bushwick) had at least one grade meeting the 50th student growth percentile goal.

End of Year Growth on 2022-23 STAR Reading Assessment By All Students

	Grades	Median Growth Percentile	Number Tested
	5	50	91
	6	43	83
Apollo	7	42	79
	8	57	83
	All	50	336
	5	35	101
	6	47	98
Bushwick	7	47	107
	8	45	96
	All	41.5	398
	5	42	93
	6	29	87
Endeavor	7	35	59
	8	63.5	82
	All	42	321

	Grades	Median Growth Percentile	Number Tested
	5	55	73
	6	51	82
Linden	7	57	66
	8	42	75
	All	51.5	296
	5	52	94
North	6	53	85
Brooklyn	7	40	87
Prep	8	46	85
	All	49	351
	5	N/A	N/A
	6	56	37
Voyager	7	48	54
	8	47	58
	All	49	149

SUMMARY OF THE ELA GOAL

AF Brooklyn K-8 schools had mixed results on the applicable measures. 5/6 schools met the comparative measure and 2/6 schools met the growth measure.

Туре	Measure	Outcome
Absolute	Each year, 75 percent of all tested students who are enrolled in at least their second year will perform at proficiency on the New York State English language arts exam for grades 3-8.	Apollo: Not Met Bushwick: Not Met Endeavor: Not Met Linden: Not Met North Brooklyn: Not Met Voyager: Not Met
Absolute	Each year, the school's aggregate PI on the state's English language arts exam will meet that year's state MIP as set forth in the state's ESSA accountability system.	N/A
Comparative	Each year, the percent of all tested students who are enrolled in at least their second year and performing at proficiency on the state English language arts exam will be greater than that of students in the same tested grades in the school district of comparison.	Apollo: Met Bushwick: Met Endeavor: Not Met Linden: Met North Brooklyn: Met Voyager: Met
Comparative	Each year, the school will exceed its predicted level of performance on the state English language arts exam by an effect size of 0.3 or above (performing higher than expected to a meaningful degree) according to a regression analysis controlling for economically disadvantaged students among all public schools in New York State.	Apollo: Met Bushwick: Met Endeavor: Met Linden: Met North Brooklyn: Met Voyager: Met
Growth	Each year, under the state's Growth Model the school's mean unadjusted growth percentile in English language arts for all tested students in grades 4-8 will be above the target of 50.	N/A
Growth	Each year, the school's median growth percentile of all 5th through 8th grade students will be greater than 50 on the internally administered Star Reading assessment. Student growth is the difference between the beginning of year score and the end of year score.	Apollo: Met Bushwick: Not Met Endeavor: Not Met Linden: Met North Brooklyn: Not Met Voyager: Not Met

EVALUATION OF ELA GOAL

AF Brooklyn K-8 schools had mixed results on the applicable measures. 5/6 schools met the comparative measure and 2/6 schools met the growth measure.

Additional Context and Evidence

N/A

ELA ACTION PLAN

While we are glad to see strong growth for students during the year, our ELA program is still not yet ensuring students get where they need to be from an absolute perspective. Reading has been named a network focus area for the 23-24 school year and next several years. Our Senior Director of K-12 Reading will continue to further analyze our reading and ELA programs in partnership with our ELA Directors and determine where we need to make adjustments and are currently working on a robust proposal for this multi-year effort.

This year we have implemented a science of reading aligned curriculum - Wit and Wisdom from Great Minds - across our K-8 classrooms. We will continue to assess 5-8 scholars using the STAR assessment, and in grades K-4, we will be using the mCLASS/Dibels + Cubed reading assessments 3x per year. We have also implemented FUNdations and Heggerty across our K-2 (and in most cases 3rd grade) classrooms and have implemented Geodes, a Great Minds series of decodable texts aligned to both Wit & Wisdom and the FUNdations scope and sequence. We are also investing in sending our network leaders and school teams to science of reading training to help us inform future program decisions, shifts, and direct-to-school training and support.

In all grades, we are training teachers on how to better use the data from mCLASS, CUBED, and STAR as well as internal assessments (daily exit tickets, quizzes, unit exams, and IAs) to more effectively drive instruction and support students who are struggling and challenge students who are meeting the grade-level expectation. We have also bolstered our teacher training, supports and focus on reading intervention and ensuring we have a strong Tier 2 program for students who are reading below grade level. We are providing Tier 1 support via more robust on-the-ground support that involves frequent classroom observation and coaching leaders to support their teachers in executing our curriculum and responding to student data. Finally, we have a more robust professional development strategy, with dean cohort once per month and teacher-facing Friday PD approximately once per month.

GOAL 2: MATHEMATICS

Students will demonstrate competency in the understanding and application of mathematical computation and problem solving.

BACKGROUND

For students to thrive in the world they will face after college, they must be able to make sense of the world through a mathematical lens. Therefore, learning mathematics requires more than learning facts and procedures for solving certain types of problems. A well-prepared student will develop proficiency and expertise in several mathematical practices that have long standing importance in mathematics education.

In the mathematics program at Achievement First, mathematical practices come to life through the shifts (focus, coherence, rigor) called for by the Common Core State Standards. We will continue to refine the components of and resources for the program, on our path to seeing these practices and shifts embodied by our students and driving instruction.

Tenets of Achievement First's Mathematics Program:

1. <u>Conceptual Understanding:</u> comprehension of mathematical concepts, operations, and relations

- While developing conceptual understanding, students make meaning of mathematics and make connections across mathematical ideas which allows for rapid acquisition of new knowledge, greater retention, and ability to apply in novel contexts.
- 2. <u>Procedural Fluency:</u> skill in carrying out procedures flexibly, accurately, efficiently, and appropriately
 - The development of procedural fluency allows students to focus mental energy on flexibly approaching and thinking through problems.
- 3. <u>Strategic Competence & Adaptive Reasoning:</u> ability to formulate, represent, and solve mathematical problems; capacity for logical thought, reflection, explanation, and justification.
 - The development of these habits of mind prepares students to solve mathematical problems that they may encounter throughout the rest of their academic and social lives.
- 4. <u>Productive Disposition:</u> habitual inclination to see mathematics as sensible, useful, and worthwhile, coupled with a belief in diligence and one's own efficacy.
 - Students approach challenging situations as opportunities to learn and mistakes made along the way as times for feedback and reflection, not representations of personal failure. This productive disposition is the hallmark of having a growth mindset as opposed to one that is fixed.
- 5. <u>Problem Solving:</u> the umbrella under which all the opportunities to increase proficiency and expertise with mathematical practices fall.
 - While students engage in problem solving, they are making sense of problems, thinking strategically about concept and skill applications, planning and executing a viable approach, and reflecting on process and solutions.

In the 22-23 school year we continued to invest in strengthening our Cognitively Guided Instruction in grades 3-4, with monthly leader support, aligned to our vision. CGI is a framework that helps teachers to understand how children's mathematical ideas develop, and provides an opportunity to build on the child's own thinking and understanding. This past year, we continued Professional Development on CGI for our School Leaders to support teachers to make the sustained and generative changes in their practice that have been shown to have a positive effect on student outcomes.

In grades 5-8, we implemented the Illustrative Math curriculum in all schools, with aligned summer trainings and ongoing support for teachers and school leaders.

Elementary and Middle Mathematics

The tables below summarize the participation information for this year's test administration as well as the performance of all students and students enrolled for at least two years.

2022 23 State Mathematics Exam										
Number of Students Tested and Not Tested										
		Total	Not Tested						Total	
	Grade	Grade Tested		Pofusal ELL/IED	ELL/IEP	Admin	Medically	Other	Took	Enrolled
	Grade			ELL/IEP	error	excused	reason	Regents	Enrolled	

	3	83	2	1				86
Apollo	4	85	1	2				88
	5	91		1		1		92
	6	86	1			1		87
	7	84				1		84
	8	90						90
	All	519	4	4				527
	3	96						96
	4	102						102
	5	101						101
Bushwick	6	94			1			95
	7	105		1				106
	8	102						102
	All	600		1	1			602
	3	81						81
	4	86						86
	5	85		7				92
Endeavor	6	77	1	3				81
	7	86		3				89
	8	50	2	11				63
	All	465	3	24				492
	3	94						
	4	86						
	5	73						
Linden	6	83						
	7	67						
	8	72						
	All	475						
	3	83		4				87
	4	91		4				95
North	5	94	1					95
Brooklyn	6	91		1				92
Prep	7	89						89
	8	86	2	1				89
	All	534	3	10				547
	3							
	4				 			
	5							
Voyager	6	46						46
	7	54		1				55
	8						61	61
	All	100		1			61	162

Performance on 2022 23 State Mathematics Exam By All Students and Students Enrolled in At Least Their Second Year

	Grade	Grade All Students		Enrolled ir	Enrolled in at least their Second Year			
	Grade	Number	Number	Percent	Number	Number	Percent	
		Tested	Proficient	Proficient	Tested	Proficient	Proficient	
	3	83	50	60.2%	68	43	63.2%	
	4	85	51	60.0%	74	42	56.8%	
	5	91	43	47.3%	77	38	49.4%	
Apollo	6	86	52	60.5%	84	51	60.7%	
	7	84	63	75.0%	76	55	72.4%	
	8	90	65	72.2%	90	65	72.2%	
	All	519	324	62.4%	469	294	62.7%	
	3	96	47	49.0%	81	40	49.4%	
	4	102	66	64.7%	91	66	72.5%	
	5	101	76	75.2%	94	67	71.3%	
Bushwick	6	94	71	75.5%	86	64	74.4%	
	7	105	66	62.9%	96	58	60.4%	
	8	102	77	75.5%	94	74	78.7%	
	All	600	403	67.2%	542	369	68.1%	
	3	81	56	69.1%	76	50	65.8%	
	4	86	51	59.3%	73	47	64.4%	
	5	85	33	38.8%	71	28	39.4%	
Endeavor	6	77	50	64.9%	72	46	63.9%	
	7	86	56	65.1%	76	49	64.5%	
	8	50	42	84.0%	45	38	84.4%	
	All	465	288	61.9%	413	258	62.5%	
	3	94	26	27.7%	77	23	29.9%	
	4	86	46	53.5%	75	40	53.3%	
	5	73	30	41.1%	81	39	48.1%	
Linden	6	83	34	41.0%	76	31	40.8%	
	7	67	36	53.7%	61	36	59.0%	
	8	72	35	48.6%	66	31	47.0%	
	All	475	207	43.6%	436	200	45.9%	
	3	83	53	63.9%	78	48	61.5%	
	4	91	71	78.0%	82	65	79.3%	
North	5	94	55	58.5%	83	47	56.6%	
Brooklyn	6	91	44	48.4%	83	41	49.4%	
Prep	7	89	50	56.2%	82	46	56.1%	
	8	86	64	74.4%	80	60	75.0%	
	All	534	337	63.1%	488	307	62.9%	
	3							
Voyager	4							

5						
6	46	14	30.4%			
7	54	30	55.6%	49	27	55.1%
8						
All	100	44	44.0%	52	27	51.9%

Math Measure 2 - Absolute

Each year, the school's aggregate Performance Index ("PI") on the state mathematics exam will meet that year's state Measure of Interim Progress ("MIP") set forth in the state's ESSA accountability system.

Schools are not required to report attainment of this measure for 2022-23. Subsequent to the completion of this document, the Institute may calculate and report out results to schools pending further information from the NYSED.

Math Measure 3 - Comparative

Each year, the percent of all tested students who are enrolled in at least their second year and performing at proficiency on the state mathematics exam will be greater than that of all students in the same tested grades in the school district of comparison.

A school compares tested students enrolled in at least their second year to all tested students in the public school district of comparison. Comparisons are between the results for each grade in which the school had tested students in at least their second year at the school and the total result for all students at the corresponding grades in the school district.

2022 23 State Mathematics Exam
Charter School and District Performance by Grade Level

		Percent of Students at or Above Proficiency					
	Grade	Charter Schoo At Least		All District Students			
		Percent	Number	Percent	Number		
		Proficient	Tested	Proficient	Tested		
	3	63.2%	68	43.6%	1206		
	4	56.8%	74	42.5%	1246		
Analla	5	49.4%	77	39.4%	1334		
Apollo (District 19)	6	60.7%	84	25.6%	1292		
(District 19)	7	72.4%	76	31.1%	1404		
	8	72.2%	90	31.8%	1261		
	All	62.7%	469	35.5%	7743		
	3	49.4%	81	33.3%	589		
Bushwick	4	72.5%	91	33.1%	593		
(District 32)	5	71.3%	94	27.8%	643		

				22.22/	
	6	74.4%	86	30.0%	747
	7	60.4%	96	36.1%	781
	8	78.7%	94	37.1%	415
	All	68.1%	542	32.7%	3768
	3	65.8%	76	57.8%	753
	4	64.4%	73	54.1%	813
Endeavor	5	39.4%	71	51.6%	798
(District 13)	6	63.9%	72	35.5%	504
(District 13)	7	64.5%	76	41.6%	485
	8	84.4%	45	25.7%	319
	All	62.5%	413	47.7%	3672
	3	29.9%	77	43.6%	1206
	4	53.3%	75	42.5%	1246
Lindon	5	48.1%	81	39.4%	1334
Linden	6	40.8%	76	25.6%	1292
(District 19)	7	59.0%	61	31.1%	1404
	8	47.0%	66	31.8%	1261
	All	45.9%	436	35.5%	7743
	3	61.5%	78	33.3%	589
	4	79.3%	82	33.1%	593
North	5	56.6%	83	27.8%	643
Brooklyn	6	49.4%	83	30.0%	747
Prep (District 32)	7	56.1%	82	36.1%	781
(District 32)	8	75.0%	80	37.1%	415
	All	62.9%	488	32.7%	3768
	3				
	4				
.,	5				
Voyager	6				
(District 17)	7	55.1%	49	40.6%	938
	8				
	All	51.9%	52	40.6%	938

Math Measure 4 - Comparative

Each year, the school will exceed its predicted level of performance on the state mathematics exam by an effect size of 0.3 or above (performing higher than expected to a meaningful degree) according to a regression analysis controlling for economically disadvantaged students among all public schools in New York State.

The Institute conducts a Comparative Performance Analysis, which compares the school's performance to that of demographically similar public schools statewide. The Institute uses a regression analysis to control for the percentage of economically disadvantaged students among all public schools in New York

State. The difference between the school's actual and predicted performance, relative to other schools with similar economically disadvantaged statistics, produces an Effect Size. An Effect Size of 0.3, or performing higher than expected to a meaningful degree, is the target for this measure. Given the timing of the state's release of economically disadvantaged data and the demands of the data analysis, the 2022-23 analysis is not yet available. This report contains 2021-22 results.

2021 22 Mathematics Comparative Performance by Grade Leve

[1
		Percent	Percent of		
	Grade	Economically	Level	s 3&4	-cc ·
		Disadvantaged	Actual	Predicted	Effect
	•	05.00/	=0.0	24.0	Size
	3	85.0%	58.3	34.8	1.08
	4	82.4%	36.0	29.1	0.34
	5	88.0%	33.3	21.6	0.69
Apollo	6	86.5%	47.1	23.8	1.34
	7	82.9%	44.7	22.0	1.18
	8	81.5%	58.3	17.5	2.13
	All	84.4%	45.9	24.7	1.11
	3	82.2%	56.7	36.1	0.95
	4	86.4%	44.3	27.0	0.86
	5	86.1%	45.3	22.5	1.23
Bushwick	6	85.5%	43.1	24.4	1.08
	7	86.8%	48.0	20.2	1.63
	8	79.5%	21.2	17.9	0.17
	All	84.4%	45.8	25.5	1.08
	3	73.3%	62.4	40.1	1.05
	4	74.4%	38.9	33.3	0.28
	5	83.2%	27.8	23.9	0.21
Endeavor	6	81.3%	38.3	26.5	0.61
	7	80.4%	59.1	23.2	1.87
	8	74.7%	47.4	19.0	1.47
	All	78.0%	45.2	28.1	0.87
	3	86.5%	53.8	34.1	0.91
	4	80.0%	26.4	30.4	-0.20
	5	88.0%	10.6	21.6	-0.64
Linden	6	85.1%	29.9	24.6	0.30
	7	77.9%	21.2	24.4	-0.17
	8	75.0%	27.1	18.9	0.42
	All	82.5%	28.2	26.2	0.07
	3	75.8%	59.1	39.0	0.95
	4	76.3%	19.4	32.3	-0.65
North	5	80.4%	45.7	25.2	1.11
Brooklyn	6	75.5%	27.3	29.5	-0.12
Prep	7	77.9%	42.7	24.4	0.95
		77.570	72.7	2-7.7	0.55

	Grade	Percent Economically	Percent of Level		
	Grade	Disadvantaged	Actual	Predicted	Effect Size
	8	78.6%	29.2	18.1	0.57
	All	77.4%	37.8	28.9	0.46
	3				
	4				
	5				
Voyager	6	80.4%	52.7	27.0	1.34
	7	80.0%	33.8	23.4	0.54
	8				
	All	80.2%	42.5	25.0	0.91

Math Measure 5 - Growth

Each year, under the state's Growth Model, the school's mean unadjusted growth percentile in mathematics for all tested students in grades 4-8 will be above the target of 50.

Given the timing of the state's release of Growth Model data, the 2022-23 analysis is not yet available. As such, schools are not required to report on this measure for 2022-23. The Institute will calculate and report out results to schools pending availability of the data.

MATHEMATICS INTERNAL EXAM RESULTS

During 2022-23, in addition to the New York State $3^{rd} - 8^{th}$ grade exams, the school primarily used the following assessment to measure student growth and achievement in mathematics: internally created Interim Assessments in grades 3-8.

A comparison between the March 2023 (IA3) and June (EOY) 2023 interim assessments provide insight into the progress scholars made.

For both internal cumulative exams, the cut scores were set in a manner similar to those used on the New York State exam. These are shown in the table below.

Percent Proficient for 2022-23 IA Math By All Students

	Grades	Percent Proficient IA1	Percent Proficient IA3	Percentage Point Difference
	3	28%	50%	22%
	4	22%	41%	19%
Apollo	5	43%	29%	-14%
Apollo	6	48%	49%	1%
	7	37%	70%	33%
	8	64%	65%	1%

	Υ		·	
	3	59%	52%	-7%
	4	45%	48%	3%
	5	79%	64%	-15%
Bushwick	6	83%	67%	-16%
Bushwick	7	62%	57%	-5%
	8	70%	58%	-12%
	8th Algebra	88%	100%	12%
	3	61%	72%	11%
	4	58%	44%	-14%
	5	53%	33%	-20%
Endeavor	6	62%	58%	-4%
	7	31%	46%	15%
	8	47%	44%	-3%
	8th Algebra	90%	100%	10%
	3	32%	25%	-7%
	4	36%	33%	-3%
I to allow	5	72%	32%	-40%
Linden	6	38%	36%	-2%
	7	29%	42%	13%
	8	46%	38%	-8%
	3	14%	38%	24%
	4	33%	42%	9%
North	5	82%	53%	-29%
Brooklyn	6	42%	29%	-13%
Prep	7	34%	27%	-7%
	8	73%	58%	-15%
	6	28%	25%	-3%
Voyager	7	37%	44%	7%
	8th Algebra	34%	71%	37%

SUMMARY OF THE MATHEMATICS GOAL

Of the two applicable measures required our charters met 1 of the 2. We also met the additional measure we set based on our internal assessment data.

Туре	Measure	Outcome
Absolute	Each year, 75 percent of all tested students who are enrolled in at least their second year will perform at proficiency on the New York State Mathematics exam for grades 3-8.	Apollo: Not Met Bushwick: Not Met Endeavor: Not Met Linden: Not Met North Brooklyn: Not Met Voyager: Not Met
Absolute	Each year, the school's aggregate PI on the state's mathematics exam will meet that year's state MIP as set forth in the state's ESSA accountability system.	N/A

Comparative	Each year, the percent of all tested students who are enrolled in at least their second year and performing at proficiency on the state mathematics exam will be greater than that of students in the same tested grades in the school district of comparison.	Apollo: Met Bushwick: Met Endeavor: Met Linden: Met North Brooklyn: Met Voyager: Met
Comparative	Each year, the school will exceed its predicted level of performance on the state mathematics exam by an effect size of 0.3 or above (performing higher than expected to a meaningful degree) according to a regression analysis controlling for economically disadvantaged students among all public schools in New York State.	Apollo: Met Bushwick: Met Endeavor: Met Linden: Not Met North Brooklyn: Met Voyager: Met
Growth	Each year, under the state's Growth Model the school's mean unadjusted growth percentile in mathematics for all tested students in grades 4-8 will be above the target of 50.	N/A
Growth	Between each Interim Assessment cycle there is at least a 10% growth in students who are proficient.	Apollo: Not Met Bushwick: Not Met Endeavor: Not Met Linden: Not Met North Brooklyn: Not Met Voyager: Met

EVALUATION OF THE MATHEMATICS GOAL

As noted above, the absolute performance of 75% was not met overall. On average, we fell about 20% short of this goal. However, there are some specific school/grade exceptions where the 75% goal was met or exceeded, namely Bushwick (District 32) grade 8, Endeavor (District 13) grade 8, North Brooklyn Prep (District 32) grade 4 and grade 8.

Despite absolute performance falling below goal, all schools met the overall comparative metrics.

One challenge that arose when responding to interim assessments was that the rigor varied from one to the next; for example, the third fifth grade interim assessment (IA3) was more rigorous than the first (IA1), leading to the perception of declining achievement. This perception was counter to the inferences from other sources of data (e.g. unit assessments, classroom observations with detailed study of student work). To remedy this issue, Achievement First has contracted with Achievement Network (ANet) to write interim assessments for the 2023-24 school year that will allow us to more meaningfully gauge progress from one assessment cycle to the next.

MATHEMATICS ACTION PLAN

While we are seeing growth in students during the year and are performing well compared to our comparison districts, absolute performance in Math is not where it needs to be.

In Elementary we are focused on expanding our Cognitively Guided Instruction pilot based on positive feedback and data from schools as well continuing the Context for Learning Mathematics (CFLM) pilot in K-4 that is grounded in a constructivist approach to determine our long term plan for our math program. We have partnered with external experts for both curriculums to continue to build internal expertise around implementation. Additionally, we have a more formalized and improved assessment strategy to better monitor student skill acquisition and growth throughout the year. We are most focused on our CGI

test data and Counting Proficiency Assessment data. We have formalized windows, improved data entry systems, and added completion monitoring for the Counting Proficiency Assessment.

In Middle School we are fully implementing the Illustrative Math curriculum and, within this curriculum, continuing to focus on essential standards as identified by Achieve the Core to allow scholars to deep dive into the most important standards. We have worked hard to train teachers and leaders in this curriculum, and we are monitoring progress toward our implementation goals on a monthly basis. In addition to this monitoring, we are working directly with teachers (once per month) to do ongoing professional development and with leaders to align on the vision for strong instruction and to build skill in helping teachers achieve this vision.

GOAL 3: SCIENCE

Students will demonstrate proficiency in the understanding and application of scientific principles.

BACKGROUND

Our program is designed to ensure that students develop the skills and understandings necessary to be prepared for introductory college level science courses and ultimately the careers of their choice, including (but not limited to) careers in science, engineering, and technology. Our program goes beyond the floor set by current external assessments to ensure that all performance expectations set forth in the Next Generation Science Standards are met. The rigor of content, concepts, and practices gradually increases in complexity from grade band to grade band, to ensure that our scholars have the knowledge and skills to choose careers in STEM.

The tenets of the AF science program are derived from and connected to the conceptual shifts in the Next Generation Science Standards (NGSS), the principles of A Framework for K-12 Science Education (the document from the National Research Council that is the foundation of the NGSS), and our internal core beliefs at Achievement First.

The program is driven by the National Research Council's Framework for K-12 Science Education, which states, "To develop a thorough understanding of scientific explanations of the world, students need sustained opportunities to work with and develop the underlying ideas and to appreciate those ideas' interconnections over a period of years rather than weeks or months." To accomplish this goal, students build background knowledge and an understanding of science by deeply engaging with a focused set of core ideas and practices throughout their educational experience. Through this intensive approach, they will build expertise and use their expertise to make sense of new information or tackle problems.

As a continued testament to how our program goes beyond the floor set by external assessment, during 22-23 we piloted one unit from the OpenSciEd curriculum, which has been designated as High Quality by Achieve and EdReport. We piloted this in the spring at many of our schools in order to learn from, build with, and maintain the integrity of our program. We continue to strive to demand and support a focus on scientific thinking in our schools by supporting the pedagogical development of our teachers and leaders. We are excited about what is to come next.

ELEMENTARY AND MIDDLE SCIENCE

Science Measure 1 - Absolute

Each year, 75 percent of all tested students enrolled in at least their second year will perform at or above proficiency on the New York State science examination.

The school administered the New York State Testing Program science assessment to students in 8th grade in spring 2023. The table below summarizes the performance of students enrolled for at least two years.

Charter School Performance on 2022 23 State Science Exam By Students Enrolled in At Least Their Second Year

	Grade	St	tudents in At Least Their 2 nd	Year
	Graue	Number Tested	Number Proficient	Percent Proficient
	4			
Apollo	8	76	33	43.4%
	All	76	33	43.4%
	4			
Bushwick	8	70	22	31.4%
	All	70	22	31.4%
	4			
Endeavor	8	72	30	41.7%
	All	72	30	41.7%
	4			
Linden	8	4	2	50.0%
	All	4	2	50.0%
North	4			
Brooklyn	8	75	53	70.7%
Prep	All	75	53	70.7%
	4			
Voyager	8	56	21	37.5%
İ	All	56	21	37.5%

Science Measure 2 - Comparative

Each year, the percent of all tested students enrolled in at least their second year and performing at proficiency on the state science exam will be greater than that of all students in the same tested grades in the school district of comparison.

The school compares tested students enrolled in at least their second year to all tested students in the public school district of comparison. Comparisons are between the results for each grade in which the school had tested students in at least their second year and the results for the respective grades in the school district of comparison.

2022 23 State Science Exam								
Charter School and District Performance by Grade Level								
		Charter So	chool Students in Year	n at Least 2 nd	All District Students			
	Grade	Number Tested	Number Proficient	Percent Proficient	Number Tested	Number Proficient	Percent Proficient	
	4							
Apollo	8	76	33	43.4%				
	All	76	33	43.4%				
	4							
Bushwick	8	70	22	31.4%				
	All	70	22	31.4%				
	4							
Endeavor	8	72	30	41.7%				
	All	72	30	41.7%				
	4							
Linden	8	4	2	50.0%				
	All	4	2	50.0%				
North	4							
Brooklyn	8	75	53	70.7%				
Prep	All	75	53	70.7%				
	4							
Voyager	8	56	21	37.5%				
	All	56	21	37.5%				

SUMMARY OF THE ELEMENTARY/MIDDLE SCIENCE GOAL

Each year, 75 percent of all tested students enrolled in at least their second year will perform at proficiency on the New York State examination. This outcome was not met by any of the schools included in this report.

Туре	Measure	Outcome
		Apollo: Not Met
	Each year, 75 percent of all tested students enrolled in	Bushwick: Not Met
Abaaluta	at least their second year will perform at proficiency on	Endeavor: Not Met
Absolute	the New York State examination.	Linden: Not Met
		North Brooklyn: Not Met
		Voyager: Not Met
	Each year, the percent of all tested students enrolled in	N/A - no data available at time
	at least their second year and performing at proficiency	of submission
Comparative	on the state exam will be greater than that of all	
	students in the same tested grades in the school	
	district of comparison.	

EVALUATION OF THE SCIENCE GOAL

As noted above, the absolute performance of 75% was not met overall or at any individual school. North Brooklyn Prep performed within 5% of the goal. All other schools performed far below the goal (between -43.6% and -25%).

While our science program is aligned to the current New York State P-12 Science Learning Standards which were adopted in 2016, the Grade 8 NY State Science Exam administered in 2023 was still assessing the Learning Standards for Math, Science, and Technology from 1996. The 1996 standards include content that is not part of the 2016 standards and are also much more focused on memorization and recall of science facts. This difference in the standards taught and those assessed on the State exam likely contributed to student performance on this State Science Exam.

In addition, the learning loss from the pandemic is likely continuing to impact student performance. In science, students missed the opportunities to engage fully in the science practices of planning and carrying out investigations as well as in the full scope & sequence during remote and hybrid instruction.

Additional Context and Evidence

A very low number of students took the Grade 8 Science Exam at Linden due to most parents opting students out of the state test.

Performance on a Regents Science Exam								
Of 8 th Grade All Students by Year								
	Voor	Regents	Number	Number	Percent			
Grade	Year	Exam	Tested	Passing	Passing			
8	2018-19	N/A	N/A	N/A	N/A			
8	2021-22	N/A	N/A	N/A	N/A			
8	2022-23	N/A	N/A	N/A	N/A			

ACTION PLAN

Starting in the 23-24 school year, Achievement First is implementing OpenSciEd in Grades 6-8. This change is shifting the science instruction students receive to be more rigorous, and to help our students excel in and outside the classroom to help them prepare to thrive in the world of tomorrow.

OpenSciEd's world-class, Next Generation Science Standards-aligned (NGSS) instructional materials are designed for how students learn science best. Their high-quality, adaptable, full-course curriculum supports equitable science learning through phenomenon-based, three-dimensional units that prioritize student sensemaking and understanding.

OpenSciEd follows strict design specifications to ensure a quality product that engages diverse students, prompts engrossing discourse and supports the teacher in making science come alive. Through student-led discovery, OpenSciEd fosters a classroom culture of equitable participation where students from all backgrounds contribute at high levels and report that others take their ideas seriously.

We are monitoring implementation of OpenSciEd using an Implementation Progression rubric during classroom observations and student learning data from unit assessments and MAP Growth Science (an external, NGSS-aligned assessment). In a series of four improvement cycles across the school year, we are analyzing and responding to the data. Response will include monthly professional learning sessions for both leaders and teachers, as well as targeted support at schools who need additional support.

GOAL 4: ESSA

ESSA Measure 1

Under the state's ESSA accountability system, the school is in good standing: the state has not identified the school for comprehensive or targeted improvement.

Because *all* students are expected to meet the state's performance standards, the federal statute stipulates that various sub-populations and demographic categories of students among all tested students must meet the state standard in and of themselves aside from the overall school results. As New York State, like all states, is required to establish a specific system for making these determinations for its public schools, charter schools do not have latitude in establishing their own performance levels or criteria of success for meeting the ESSA accountability requirements. Each year, the state issues School Report Cards that indicate a school's status under the state accountability system. More information on assigned accountability designations and context can be found <a href="https://example.com/here-categories-of-the-cate

Accountability Status by Year

	Year	Status					
	2020-21	Good Standing					
Apollo	2021-22	Good Standing					
	2022-23	Local Support and Improvement					
	2020-21	Good Standing					
Bushwick	2021-22	Good Standing					
	2022-23	Local Support and Improvement					
	2020-21	Good Standing					
Endeavor	2021-22	Good Standing					
	2022-23	Local Support and Improvement					
	2020-21	Good Standing					
Linden	2021-22	Good Standing					
	2022-23	Local Support and Improvement					
North	2020-21	Good Standing					
Brooklyn	2021-22	Good Standing					
Prep	2022-23	Local Support and Improvement					
	2020-21	Good Standing					
Voyager	2021-22	Good Standing					
	2022-23	Local Support and Improvement					

Additional Context and Evidence

N/A

Financial Statements
(With Supplementary Information)
and Independent Auditor's Reports

June 30, 2023



<u>Index</u>

	<u>Page</u>
Independent Auditor's Report	2
Financial Statements	
Statement of Financial Position	5
Statement of Activities and Changes in Net Assets	7
Statement of Functional Expenses	8
Statement of Cash Flows	9
Notes to Financial Statements	10
Supplementary Information	
Supplemental Combining Schedule of Activities by Charter	23
Supplemental Schedules of Functional Expenses	24
Independent Auditor's Report on Internal Control over Financial Reporting and on Compliance and Other Matters Based on an Audit of Financial Statements Performed in Accordance with <i>Government Auditing Standards</i>	35
Independent Auditor's Report on Compliance for Each Major Federal Program and Report on Internal Control over Compliance Required by the Uniform Guidance	37
Schedule of Expenditures of Federal Awards	40
Notes to Schedule of Expenditures of Federal Awards	42
Schedule of Findings and Questioned Costs	43



Independent Auditor's Report

To the Board of Trustees Achievement First Brooklyn Charter Schools

Report on the Audit of the Financial Statements

Opinion

We have audited the financial statements of Achievement First Brooklyn Charter Schools, which comprise the statement of financial position as of June 30, 2023, and the related statements of activities and changes in net assets, functional expenses and cash flows for the year then ended, and the related notes to the financial statements.

In our opinion, the accompanying financial statements present fairly, in all material respects, the financial position of Achievement First Brooklyn Charter Schools as of June 30, 2023, and the changes in its net assets and its cash flows for the year then ended in accordance with accounting principles generally accepted in the United States of America.

Basis for Opinion

We conducted our audit in accordance with auditing standards generally accepted in the United States of America ("GAAS") and the standards applicable to financial audits contained in *Government Auditing Standards*, issued by the Comptroller General of the United States. Our responsibilities under those standards are further described in the Auditor's Responsibilities for the Audit of the Financial Statements section of our report. We are required to be independent of Achievement First Brooklyn Charter Schools and to meet our other ethical responsibilities, in accordance with the relevant ethical requirements relating to our audit. We believe that the audit evidence we have obtained is sufficient and appropriate to provide a basis for our audit opinion.

Responsibilities of Management for the Financial Statements

Management is responsible for the preparation and fair presentation of the financial statements in accordance with accounting principles generally accepted in the United States of America, and for the design, implementation, and maintenance of internal control relevant to the preparation and fair presentation of financial statements that are free from material misstatement, whether due to fraud or error.

In preparing the financial statements, management is required to evaluate whether there are conditions or events, considered in the aggregate, that raise substantial doubt about Achievement First Brooklyn Charter Schools' ability to continue as a going concern for one year after the date that the financial statements are available to be issued.

Auditor's Responsibilities for the Audit of the Financial Statements

Our objectives are to obtain reasonable assurance about whether the financial statements as a whole are free from material misstatement, whether due to fraud or error, and to issue an auditor's report that includes our opinion. Reasonable assurance is a high level of assurance but is not absolute assurance and therefore is not a guarantee that an audit conducted in accordance with GAAS and *Government Auditing Standards* will always detect a material misstatement when it exists. The risk of not detecting a material misstatement resulting from fraud is higher than for one resulting from error, as fraud may involve collusion, forgery, intentional omissions, misrepresentations, or the override of internal control.



Misstatements are considered material if there is a substantial likelihood that, individually or in the aggregate, they would influence the judgment made by a reasonable user based on the financial statements.

In performing an audit in accordance with GAAS and Government Auditing Standards, we:

- Exercise professional judgment and maintain professional skepticism throughout the audit.
- Identify and assess the risks of material misstatement of the financial statements, whether due
 to fraud or error, and design and perform audit procedures responsive to those risks. Such
 procedures include examining, on a test basis, evidence regarding the amounts and disclosures
 in the financial statements.
- Obtain an understanding of internal control relevant to the audit in order to design audit
 procedures that are appropriate in the circumstances, but not for the purpose of expressing an
 opinion on the effectiveness of Achievement First Brooklyn Charter Schools' internal control.
 Accordingly, no such opinion is expressed.
- Evaluate the appropriateness of accounting policies used and the reasonableness of significant accounting estimates made by management, as well as evaluate the overall presentation of the financial statements.
- Conclude whether, in our judgment, there are conditions or events, considered in the aggregate, that raise substantial doubt about Achievement First Brooklyn Charter Schools' ability to continue as a going concern for a reasonable period of time.

We are required to communicate with those charged with governance regarding, among other matters, the planned scope and timing of the audit, significant audit findings, and certain internal control-related matters that we identified during the audit.

Reported on Summarized Comparative Information

We have previously audited Achievement First Brooklyn Charter Schools' 2022 financial statements, and we expressed an unmodified audit opinion on those audited financial statements in our report dated October 31, 2022. In our opinion, the summarized comparative information presented herein as of and for the year ended December 31, 2022 is consistent, in all material respects, with the audited financial statements from which it has been derived.

Supplementary Information

Our audit was conducted for the purpose of forming an opinion on the financial statements as a whole. The accompanying supplementary schedule of expenditures of federal awards, as required by Title 2 U.S. Code of Federal Regulations Part 200, Uniform Administrative Requirements, Cost Principles, and Audit Requirements for Federal Awards, and the combining schedule of activities by charter and schedules of functional expenses are presented for purposes of additional analysis and are not a required part of the financial statements. Such information is the responsibility of management and was derived from and relates directly to the underlying accounting and other records used to prepare the financial statements. The information has been subjected to the auditing procedures applied in the audit of the financial statements and certain additional procedures, including comparing and reconciling such information directly to the underlying accounting and other records used to prepare the financial statements or to the financial statements themselves, and other additional procedures in accordance with auditing standards generally accepted in the United States of America. In our opinion, the schedule of expenditures of federal awards, combining schedule of activities by charter and schedules of functional expenses are fairly stated, in all material respects, in relation to the financial statements as a whole.



Other Reporting Required by Government Auditing Standards

In accordance with *Government Auditing Standards*, we have also issued our report dated October 31, 2023, on our consideration of Achievement First Brooklyn Charter Schools' internal control over financial reporting and on our tests of its compliance with certain provisions of laws, regulations, contracts, and grant agreements and other matters. The purpose of that report is solely to describe the scope of our testing of internal control over financial reporting and compliance and the results of that testing, and not to provide an opinion on the effectiveness of Achievement First Brooklyn Charter Schools' internal control over financial reporting or on compliance. That report is an integral part of an audit performed in accordance with *Government Auditing Standards* in considering Achievement First Brooklyn Charter Schools' internal control over financial reporting and compliance.

Hartford, Connecticut October 31, 2023

Statement of Financial Position June 30, 2023 (With Comparative Totals for 2022)

<u>Assets</u>

	2023	2022
Current assets		
Cash	\$ 46,790,717	\$ 38,856,358
Restricted cash	350,000	350,000
Grants and other receivables	10,443,859	8,876,577
Receivable from related party - revolving lines of credit	7,142,270	6,642,270
Prepaid expenses and other assets	186,356	193,019
Due from related party	, =	79,680
Due from other school	6,039	2,247
		<u> </u>
Total current assets	 64,919,241	55,000,151
New augment accets		
Non-current assets	4 405 004	4 400 067
Construction in process	1,425,984	1,123,367
Property and equipment, net	6,136,877	7,232,818
Lease acquisition costs, net	3,865,687	4,092,099
Operating lease right-of-use assets	 5,955,315	
Total noncurrent assets	17,383,863	12,448,284
Total assets	\$ 82,303,104	\$ 67,448,435

Statement of Financial Position June 30, 2023 (With Comparative Totals for 2022)

Liabilities and Net Assets

	 2023	 2022
Current liabilities		
Accounts payable and accrued expenses	\$ 2,543,646	\$ 3,312,324
Accrued salaries and other payroll related expenses	1,207,043	1,340,925
Due to related party	931,604	-
Due to other schools	560	24,407
Due to NYC Department of Education	83,560	339,109
Due to NYS Education Department - current portion	464,034	157,768
Deferred rent	-	724,034
Refundable advance	87,253	2,661,755
Loans payable - current portion	-	426,000
Current maturities of operating lease liabilities	 4,466,041	
Total current liabilities	 9,783,741	 8,986,322
Long-term liabilities		
Loans payable - net of current portion	-	33,118
Operating lease liabilities - net of current portion	2,304,911	 -
Total long-term liabilities	 2,304,911	33,118
Total liabilities	12,088,652	9,019,440
Net assets		
Without donor restrictions		
Undesignated	63,214,452	51,418,495
Board-designated reserve	7,000,000	7,000,000
With donor restrictions		10,500
Total net assets	70,214,452	 58,428,995
Total liabilities and net assets	\$ 82,303,104	\$ 67,448,435

Statement of Activities and Changes in Net Assets Year Ended June 30, 2023 (With Comparative Totals for 2022)

	Without donor restrictions	With donor restrictions	2023	2022
Change in unrestricted net assets Operating revenue				
State and local per pupil operating revenue	\$ 146,761,477	\$ -	\$ 146,761,477	\$ 145,549,004
Federal, state and local grants	14,828,382	φ -	14,828,382	16,712,846
Special education revenue	16,015,798	_	16,015,798	16,796,617
Net assets released from restrictions	10,500	(10,500)		
Total operating revenue	177,616,157	(10,500)	177,605,657	179,058,467
Expenses				
Program services	149,450,073	-	149,450,073	152,205,423
General and administrative	20,559,854	-	20,559,854	20,428,725
Fundraising	19,000		19,000	15,000
Total expenses	170,028,927		170,028,927	172,649,148
Surplus (deficit) on school operations				
from government funding	7,587,230	(10,500)	7,576,730	6,409,319
Support and other revenue				
Contributions	348,372	-	348,372	330,855
In-kind contributions	497,630	-	497,630	524,680
Interest income	860,090	-	860,090	86,077
Realized and unrealized gains on				
investments	295,983	-	295,983	4 070 000
Other revenue	2,254,706	-	2,254,706	1,276,809
Loss on disposal of assets	(48,054)		(48,054)	
Total support and other revenue	4,208,727		4,208,727	2,218,421
Change in net assets	11,795,957	(10,500)	11,785,457	8,627,740
Net assets, beginning	58,418,495	10,500	58,428,995	49,801,255
Net assets, end	\$ 70,214,452	\$ -	\$ 70,214,452	\$ 58,428,995

Statement of Functional Expenses Year Ended June 30, 2023 (With Comparative Totals for 2022)

	Program services							
	Regular education	Special education	Total program services	General and administrative	Fundraising	2023 Total	2022 Total	
Personnel services costs								
Administrative staff personnel	\$ -	\$ -	\$ -	\$ 13,984,689	\$ -	\$ 13,984,689	\$ 13,591,466	
Instructional personnel	77,873,929	10,439,340	88,313,269			88,313,269	88,610,787	
Total personnel services costs	77,873,929	10,439,340	88,313,269	13,984,689	-	102,297,958	102,202,253	
Fringe benefits and payroll taxes	12,241,728	1,622,138	13,863,866	2,192,740	-	16,056,606	16,296,193	
Retirement	915,827	120,163	1,035,990	162,143	-	1,198,133	1,341,881	
Management company fees	16,491,875	1,805,916	18,297,791	964,041	19,000	19,280,832	19,224,575	
Accounting/audit services	-	-	-	163,654	-	163,654	171,168	
Other purchased/professional/consulting								
services	134,117	385,773	519,890	160,786	-	680,676	619,778	
Repairs and maintenance	3,306,088	462,067	3,768,155	737,397	-	4,505,552	3,708,901	
Insurance	581,426	77,524	658,950	104,829	-	763,779	651,183	
Utilities	1,258,697	172,486	1,431,183	220,536	-	1,651,719	1,614,864	
Supplies/materials	2,928,035	387,389	3,315,424	-	-	3,315,424	3,515,674	
Equipment/furnishings	768,604	102,417	871,021	140,119	-	1,011,140	1,669,125	
Staff development	1,094,011	144,447	1,238,458	114,309	-	1,352,767	1,028,692	
Marketing/recruitment	175,386	23,615	199,001	-	-	199,001	453,097	
Technology	4,666,809	620,643	5,287,452	140,838	-	5,428,290	6,188,915	
Food service	2,143,006	290,617	2,433,623	-	-	2,433,623	2,829,611	
Student services	2,324,382	309,393	2,633,775	-	-	2,633,775	2,438,546	
Office expense	2,784,202	370,150	3,154,352	922,027	-	4,076,379	5,628,730	
Depreciation and amortization	1,487,833	201,686	1,689,519	422,378	-	2,111,897	2,309,126	
Other	504,128	66,980	571,108	124,696	-	695,804	648,361	
Parental activities	147,420	19,826	167,246	-	-	167,246	103,944	
Interest expense				4,672		4,672	4,531	
Total expenses	\$ 131,827,503	\$ 17,622,570	\$ 149,450,073	\$ 20,559,854	\$ 19,000	\$ 170,028,927	\$ 172,649,148	

Statement of Cash Flows Year Ended June 30, 2023 (With Comparative Totals for 2022)

Net changes in operating lease right-of-use assets and liabilities 815,637 - Loss on disposal of assets 7,354 - Write-off of construction in process 40,700 52,549 Accrued interest (16,878) (2,254 Changes in operating assets and liabilities (1,567,282) (4,911,083 Grants and other receivables (1,567,282) (4,911,083 Prepaid expenses and other assets 6,663 392,113 Due from related party 79,680 1,521,694 Due from other school (3,792) 16,360 Accounts payable and accrued expenses (821,595) 1,301,137 Accrued salaries and other payroll related expenses (133,882) (52,800 Due to related party 931,604 - Due to NYC Department of Education (23,847) 19,522 Due to NYS Education Department 306,266 (157,768 Deferred rent (724,034) 724,034 Refundable advance (2,574,502) 2,661,755 Deferred revenue - (500		2023		2022	
Change in net assets \$ 11,785,457 \$ 8,627,740 Adjustments to reconcile change in net assets to net cash provided by operating activities 2,111,897 2,309,126 Depreciation and amortization 2,111,897 2,309,126 Net changes in operating lease right-of-use assets and liabilities 815,637 - Loss on disposal of assets 7,354 - Write-off of construction in process 40,700 52,549 Accrued interest (16,878) (2,254 Changes in operating assets and liabilities (1,567,282) (4,911,083 Grants and other receivables (1,567,282) (4,911,083 Prepaid expenses and other assets 6,663 392,113 Due from related party 79,680 1,521,694 Due from other school (3,792) 16,360 Accounts payable and accrued expenses (821,595) 1,301,137 Accrued salaries and other payroll related expenses (133,882) (52,800 Due to related party 931,604 - Due to NYC Department of Education (23,847) 19,522 Due to NYS Education Department <	Cash flows from operating activities				
Adjustments to reconcile change in net assets to net cash provided by operating activities Depreciation and amortization Net changes in operating lease right-of-use assets and liabilities Loss on disposal of assets Write-off of construction in process Accrued interest Changes in operating assets and liabilities Grants and other receivables Prepaid expenses and other assets Due from related party Due from other school Accounts payable and accrued expenses Due to related party Due to other schools Due to NYC Department of Education Deferred rent Deferred rent Refundable advance Deferred revenue Cassets to net cash provided by operating 2,111,897 2,309,126 815,637 - 1,309,126 (1,567,282) (1,567,282) (4,911,083 6,663 392,113 Due (1,567,282) (4,911,083 79,680 1,521,694 79,680 1,521,694 1,521,694 1,301,137 1,301,137 Accrued salaries and other payroll related expenses (133,882) (52,800 1,521,694 1,		\$ 11,785,457	\$	8,627,740	
Net changes in operating lease right-of-use assets and liabilities 815,637 - Loss on disposal of assets 7,354 - Write-off of construction in process 40,700 52,549 Accrued interest (16,878) (2,254 Changes in operating assets and liabilities (1,567,282) (4,911,083 Grants and other receivables (1,567,282) (4,911,083 Prepaid expenses and other assets 6,663 392,113 Due from related party 79,680 1,521,694 Due from other school (3,792) 16,360 Accounts payable and accrued expenses (821,595) 1,301,137 Accrued salaries and other payroll related expenses (133,882) (52,800 Due to related party 931,604 - Due to NYC Department of Education (23,847) 19,522 Due to NYS Education Department 306,266 (157,768 Deferred rent (724,034) 724,034 Refundable advance (2,574,502) 2,661,755 Deferred revenue - (500	Adjustments to reconcile change in net assets to net cash provided by operating				
Loss on disposal of assets 7,354 - Write-off of construction in process 40,700 52,549 Accrued interest (16,878) (2,254 Changes in operating assets and liabilities (1,567,282) (4,911,083 Prepaid expenses and other assets 6,663 392,113 Due from related party 79,680 1,521,694 Due from other school (3,792) 16,360 Accounts payable and accrued expenses (821,595) 1,301,137 Accrued salaries and other payroll related expenses (133,882) (52,800 Due to related party 931,604 - Due to NYC Department of Education (23,847) 19,522 Due to NYC Department of Education (255,549) 296,837 Due to NYS Education Department 306,266 (157,768 Deferred rent (724,034) 724,034 Refundable advance (2,574,502) 2,661,755 Deferred revenue - (500	Depreciation and amortization	2,111,897		2,309,126	
Write-off of construction in process 40,700 52,549 Accrued interest (16,878) (2,254 Changes in operating assets and liabilities (1,567,282) (4,911,083 Grants and other receivables (1,567,282) (4,911,083 Prepaid expenses and other assets 6,663 392,113 Due from related party 79,680 1,521,694 Due from other school (3,792) 16,360 Accounts payable and accrued expenses (821,595) 1,301,137 Accrued salaries and other payroll related expenses (133,882) (52,800 Due to related party 931,604 - Due to other schools (23,847) 19,522 Due to NYC Department of Education (255,549) 296,837 Due to NYS Education Department 306,266 (157,768 Deferred rent (724,034) 724,034 Refundable advance (2,574,502) 2,661,755 Deferred revenue - (500	Net changes in operating lease right-of-use assets and liabilities	815,637		-	
Accrued interest (16,878) (2,254 Changes in operating assets and liabilities (1,567,282) (4,911,083 Grants and other receivables (1,567,282) (4,911,083 Prepaid expenses and other assets 6,663 392,113 Due from related party 79,680 1,521,694 Due from other school (3,792) 16,360 Accounts payable and accrued expenses (821,595) 1,301,137 Accrued salaries and other payroll related expenses (133,882) (52,800 Due to related party 931,604 - Due to other schools (23,847) 19,522 Due to NYC Department of Education (255,549) 296,837 Due to NYS Education Department 306,266 (157,768 Deferred rent (724,034) 724,034 Refundable advance (2,574,502) 2,661,755 Deferred revenue - (500	Loss on disposal of assets	7,354		-	
Accrued interest (16,878) (2,254 Changes in operating assets and liabilities (1,567,282) (4,911,083 Grants and other receivables (1,567,282) (4,911,083 Prepaid expenses and other assets 6,663 392,113 Due from related party 79,680 1,521,694 Due from other school (3,792) 16,360 Accounts payable and accrued expenses (821,595) 1,301,137 Accrued salaries and other payroll related expenses (133,882) (52,800 Due to related party 931,604 - Due to other schools (23,847) 19,522 Due to NYC Department of Education (255,549) 296,837 Due to NYS Education Department 306,266 (157,768 Deferred rent (724,034) 724,034 Refundable advance (2,574,502) 2,661,755 Deferred revenue - (500				52,549	
Changes in operating assets and liabilities (1,567,282) (4,911,083) Prepaid expenses and other assets 6,663 392,113 Due from related party 79,680 1,521,694 Due from other school (3,792) 16,360 Accounts payable and accrued expenses (821,595) 1,301,137 Accrued salaries and other payroll related expenses (133,882) (52,800 Due to related party 931,604 - Due to other schools (23,847) 19,522 Due to NYC Department of Education (255,549) 296,837 Due to NYS Education Department 306,266 (157,768 Deferred rent (724,034) 724,034 Refundable advance (2,574,502) 2,661,755 Deferred revenue - (500				(2,254)	
Grants and other receivables (1,567,282) (4,911,083 Prepaid expenses and other assets 6,663 392,113 Due from related party 79,680 1,521,694 Due from other school (3,792) 16,360 Accounts payable and accrued expenses (821,595) 1,301,137 Accrued salaries and other payroll related expenses (133,882) (52,800 Due to related party 931,604 - Due to other schools (23,847) 19,522 Due to NYC Department of Education (255,549) 296,837 Due to NYS Education Department 306,266 (157,768 Deferred rent (724,034) 724,034 Refundable advance (2,574,502) 2,661,755 Deferred revenue - (500	Changes in operating assets and liabilities	, ,		, ,	
Prepaid expenses and other assets 6,663 392,113 Due from related party 79,680 1,521,694 Due from other school (3,792) 16,360 Accounts payable and accrued expenses (821,595) 1,301,137 Accrued salaries and other payroll related expenses (133,882) (52,800 Due to related party 931,604 - Due to other schools (23,847) 19,522 Due to NYC Department of Education (255,549) 296,837 Due to NYS Education Department 306,266 (157,768 Deferred rent (724,034) 724,034 Refundable advance (2,574,502) 2,661,755 Deferred revenue - (500		(1,567,282)		(4,911,083)	
Due from related party 79,680 1,521,694 Due from other school (3,792) 16,360 Accounts payable and accrued expenses (821,595) 1,301,137 Accrued salaries and other payroll related expenses (133,882) (52,800 Due to related party 931,604 - Due to other schools (23,847) 19,522 Due to NYC Department of Education (255,549) 296,837 Due to NYS Education Department 306,266 (157,768 Deferred rent (724,034) 724,034 Refundable advance (2,574,502) 2,661,755 Deferred revenue - (500	Prepaid expenses and other assets			392,113	
Due from other school (3,792) 16,360 Accounts payable and accrued expenses (821,595) 1,301,137 Accrued salaries and other payroll related expenses (133,882) (52,800 Due to related party 931,604 - Due to other schools (23,847) 19,522 Due to NYC Department of Education (255,549) 296,837 Due to NYS Education Department 306,266 (157,768 Deferred rent (724,034) 724,034 Refundable advance (2,574,502) 2,661,755 Deferred revenue - (500		79,680		1,521,694	
Accounts payable and accrued expenses (821,595) 1,301,137 Accrued salaries and other payroll related expenses (133,882) (52,800 Due to related party 931,604 - Due to other schools (23,847) 19,522 Due to NYC Department of Education (255,549) 296,837 Due to NYS Education Department 306,266 (157,768 Deferred rent (724,034) 724,034 Refundable advance (2,574,502) 2,661,755 Deferred revenue - (500	Due from other school	(3,792)		16,360	
Accrued salaries and other payroll related expenses (133,882) (52,800 Due to related party 931,604 - Due to other schools (23,847) 19,522 Due to NYC Department of Education (255,549) 296,837 Due to NYS Education Department 306,266 (157,768 Deferred rent (724,034) 724,034 Refundable advance (2,574,502) 2,661,755 Deferred revenue - (500	Accounts payable and accrued expenses			1,301,137	
Due to related party 931,604 - Due to other schools (23,847) 19,522 Due to NYC Department of Education (255,549) 296,837 Due to NYS Education Department 306,266 (157,768 Deferred rent (724,034) 724,034 Refundable advance (2,574,502) 2,661,755 Deferred revenue - (500				(52,800)	
Due to NYC Department of Education (255,549) 296,837 Due to NYS Education Department 306,266 (157,768 Deferred rent (724,034) 724,034 Refundable advance (2,574,502) 2,661,755 Deferred revenue - (500		931,604		-	
Due to NYS Education Department 306,266 (157,768 Deferred rent (724,034) 724,034 Refundable advance (2,574,502) 2,661,755 Deferred revenue - (500	Due to other schools	(23,847)		19,522	
Due to NYS Education Department 306,266 (157,768 Deferred rent (724,034) 724,034 Refundable advance (2,574,502) 2,661,755 Deferred revenue - (500	Due to NYC Department of Education	(255,549)		296,837	
Deferred rent (724,034) 724,034 Refundable advance (2,574,502) 2,661,755 Deferred revenue - (500				(157,768)	
Refundable advance (2,574,502) 2,661,755 Deferred revenue - (500)				724,034	
Deferred revenue	Refundable advance				
Net cash provided by operating activities 9,963,897 12,798,462	Deferred revenue	 		(500)	
	Net cash provided by operating activities	9,963,897		12,798,462	
Cash flows from investing activities	Cash flows from investing activities				
		(1,087,298)		(1,116,516)	
		,		(3,622,250)	
· · · · · · · · · · · · · · · · · · ·					
Net cash used in investing activities (1,587,298) (4,738,766	Net cash used in investing activities	(1,587,298)		(4,738,766)	
Cash flows from financing activities					
Payments of long-term debt (442,240) (250,957	Payments of long-term debt	(442,240)		(250,957)	
Net increase in cash and restricted cash 7,934,359 7,808,739	Net increase in cash and restricted cash	7,934,359		7,808,739	
Cash and restricted cash, beginning 39,206,358 31,397,619	Cash and restricted cash, beginning	 39,206,358		31,397,619	
Cash and restricted cash, end \$ 47,140,717 \$ 39,206,358	Cash and restricted cash, end	\$ 47,140,717	\$	39,206,358	
Cash paid during the year for interest \$ 6,783 \$ 38,111	Cash paid during the year for interest	\$ 6,783	\$	38,111	
Cumplemental displacate of nancock investing and financing transactions	Cumplemental disclosure of nanocab investing and financing transcript				
Supplemental disclosure of noncash investing and financing transactions Transfer of construction in process to fixed assets \$\frac{\\$43,850}{\}\$\$\$\frac{\\$3,850}{\}\$\$\$\frac{\\$1,219,430}{\}\$\$	· · · · · · · · · · · · · · · · · · ·	\$ 43,850	\$	1,219,430	
Purchase of fixed assets with accounts payable \$ 6,022 \$ -	Purchase of fixed assets with accounts payable	\$ 6,022	\$		
Purchase of construction in process with accounts payable \$\\\$184,295 \\\$137,400	Purchase of construction in process with accounts payable	\$ 184,295	\$	137,400	

See Notes to Financial Statements.

Notes to Financial Statements June 30, 2023

Note 1 - Nature of operations

Achievement First Brooklyn Charter Schools (the "School") focus on strengthening the academic and character skills needed for all students to excel in top-tier colleges, to achieve success in a competitive world, and to serve as the next generation of leaders in their communities. The Board of Regents of the State University of New York ("SUNY") originally granted individual charters to the schools (Achievement First Apollo Charter School, Achievement First Aspire Charter School, Achievement First Brownsville Charter School, Achievement First Bushwick Charter School, Achievement First Crown Heights Charter School, Achievement First East New York Charter School and Achievement First Endeavor Charter School). These charters were valid for a term of five years and renewable upon expiration. Additional charters were subsequently granted to Achievement First Linden Charter School, Achievement First North Brooklyn Charter School, Achievement First Voyager Charter School and Achievement First Legacy Charter School. The supplemental schedules to the financial statements provide additional operating activity by charter. The schools operate under one legal entity. The financial statements reflect the activities of the eleven charter schools for the fiscal year ended June 30, 2023.

The School is exempt from federal income taxes under Section 501(c)(3) of the Internal Revenue Code ("IRC") and under the corresponding provisions of the New York State tax laws. The School's primary source of income is government funding. The School has also been classified as an entity that is not a private foundation within the meaning of Section 509(a) of the IRC and qualifies for deductible contributions as provided in Section 170(b)(1)(A)(ii). Today, the School serves students primarily from low-income households in Brooklyn and Queens, New York.

During the year ended June 30, 2023, the School operated classes for students in K-12. Charters that share space with New York City Department of Education ("NYCDOE") schools are not responsible for rent, utilities, custodial services, or maintenance. Charters that share space with other charter schools or do not share space are responsible for operating occupancy costs.

Note 2 - Summary of significant accounting policies

Basis of presentation

The accompanying financial statements have been prepared on the accrual basis of accounting in accordance with accounting principles generally accepted in the United States of America. Net assets and revenues, expenses, gains and losses are classified based on the existence or absence of donor-imposed restrictions. Accordingly, net assets of the School and changes therein are classified and reported as follows:

Net assets without donor restrictions represent available resources other than donor-restricted contributions. Included in net assets without donor restrictions are funds that may be earmarked for specific purposes.

Board-designated net assets represent net assets established by the Board of Trustees, which represents funds without donor restrictions set aside for future needs of the School. Cash basis operating surpluses, if they exist at year-end, may be used to accumulate the board-designated reserve. Utilization of the reserve may be approved by the Board of Trustees and used for emergency funds in case of an unexpected financial crises, start-up costs for growth needs, facility capital requirements, principal-in-residence salaries and one-time projects which have significant future potential. The reserve balance will be generated from the schools' budgeted per-pupil operating revenue, excluding state and federal nonoperating grants.

Notes to Financial Statements June 30, 2023

Net assets with donor restrictions are subject to donor- (or certain grantor-) imposed restrictions which are temporary in nature, such as those that will be met by the passage of time or other events specified by the donor. Other donor-imposed restrictions are perpetual in nature, where the donor stipulates that resources be maintained in perpetuity.

Statement of cash flows

For purposes of reporting cash flows, the School considers all highly liquid debt instruments purchased with an original maturity of three months or less to be cash equivalents. There were no cash equivalents at June 30, 2023.

Cash and cash equivalents

The following table provides a reconciliation of cash and restricted cash reported within the statement of financial position that sum to the total of the same such amount shown in the statement of cash flows:

	 2023	 2022
Cash Restricted cash	\$ 46,790,717 350,000	\$ 38,856,358 350,000
Total	\$ 47,140,717	\$ 39,206,358

Restricted cash

The School has designated \$350,000 to be set aside for contingency purposes as required by the Board of Trustees of the State University of New York.

Grants and other receivables

Grants receivable represent amounts owed to the School for federal or state funding. Grants receivable that are expected to be collected within one year, and recorded at net realizable value, are \$10,443,859 at June 30, 2023. The School has determined that no allowance for uncollectible accounts for receivables is necessary as of June 30, 2023. Such estimate is based on management's assessments of the creditworthiness of its donors, the aging of its receivables as well as current economic conditions and historical information.

Revenue recognition

The School reports unconditional promises to give as revenue when the promise is received. Conditional promises to give are recognized as revenue when the condition is met. Grants and contributions received are recorded as with or without donor restrictions depending on the existence and/or nature of any donor restrictions. When a restriction expires (that is, when a stipulated time restriction ends or purpose restriction is accomplished), net assets with donor restrictions are reclassified to net assets without donor restrictions and reported in the statement of activities as net assets released from restrictions. Donor-restricted contributions whose conditions and restrictions are met in the same reporting period have been reported as support increasing net assets without donor restrictions in the statement of activities.

Revenue from state and local governments resulting from the School's charter status is based on the number of students enrolled and is recorded when services are performed in accordance with the charter agreement. The School receives a substantial portion of its support and revenue from the NYCDOE. If the charter school laws were modified, reducing or eliminating these revenues, the School's finances could be materially adversely affected.

Notes to Financial Statements June 30, 2023

Donated goods and services

The School occasionally receives contributed goods and services. Such goods and services are only recorded as in-kind contributions at their fair value, provided they meet the criteria for recognition. Such criteria includes contributions of services that (i) create or enhance nonfinancial assets or those that require specialized skills, (ii) are provided by individuals possessing those skills, and (iii) would typically need to be purchased, if not provided by donation, and are recorded at their fair value in the period received.

Contributed services received from Board Members and volunteers are not recorded in the financial statements since these services do not meet the criteria for recognition as contributed services.

The School does not record any in-kind contributions and related costs with respect to dedicated and shared space provided to it by the NYCDOE as the premises are temporary in nature, is excess shared space whereby a fair value cannot be determined and is industry practice.

Property and equipment

Property and equipment are stated at cost. The School has established a threshold for review of expenditures equal to or greater than \$3,000 for potential capitalization as a fixed asset. Property and equipment acquired with certain government contract funds is recorded as an expense pursuant to the terms of the contract in which the government funding source retains ownership of the property. Maintenance and repairs are charged to expense as incurred; major renewals and betterments are capitalized.

Depreciation and amortization are provided on a straight-line basis over the estimated useful lives or lease terms as follows:

Asset	Estimated lives
Leasehold improvements	5 - 20 years
Furniture and fixtures	5 - 8 years
Computers and hardware	3 - 7 years
Equipment	3 - 7 years

Long-lived assets

The School recognizes an impairment loss when the carrying amount of a long-lived asset exceeds its fair value. In the event that facts and circumstance indicate that the carrying amounts of long-lived assets may be impaired, an evaluation of recoverability would be performed. The evaluation process consists of comparing the estimated future undiscounted cash flows associated with the asset to the asset's carrying amount to determine if a write down is required. If the review indicates that the asset will not be recoverable, the carrying value of the asset would be reduced to its estimated realizable value. There was no impairment loss recognized for the year ended June 30, 2023.

Functional allocation of expenses

The statement of functional expenses presents the natural classification detail of expenses by function. Accordingly, certain costs have been allocated among the programs and supporting services benefited based on management's assessment. Health and retirement benefits and payroll taxes are allocated to programs and supporting services based on the percentage of salary expense of the program to total salary expense.

Notes to Financial Statements June 30, 2023

Tax-exempt status

The School is exempt under Section 501(c)(3) of the Internal Revenue Code ("IRC") and is exempt from private foundation status under IRC Section 509(a)(3) and as such is not subject to federal or state income taxes.

Management has analyzed the tax positions taken by the School and has concluded that, as of June 30, 2023, there are no uncertain tax positions taken or expected to be taken that would require recognition of a liability (or asset) or disclosure in the financial statements. The School's federal information returns prior to fiscal year 2020 are closed and management continually evaluates expiring statutes of limitations, audits, proposed settlements, changes in tax law and new authoritative rulings.

If the School has unrelated business income taxes, it will recognize interest and penalties associated with any tax matters as part of the income tax provision and include accrued interest and penalties with the related tax liability in the statements of financial position.

Prior year summarized information

The financial statements include certain prior year summarized comparative information in total, but not by net asset class. Such information does not include sufficient detail to constitute a presentation in conformity with accounting principles generally accepted in the United States of America. Accordingly, such information should be read in conjunction with the financial statements of Achievement First Brooklyn Charter Schools for the year ended June 30, 2022, from which the summarized information was derived.

Use of estimates

The preparation of financial statements in conformity with accounting principles generally accepted in the United States of America requires management to make estimates and assumptions that affect the reported amounts of assets and liabilities and disclosure of contingent assets and liabilities at the date of the financial statements and the reported amounts of revenue and expenses during the reporting period. Actual results could differ from those estimates.

Concentrations of credit risk

The School maintains cash and cash equivalent balances in various financial institutions. Accounts at each institution are insured by the Federal Deposit Insurance Corporation. From time to time, the School's balances may exceed these limits. As of June 30, 2023, the School had uninsured bank balances of \$45,359,125. The School limits its credit risk by selecting financial institutions considered to be highly creditworthy.

Subsequent events

Management has reviewed subsequent events through October 31, 2023, which is the date the financial statements were approved and available for issuance.

Note 3 - New accounting pronouncement

The School adopted Accounting Standards Update 2016-02 (as amended), *Leases* ("Topic 842") on July 1, 2022 ("Adoption Date"). Topic 842 requires lessees to recognize a right-of-use asset and a corresponding lease liability for most leases. The School elected and applied the following practical expedients on the Adoption Date:

 The package of practical expedients permitting the School to not reassess (i) the lease classification of existing leases; (ii) whether existing and expired contracts are or contain leases; and (iii) initial direct costs for existing leases.

Notes to Financial Statements June 30, 2023

The School recognized the following as of the Adoption Date in connection with transitioning to Topic 842:

of July 1, 2022
8,001,712 8,725,746

The adoption of Topic 842 did not have a material impact on the School's change in net assets for the year ended June 30, 2023.

The School presents its right-of-use assets and lease liabilities for operating leases separately on its statement of financial position. See Note 14 regarding the School's right-of-use assets for operating leases and lease liabilities.

Note 4 - Liquidity

The School regularly monitors liquidity required to meet its annual operating needs and other contractual commitments. As of June 30, 2023, the School has financial assets available to meet annual operating needs for the 2024 fiscal year as follows:

Cash Grants and other receivables	\$ 46,790,717 10,443,859
Receivable from related party - revolving lines of credit Due from other school	7,142,270 6,039
Total financial assets	64,382,885
Less Receivable from related party - revolving lines of credit Board-designated reserve	(7,142,270) (7,000,000)
Financial assets available to meet cash needs for general expenditures within one year	\$ 50,240,615

These financial assets are not subject to any grantor or contractual restrictions. The School supports its general operations primarily with Federal and State grants, which are recognized as purpose restrictions are met. The balances due to the NYC Department of Education and NYS Education Department represent advances received that are due back to the State based on the fiscal year reconciliation and do not represent operating expenses.

Note 5 - Receivable from related party - unsecured revolving line of credit

The School has entered into unsecured revolving lines of credit established with entities that are wholly owned by Achievement First, Inc. ("AF"). See Note 9 for the relationship between the School and AF. AF lines bear interest at a fixed rate of 2.6%. Funds are available upon written request. The School may demand repayment of principal and/or accrued interest in part or in full at any time and

Notes to Financial Statements June 30, 2023

such repayments shall be due 45 business days thereafter. Balances on the lines are as follows as of June 30, 2023:

	Credit limit		Amount drawn		
AF Brooklyn HS4, LLC AF Queens ES1, LLC AF Glenmore Avenue, LLC		5,000,000 4,000,000 4,000,000	\$	3,549,327 1,605,693 1,987,250	
	\$	13,000,000	\$	7,142,270	

Note 6 - Concentrations

The School received approximately 83% of its operating revenue, which is subject to specific requirements, from per pupil funding from the NYCDOE during the year ended June 30, 2023.

The School's grants and other receivables consist of 97% from the State of New York as of June 30, 2023.

Note 7 - Property and equipment

The following is a summary of property and equipment at June 30, 2023:

Leasehold improvements Furniture and fixtures	\$ 16,195,658 313,475
Computers and other hardware	48,554
Equipment	1,556,755
	18,114,442
Less accumulated depreciation	 (11,977,565)
	\$ 6,136,877

Depreciation expense was \$1,885,485 for the year ended June 30, 2023.

Note 8 - Lease acquisition costs

The NYCDOE, through the New York State Construction Authority ("NYSCA"), agreed to help finance the development and construction of 510 Waverly Avenue, Brooklyn, New York provided that Civic Builders (the "construction manager") and Achievement First Endeavor Charter School collectively contributed 20% of the costs of the construction.

In December 2012, NYSCA, the landlord, entered into an agreement to lease the building to Civic Builders for a 30-year term. Civic Builders entered into an agreement to sublease the building to AF Waverly LLC. AF is the sole member, which in turn leases the building to the School under the same terms at an annual lease of \$1 plus operating costs. The lease acquisition costs of \$6,792,379 include the costs incurred by Achievement First Endeavor Charter School in meeting their obligation to NYCDOE to fund 20% of the costs of construction; these costs are amortized over the 30-year lease term. Amortization expense for the year ended June 30, 2023 was \$226,412 and accumulated amortization at June 30, 2023 was \$2,926,692. Amortization expense for each of the next five years is \$226,412.

Notes to Financial Statements June 30, 2023

Note 9 - Related party transactions

The School entered into an Academic and Business Services Agreement (the "Agreement") with AF, a not-for-profit organization dedicated to helping start and run charter schools. This Agreement provides management and other administrative support services to the School.

Pursuant to the terms of the Agreement, the School pays a service fee equivalent to 10% of public revenues received by the School during or for that school year. Public revenues include all sources of revenue from a public source, but specifically exclude in-kind contributions such as student transportation, start-up funding, funding for student meals, and funding from competitive public grants. The Agreement automatically renews to coincide with the charter renewals for each school. The Agreement covers services including bookkeeping, facilities acquisition and management, special education delivery support, data analysis management support, and tutoring program support. The School is to pay AF an ancillary services fee that is mutually negotiated by the School and AF. For the year ended June 30, 2023, the School incurred management and ancillary services fees of \$19,289,138, which are included in the accompanying statement of functional expenses. AF is also the recipient of grant funds that are passed through AF to the School. The amount due to AF at June 30, 2023 was \$931,604.

The School received \$348,221 of contributions from AF for the year ended June 30, 2023. See Note 14 for related party leases.

Note 10 - Due from/to other schools

The following amounts were due from/to related schools and consist of the following at June 30, 2023:

Achievement First Providence Charter School	\$ 5,159
Achievement First Bridgeport Academy	(560)
Achievement First Elm City Charter School	 880
	 _
	\$ 5,479

Note 11 - Loans payable

Loans payable to Charter School Growth Fund bear interest at 1% and 3%. The 1% loans are start-up loans and no payments of principal or interest are required until maturity. The 3% loans are improvement loans and require annual payments of principal and interest. Loans mature through June 30, 2023. This loan balance was repaid in full as of June 30, 2023. Interest expense of \$4,672 is included in interest expense on the statement of functional expenses.

The loan payable to Peak Demand Energy is a noninterest-bearing loan. The loan was established to pay for lighting costs related to school renovations. The loan is paid through monthly payments equal to the cost savings, quantified by the reduction in energy usage each month, which is approximately \$2,000 per month. The loan was paid off during fiscal year 2023.

Note 12 - Due to NYC Department of Education and the New York State Education Department

The NYCDOE paid the School per pupil grant funds in six installments, based on estimates from the School. At the end of each year, the NYCDOE reconciles the total amount paid against the full-time-equivalent enrollment for the year and determines if an overpayment or underpayment has been made. As of June 30, 2023, an overpayment totaling \$83,561 had been made; an adjustment for

Notes to Financial Statements June 30, 2023

this amount will be reflected in the third payment from NYCDOE in FY 2024. Additionally, the New York State Education Department informed the School during the year ended June 30, 2018, that an error had been made in the allocation of Title II funds available to districts throughout the State. As a result, \$788,840 was received by the School in excess of the State's recalculated grant allocation. During the year ended June 30, 2023, the final installment of \$157,768 was repaid.

The School discontinued their involvement in the National School Lunch Program as of June 30, 2023. As a result, the School owes the New York State Education Department \$457,456 for unexpended funds. As of June 30, 2023, the School also owes the New York State Education Department \$6,577 for an overpayment of Title I funding.

Note 13 - Contributed nonfinancial assets

For the year ended June 30, 2023, contributed nonfinancial assets recognized within the statement of activities included:

				2023	
	-	Revenue cognized	Utilization in programs/activities	Donor restrictions	Valuation techniques and inputs
Digital learning	\$	268,144	Regular education	None	Donor's purchase cost
Textbooks		173,894	Regular education	None	Donor's purchase cost
Library books		55,592	Regular education	None	Donor's purchase cost

Note 14 - Leases

The School leases buildings and office equipment. All contracts that implicitly or explicitly involve property, plant and equipment are evaluated to determine whether they are or contain a lease.

At lease commencement, the School recognizes a lease liability, which is measured at the present value of future lease payments, and a corresponding right-of-use asset equal to the lease liability, adjusted for prepaid lease costs, initial direct costs and lease incentives. The School has elected and applies the practical expedient available to lessees to combine non-lease components with their related lease components and account for them as a single combined lease component for all its leases. The School remeasures lease liabilities and related right-of-use assets whenever there is a change to the lease term and/or there is a change in the amount of future lease payments, but only when such modification does not qualify to be accounted for as a separate contract.

The School determines an appropriate discount rate to apply when determining the present value of the remaining lease payments for purposes of measuring or remeasuring lease liabilities. As the rate implicit in the lease is generally not readily determinable, the School estimates the risk-free rate as the discount rate. The School's risk-free rate, which is determined at either lease commencement or when a lease liability is remeasured, is the rate on the U.S. government securities over a period commensurate with the lease term.

For accounting purposes, the School's leases commence on the earlier of (i) the date upon which the School obtains control of the underlying asset and (ii) the contractual effective date of a lease. Lease commencement for most of the School's building leases coincides with the contractual effective date. The commencement date for most of the school's office equipment leases coincides with when the School obtains control of the underlying assets. The School's leases generally have minimum base terms with renewal options or fixed terms with early termination options. Such

Notes to Financial Statements June 30, 2023

renewal and early termination options are exercisable at the option of the School and, when exercised, usually provide for rental payments during the extension period at then current market rates or at pre-determined rental amounts. Unless the School determines that it is reasonably certain that the term of a lease will be extended, such as through the exercise of a renewal option or non-exercise of an early termination option, the term of a lease begins at lease commencement and spans for the duration of the minimum non-cancellable contractual term. When the exercise of a renewal option or non-exercise of an early termination option is reasonably certain, the lease term is measured as ending at the end of the renewal period or on the date an early termination may be exercised.

The School includes variable rental payments based on a rate or an index such as the Consumer Price index (CPI) in its measurement of lease payments based on the rate or index in effect at lease commencement. Other types of variable lease payments are expensed as incurred.

Leases involving real estate

Leases of facilities have three-year terms, which terms have been incorporated into our measurement of the related right-of-use assets and lease liabilities. Although most of the real estate leases include one or more options to renew that can extend the contractual terms from one to three years, those renewal options are exercisable solely at the School's discretion and have been excluded from lease term measurements. The real estate leases generally require reimbursement of real estate taxes, common area maintenance, and insurance. The School leases these facilities from two limited liability companies wholly owned by AF. Such leases provide for below market rentals, are cancellable at any time, and do not provide purchase options.

Rental payments on these leases typically provide for fixed minimum payments that increase over the lease term at predetermined amounts.

The School entered into a facility lease with Glenmore Avenue, LLC, a limited liability company wholly owned by AF, which will commence upon substantial completion of the school. Upon commencement, monthly rent payments are \$214,208 and are subject to a 2.6% increase each year. The agreement with Glenmore Avenue, LLC has a term of 30 years and allows the lease to be extended for an additional 19 years if the overlease is extended and requires the School to achieve certain financial covenants upon occupancy of the premises.

Leases involving equipment

Office equipment leases have lease terms that generally range from less than one year to five years and generally do not have renewal options. Rental payments on these leases have fixed payments.

Notes to Financial Statements June 30, 2023

Financial information

The following contains information about the School's right-of-use assets and lease liabilities for its operating leases as of June 30, 2023:

	Statement of Financial Position Classification	Jur	ne 30, 2023
Right-of-use assets Operating leases	Noncurrent assets	\$	5,955,315
Lease liabilities Current			
Operating leases Noncurrent	Current liabilities	\$	4,466,041
Operating leases	Noncurrent liabilities		2,304,911
Total lease liabilities		\$	6,770,952

The components of the School's lease cost for the year ended June 30, 2023 are as follows:

	Statement of Functional Expense Classification	Jui	ne 30, 2023
Operating lease cost, net	D : 1 : 1		
Rent expense	Repairs and maintenance, Office expense	\$	3,803,525
тептехрензе	Office expense	Ψ	3,003,323
Short-term lease expense	Office expense	\$	141,822

The School had elected to apply the short-term practical expedient to its leases. The rental costs of short-term leases are included in office expenses in the statement of activities.

Supplemental cash flow information related to the School's leases for the year ended June 30, 2023 is as follows:

Year ended June 30, 2023	Ope	Operating leases					
Cash paid for amounts included in the measurement of lease liabilities Operating	\$	3,711,926					
Right-of-use assets obtained in exchange for lease liabilities Operating	\$	9,527,943					

Notes to Financial Statements June 30, 2023

The weighted average remaining term and weighted average discount rate for the School's leases are as follows as of June 30, 2023:

Weighted average remaining term (in years) 2.21
Weighted average discount rate 3.01%

(1) The Organization has elected to use a risk-free rate as the discount rate for its leases. The Organization uses rates on U.S. government securities for periods comparable with lease terms as risk-free rates.

The annual maturity analysis of the School's lease liabilities as of June 30, 2023 is as follows:

Calendar year	Оре	erating leases
2024	\$	4,599,601
2025		1,032,315
2026		718,093
2027		544,270
2028		110,026
Total lease payments		7,004,305
Less: Interest		233,353
Present value of lease liability		6,770,952
Less: current portion of lease liabilities		4,466,041
Noncurrent portion of lease liabilities	\$	2,304,911

Note 15 - Agreement for School facilities

The School has entered into verbal agreements with the NYCDOE for dedicated and shared space at a cost of \$1 per year or less. In accordance with industry standards, the fair value of the rent has not been recorded. The School will be responsible for any overtime-related cost for services provided beyond the regular opening hours. For the year ended June 30, 2023, the School incurred no overtime and incurred no permit fees. The School also entered into an Administrative Cost Management Agreement that requires the School to pay Uncommon Crown Heights, LLC for its share of the building costs for the facilities located at 1485 Pacific Street, Brooklyn, New York. The fair value of the rent has not been included in the accompanying financial statements as the agreement is nonbinding, the premises are temporary in nature, is excess shared space whereby a fair value cannot be determined and is industry practice.

Note 16 - Pension plan

Effective September 1, 2006, the School adopted a 403(b) profit sharing plan (the "Plan") which covers most of the employees. The Plan is a defined contribution plan. Employees are eligible to enroll in the Plan upon employment. Those employees who have completed at least one full year of service are also eligible for employer contributions. The Plan provides for the School to contribute up to 4% of an employee's salary, up to a maximum match of \$2,500 per year, per employee. The School contribution is not vested until the employee's third year, when he or she becomes fully

Notes to Financial Statements June 30, 2023

vested. For the year ended June 30, 2023, pension expense for the School was approximately \$1,200,000, which is included in retirement in the accompanying statement of functional expenses.

Note 17 - Risk management

The School is exposed to various risks of loss related to torts; thefts of, damage to and destruction of assets; actions by employees and parents; and natural disasters. The School maintains commercial insurance to protect itself from these risks.

The School entered into contractual relationships with certain governmental funding sources. The governmental agencies may request return of funds as a result of noncompliance by the School, as well as additional funds for the use of facilities. The accompanying financial statements make no provision for the possible disallowance or refund because management does not believe that there are any liabilities to be recorded.

Note 18 - Conditional contribution

AF received a conditional grant commencing April 2020 for expansion and minor repairs, of which they have allocated \$4,629,142 to the School. This grant is expected to cover periods through March 2025. Donor conditions specify that amounts must be spent on expenditures relevant to approved grant purpose. Since this grant represents a conditional promise to give, amounts will not be recognized as contribution revenue until donor conditions are met. For the year ended June 30, 2023, \$109,826 was recorded as revenue related to this grant. The remaining conditional promise to give at June 30, 2023 was \$3,500,607.

During the year ended June 30, 2021, the School received conditional ESSER grants of \$46,311,444. These grants are expected to cover periods through September 2023. Donor conditions specify that amounts must be spent on expenditures relevant to the approved grant purpose. Since these grants represent a conditional promise to give, amounts will not be recognized as contribution revenue until donor conditions are met. Prior to 2023, \$10,093,571 of the conditions were met. During 2023, contribution revenue of \$8,702,195 and \$43 of contributions expired were recorded related to this grant. The remaining conditional promise to give at June 30, 2023 was approximately \$27,500,000.



Supplemental Combining Schedule of Activities by Charter Year Ended June 30, 2023

	Achievement First Apollo	Achievement First Aspire	Achievement First Brownsville	Achievement First Bushwick	Achievement First Crown Heights	Achievement First East New York	Achievement First Endeavor	Achievement First Linden	Achievement First North Brooklyn	Achievement First Voyager	Achievement First Legacy	Total
Operating revenue State and local per pupil operating revenue Federal, state and local grants Special education revenue	\$ 13,656,624 1,390,215 1,247,847	\$ 13,338,916 1,500,839 1,134,000	\$ 17,217,429 1,737,939 1,813,105	\$ 15,620,161 1,804,104 3,156,637	\$ 22,576,262 1,761,408 2,321,370	\$ 19,439,274 1,482,206 1,566,526	\$ 12,737,429 1,736,345 1,441,043	\$ 12,180,448 1,085,994 1,283,991	\$ 14,653,375 1,401,902 1,501,679	\$ 2,787,552 448,524 387,462	\$ 2,554,007 478,906 162,138	\$ 146,761,477 14,828,382 16,015,798
Total operating revenue	16,294,686	15,973,755	20,768,473	20,580,902	26,659,040	22,488,006	15,914,817	14,550,433	17,556,956	3,623,538	3,195,051	177,605,657
Expenses Program services General and administrative Fundraising	12,731,470 1,635,489 	15,174,551 2,665,297 -	17,658,845 2,623,393 6,334	17,326,965 1,871,801	22,096,855 2,954,838 6,333	18,860,552 2,296,168 6,333	13,788,510 1,815,198 	11,476,671 1,691,003	12,896,722 1,606,199 -	3,637,385 647,061	3,801,547 753,407 -	149,450,073 20,559,854 19,000
Total expenses	14,366,959	17,839,848	20,288,572	19,198,766	25,058,026	21,163,053	15,603,708	13,167,674	14,502,921	4,284,446	4,554,954	170,028,927
Surplus (deficit) on school operations from government funding	1,927,727	(1,866,093)	479,901	1,382,136	1,601,014	1,324,953	311,109	1,382,759	3,054,035	(660,908)	(1,359,903)	7,576,730
Support and other revenue Contributions In-kind contributions Interest income Realized and unrealized gains on	- 29,776 56,559	- 60,230 176,938	65,193 71,105 84,838	77 63,351 56,741	98,516 68,826 84,838	184,511 71,919 84,838	32,503 56,559	50 23,433 108,227	58,540 56,559	25 13,007 28,279	- 4,940 65,714	348,372 497,630 860,090
investments Other revenue Loss on sale of assets	24,665 33,340 -	36,998 568,935 (41,593)	36,998 92,577 -	24,665 72,554 (923)	36,998 339,779 -	36,998 113,627 -	24,665 119,691 -	24,665 44,934 (1,967)	24,665 61,188 (3,571)	12,333 37,529 -	12,333 770,552 -	295,983 2,254,706 (48054)
Total support and other revenue	144,340	801,508	350,711	216,465	628,957	491,893	233,418	199,342	197,381	91,173	853,539	4,208,727
Change in net assets	2,072,067	(1,064,585)	830,612	1,598,601	2,229,971	1,816,846	544,527	1,582,101	3,251,416	(569,735)	(506,364)	11,785,457
Net assets, beginning	12,559,375	6,903,973	6,174,873	6,405,441	5,508,134	4,393,918	6,247,893	6,891,542	8,946,303	(4,188,800)	(1,413,657)	58,428,995
Net assets, end	\$ 14,631,442	\$ 5,839,388	\$ 7,005,485	\$ 8,004,042	\$ 7,738,105	\$ 6,210,764	\$ 6,792,420	\$ 8,473,643	\$ 12,197,719	\$ (4,758,535)	\$ (1,920,021)	\$ 70,214,452

Supplemental Schedule of Functional Expenses - Apollo Year Ended June 30, 2023 (With Comparative Totals for 2022)

	Program services												
	Regul educat			Special lucation	To	otal program services	_	Seneral and ministrative	Fundraising		2023 Total		 2022 Total
Personnel services costs Administrative staff personnel Instructional personnel	\$ 	- 77,260	\$	- 599,417	\$	- 7,876,677	\$	1,159,099 -	\$	- -	\$	1,159,099 7,876,677	\$ 1,159,530 7,635,985
Total personnel services costs	7,27	77,260		599,417		7,876,677		1,159,099		-		9,035,776	8,795,515
Fringe benefits and payroll taxes Retirement Management company fees Accounting/audit services Other purchased/professional/ consulting services Repairs and maintenance Insurance Utilities Supplies/materials Equipment/furnishings Staff development Marketing/recruitment Technology Food service	10 1,55 3 4 30 6 12 1 43	31,233 39,131 55,865 - 38,516 46,701 1,616 39,757 68,064 24,258 11,276 30,682 60,553		97,296 8,989 106,534 - 2,642 3,172 3,847 133 25,514 5,606 10,235 929 35,475 4,988		1,278,529 118,120 1,662,399 - 2,642 41,688 50,548 1,749 335,271 73,670 134,493 12,205 466,157 65,541		188,143 17,382 87,495 13,638 9,575 6,135 7,438 257 - 10,841 9,680 - 11,685		- - - - - - - - -		1,466,672 135,502 1,749,894 13,638 12,217 47,823 57,986 2,006 335,271 84,511 144,173 12,205 477,842 65,541	1,390,513 133,441 1,742,849 14,264 16,637 73,999 46,167 2,783 321,487 75,324 85,262 38,954 536,544 49,539
Student services Office expense Depreciation and amortization Other Parental activities	18 25 6 4	39,046 52,935 59,498 46,050 7,696		15,571 20,834 5,724 3,793 634		204,617 273,769 75,222 49,843 8,330		84,645 18,805 10,671		- - - - - -		204,617 358,414 94,027 60,514 8,330	 218,450 453,778 91,129 66,167 3,930
	\$ 11,78	30,137	\$	951,333	\$	12,731,470	\$	1,635,489	\$	-	\$	14,366,959	\$ 14,156,732

Supplemental Schedule of Functional Expenses - Aspire Year Ended June 30, 2023 (With Comparative Totals for 2022)

		Program services					
	Regular education	Special education	Total program services	General and administrative	Fundraising	2023 Total	2022 Total
Personnel services costs Administrative staff personnel Instructional personnel	\$ - 7,202,837	\$ - 1,047,835	\$ - 8,250,672	\$ 1,707,944 	\$ - -	\$ 1,707,944 8,250,672	\$ 1,604,303 8,357,115
Total personnel services costs	7,202,837	1,047,835	8,250,672	1,707,944	-	9,958,616	9,961,418
Fringe benefits and payroll taxes Retirement Management company fees Accounting/audit services Other purchased/professional/	1,116,128 76,725 1,533,551	162,369 11,162 183,650	1,278,497 87,887 1,717,201	264,657 18,193 90,379 20,457	- - - -	1,543,154 106,080 1,807,580 20,457	1,524,882 125,693 1,884,975 21,396
consulting services Repairs and maintenance Insurance	- 1,323,651 49,002	19,767 192,559 7,128	19,767 1,516,210 56,130	15,150 313,866 11,619	- - -	34,917 1,830,076 67,749	33,173 1,500,149 57,331
Utilities Supplies/materials Equipment/furnishings	14,417 371,454 97,970	2,097 54,037 14,252	16,514 425,491 112,222	3,419 - 23,231	- - -	19,933 425,491 135,453	15,108 422,935 406,873
Staff development Marketing/recruitment Technology Food service	158,882 23,459 564,294 37,078	23,114 3,413 82,092 5,394	181,996 26,872 646,386 42,472	14,436 - 20,530	- - -	196,432 26,872 666,916 42,472	144,336 45,173 721,156 37,544
Student services Office expense Depreciation and amortization	148,802 296,313 193,446	21,647 43,106 28,142	170,449 339,419 221,588	91,136 55,397	- -	170,449 430,555 276,985	124,474 573,099 305,954
Other Parental activities Interest expense	50,762 5,789	7,385 842	58,147 6,631	13,883 - 1,000	- -	72,030 6,631 1,000	66,140 2,468 1,345
Total expenses	\$ 13,264,560	\$ 1,909,991	\$ 15,174,551	\$ 2,665,297	\$ -	\$ 17,839,848	\$ 17,975,622

Supplemental Schedule of Functional Expenses - Brownsville Year Ended June 30, 2023 (With Comparative Totals for 2022)

	Program services												
		Regular education		Special education		otal program services	General and deministrative	Fundraising		2023 Total		2022 Total	
Personnel services costs Administrative staff personnel Instructional personnel	\$	- 9,793,811	\$	- 1,346,549	\$	- 11,140,360	\$ 1,870,644	\$	- -	\$	1,870,644 11,140,360	\$	1,596,699 11,376,379
Total personnel services costs		9,793,811		1,346,549		11,140,360	1,870,644		-		13,011,004		12,973,078
Fringe benefits and payroll taxes		1,490,333		204,190		1,694,523	285,020		_		1,979,543		2,054,722
Retirement		102,184		14,000		116,184	19,425		-		135,609		150,754
Management company fees		1,934,870		219,227		2,154,097	113,707		6,334		2,274,138		2,373,377
Accounting/audit services		-		-		-	20,457		-		20,457		21,396
Other purchased/professional/													
consulting services		-		64,486		64,486	16,343		-		80,829		52,156
Repairs and maintenance		27,566		3,777		31,343	6,989		-		38,332		37,219
Insurance		59,332		8,129		67,461	11,359		-		78,820		62,343
Utilities		20,250		2,774		23,024	3,785		-		26,809		22,313
Supplies/materials		332,167		45,510		377,677	-		-		377,677		334,440
Equipment/furnishings		97,789		13,399		111,188	18,754		-		129,942		174,436
Staff development		105,968		14,518		120,486	12,412		-		132,898		104,079
Marketing/recruitment		16,614		2,277		18,891	-		-		18,891		38,673
Technology		532,241		72,921		605,162	14,461		-		619,623		755,757
Food service		21,322		2,921		24,243	-		-		24,243		653,236
Student services		216,600		29,677		246,277	-		-		246,277		313,550
Office expense		385,057		52,757		437,814	125,761		-		563,575		707,645
Depreciation and amortization		314,327		43,066		357,393	89,348		-		446,741		512,387
Other		59,625		8,167		67,792	14,928		-		82,720		85,061
Parental activities		390		54_		444	 -		-		444		2,919
Total expenses	\$	15,510,446	\$	2,148,399	\$	17,658,845	\$ 2,623,393	\$	6,334	\$	20,288,572	\$	21,429,541

Supplemental Schedule of Functional Expenses - Bushwick Year Ended June 30, 2023 (With Comparative Totals for 2022)

		Program services					
	Regular education	Special education	Total program services	General and administrative	Fundraising	2023 Total	2022 Total
Personnel services costs Administrative staff personnel Instructional personnel	\$ - 9,535,971	\$ - 1,306,520	\$ - 10,842,491	\$ 1,324,375 	\$ - -	\$ 1,324,375 10,842,491	\$ 1,427,745 10,971,196
Total personnel services costs	9,535,971	1,306,520	10,842,491	1,324,375	-	12,166,866	12,398,941
Fringe benefits and payroll taxes Retirement Management company fees Accounting/audit services	1,496,686 124,397 1,836,045	205,060 17,043 207,351	1,701,746 141,440 2,043,396	208,163 18,018 107,547 13,638	- - - -	1,909,909 159,458 2,150,943 13,638	1,978,179 179,865 2,080,846 14,264
Other purchased/professional/ consulting services Repairs and maintenance Insurance	54 38,074 45,380	19,878 5,217 6,217	19,932 43,291 51,597	21,178 3,341 6,072	- - -	41,110 46,632 57,669	32,903 37,375 49,027
Utilities Supplies/materials Equipment/furnishings Staff development	5,258 270,819 68,958 139,651	721 37,105 9,448 19,132	5,979 307,924 78,406 158,783	610 - 5,865 14,719	- - -	6,589 307,924 84,271 173,502	12,107 509,106 151,815 90,178
Marketing/recruitment Technology Food service	14,862 513,271 449,039	2,037 70,321 61,522	16,899 583,592 510,561	10,363	- - -	16,899 593,955 510,561	38,673 651,800 360,613
Student services Office expense Depreciation and amortization Other	211,778 325,241 81,426 46,286	29,016 44,561 11,156 6,341	240,794 369,802 92,582 52,627	- 104,685 23,145 10,082	- - -	240,794 474,487 115,727 62,709	221,441 772,502 80,156 68,717
Parental activities	57,276	7,847	65,123			65,123	47,175
Total expenses	\$ 15,260,472	\$ 2,066,493	\$ 17,326,965	\$ 1,871,801	\$ -	\$ 19,198,766	\$ 19,775,683

Supplemental Schedule of Functional Expenses - Crown Heights Year Ended June 30, 2023 (With Comparative Totals for 2022)

	Program services						
	Regular education	Special education	Total program services	General and administrative	Fundraising	2023 Total	2022 Total
Personnel services costs Administrative staff personnel Instructional personnel	\$ - 11,729,999	\$ - 1,607,123	\$ - 13,337,122	\$ 2,036,375	\$ - -	\$ 2,036,375 13,337,122	\$ 2,040,848 12,909,817
Total personnel services costs	11,729,999	1,607,123	13,337,122	2,036,375	-	15,373,497	14,950,665
Fringe benefits and payroll taxes Retirement Management company fees Accounting/audit services	1,795,751 142,669 2,442,168	246,035 19,547 276,518	2,041,786 162,216 2,718,686	311,750 24,768 143,422 20,457	- - 6,333 -	2,353,536 186,984 2,868,441 20,457	2,417,156 185,331 2,764,122 21,396
Other purchased/professional/ consulting services Repairs and maintenance	- 67,108	6,269 9,194	6,269 76,302	15,150 11,650	-	21,419 87,952	36,768 65,052
Insurance Utilities Supplies/materials	113,266 1,028,729 361,037	15,519 140,946 49,466	128,785 1,169,675 410,503	19,664 178,591 -	- - -	148,449 1,348,266 410,503	126,144 1,196,839 349,917
Equipment/furnishings Staff development Marketing/recruitment	65,694 145,436 16,619	9,001 19,926 2,277	74,695 165,362 18,896	11,405 14,570 -	- - -	86,100 179,932 18,896	176,880 154,490 38,673
Technology Food service Student services	648,648 52,438 408,773	88,872 7,184 56,006	737,520 59,622 464,779	16,396 - -	- - -	753,916 59,622 464,779	809,031 29,226 356,107
Office expense Depreciation and amortization Other	363,226 24,825 66,662	49,765 3,401 9,133	412,991 28,226 75,795	127,905 7,056 15,679	- - -	540,896 35,282 91,474	727,144 31,208 99,761
Parental activities Total expenses	6,706 \$ 19,479,754	919 \$ 2,617,101	7,625 \$ 22,096,855	\$ 2,954,838	\$ 6,333	7,625 \$ 25,058,026	5,943 \$ 24,541,853

Supplemental Schedule of Functional Expenses - East New York Year Ended June 30, 2023 (With Comparative Totals for 2022)

	Program services						
	Regular education	Special education	Total program services	General and administrative	Fundraising	2023 Total	2022 Total
Personnel services costs Administrative staff personnel	\$ -	\$ -	\$ -	\$ 1,653,063	\$ -	\$ 1,653,063	\$ 1,760,370
Instructional personnel	10,351,836	1,423,857	11,775,693			11,775,693	11,860,594
Total personnel services costs	10,351,836	1,423,857	11,775,693	1,653,063	-	13,428,756	13,620,964
Fringe benefits and payroll taxes	1,670,323	228,850	1,899,173	266,604	-	2,165,777	2,188,938
Retirement	147,059	20,148	167,207	23,472	-	190,679	196,509
Management company fees	2,105,886	238,540	2,344,426	123,724	6,333	2,474,483	2,445,994
Accounting/audit services	-	-	-	20,457	-	20,457	21,396
Other purchased/professional/							
consulting services	-	222,117	222,117	15,150	-	237,267	160,606
Repairs and maintenance	71,862	9,846	81,708	11,470	-	93,178	62,409
Insurance	58,131	7,964	66,095	9,278	_	75,373	63,443
Utilities	10,272	1,407	11,679	1,639	_	13,318	19,877
Supplies/materials	357,090	48,925	406,015	-	-	406,015	414,288
Equipment/furnishings	67,798	9,289	77,087	10,821	-	87,908	115,205
Staff development	85,521	11,717	97,238	9,700	_	106,938	91,427
Marketing/recruitment	16,652	2,282	18,934	-	_	18,934	39,673
Technology	573,235	78,539	651,774	21,081	_	672,855	801,674
Food service	20,125	2,757	22,882	-	-	22,882	251,697
Student services	451,225	61,822	513,047	-	-	513,047	449,458
Office expense	294,578	40,360	334,938	90,048	-	424,986	632,463
Depreciation and amortization	92,820	12,717	105,537	26,384	-	131,921	142,250
Other	54,488	7,465	61,953	13,277	-	75,230	77,945
Parental activities	2,682	367	3,049			3,049	
Total expenses	\$ 16,431,583	\$ 2,428,969	\$ 18,860,552	\$ 2,296,168	\$ 6,333	\$ 21,163,053	\$ 21,796,216

Supplemental Schedule of Functional Expenses - Endeavor Year Ended June 30, 2023 (With Comparative Totals for 2022)

	Program services								
	Regular education	Special education	T	otal program services	Seneral and Iministrative	Fur	draising	 2023 Total	 2022 Total
Personnel services costs Administrative staff personnel Instructional personnel	\$ - 6,173,708	\$ - 845,85	\$ 58	- 7,019,566	\$ 1,113,547 -	\$	- -	\$ 1,113,547 7,019,566	\$ 1,094,124 7,740,650
Total personnel services costs	6,173,708	845,85	58	7,019,566	1,113,547		-	8,133,113	8,834,774
Fringe benefits and payroll taxes Retirement	1,004,048 68,953	137,56 9,44	17	1,141,612 78,400	181,099 12,437		-	1,322,711 90,837	1,407,955 127,503
Management company fees Accounting/audit services Other purchased/professional/	1,426,436 -	161,09 -	92	1,587,528 -	83,554 13,638		-	1,671,082 13,638	1,720,134 14,264
consulting services Repairs and maintenance	133,163 608,274	27,75 83,33	39	160,913 691,613	35,358 109,714		- -	196,271 801,327	223,072 592,013
Insurance Utilities Supplies/materials	110,572 160,211 203,970	15,15 21,95 27,94	50	125,722 182,161 231,916	19,944 28,897		-	145,666 211,058 231,916	135,048 321,391 209,052
Equipment/furnishings Staff development	37,860 94,761	5,18 12,98	37	43,047 107,745	6,829 10,282		- - -	49,876 118,027	46,100 91,359
Marketing/recruitment Technology	11,977 367,891	1,64 50,40	12	13,619 418,295	9,399		-	13,619 427,694	38,673 463,045
Food service Student services	851,667 283,810	116,68 38,88		968,354 322,695	- -		- -	968,354 322,695	622,452 200,530
Office expense Depreciation and amortization	236,010 308,814	32,33 42,31	0	268,346 351,124	86,047 87,781		- -	354,393 438,905	559,382 434,127
Other Parental activities	64,781 1,933	8,87 26		73,656 2,198	 16,672 -		- -	 90,328 2,198	53,911 -
Total expenses	\$ 12,148,839	\$ 1,639,67	<u>′1 \$</u>	13,788,510	\$ 1,815,198	\$	-	\$ 15,603,708	\$ 16,094,785

Supplemental Schedule of Functional Expenses - Linden Year Ended June 30, 2023 (With Comparative Totals for 2022)

	Program services						
	Regular education	Special education	Total program services	General and administrative	Fundraising	2023 Total	2022 Total
Personnel services costs Administrative staff personnel Instructional personnel	\$ - 5,980,872	\$ - 900,247	\$ - 6,881,119	\$ 1,182,943 	\$ - -	\$ 1,182,943 6,881,119	\$ 1,152,761 6,784,729
Total personnel services costs	5,980,872	900,247	6,881,119	1,182,943	-	8,064,062	7,937,490
Fringe benefits and payroll taxes Retirement	951,007 49,901	130,297 6,837	1,081,304 56,738	185,889 9,754	<u>-</u>	1,267,193 66,492	1,285,454 83,611
Management company fees Accounting/audit services	1,364,281	154,073	1,518,354	79,913 13,638	- -	1,598,267 13,638	1,661,788 14,264
Other purchased/professional/ consulting services	<u>-</u>	11,904	11,904	11,201	_	23,105	22,344
Repairs and maintenance Insurance	84,667 36,088	11,600 4,944	96,267 41,032	16,549 7,054	-	112,816 48,086	72,850 44,951
Utilities Supplies/materials	10,040 259,297	1,375 35,526	11,415 294,823	1,962 -		13,377 294,823	7,948 311,470
Equipment/furnishings Staff development	147,257 96,433	20,176 13,213	167,433 109,646	28,784 9,646	- -	196,217 119,292	201,881 68,792
Marketing/recruitment Technology Food service	38,255 388,203 12,309	5,241 53,188 1,687	43,496 441,391 13,996	16,727	-	43,496 458,118 13,996	50,859 559,525 15,137
Student services Office expense	207,128 256,109	28,379 35,089	235,507 291,198	- - 85,293	- - -	235,507 376,491	140,786 425,006
Depreciation and amortization Other	103,414 43,848	14,169 6,007	117,583 49,855	29,396 11,254	-	146,979 61,109	240,248 54,837
Parental activities Interest expense	11,970	1,640	13,610	1,000	<u>-</u>	13,610 1,000	392 1,186
Total expenses	\$ 10,041,079	\$ 1,435,592	\$ 11,476,671	\$ 1,691,003	\$ -	\$ 13,167,674	\$ 13,200,819

Supplemental Schedule of Functional Expenses - North Brooklyn Year Ended June 30, 2023 (With Comparative Totals for 2022)

	Program services												
	Regular	S	Special	To	otal program	G	General and						
	education	ed	ucation		services	ad	Iministrative	Fu	ndraising	:	2023 Total	:	2022 Total
Personnel services costs	•	•		•		•	4 444 407	•		•	4 444 407	•	4 400 040
Administrative staff personnel	\$ -	\$	-	\$		\$	1,111,427	\$	-	\$	1,111,427	\$	1,130,648
Instructional personnel	6,581,541		901,734		7,483,275						7,483,275		7,737,802
Total personnel services costs	6,581,541		901,734		7,483,275		1,111,427		-		8,594,702		8,868,450
Fringe benefits and payroll taxes	1,037,697		142,174		1,179,871		175,236		_		1,355,107		1,427,529
Retirement	62,264		8,531		70,795		10,515		_		81,310		109,332
Management company fees	1,598,134		180,483		1,778,617		93,611		_		1,872,228		1,826,159
Accounting/audit services	-		<i>-</i>		-		13,638		_		13,638		14,264
Other purchased/professional/													
consulting services	_		6,271		6,271		10,607		_		16,878		17,016
Repairs and maintenance	149,339		20,461		169,800		25,219		_		195,019		30,182
Insurance	42,267		5,791		48,058		7,138		-		55,196		44,927
Utilities	7,398		1,014		8,412		1,249		-		9,661		11,520
Supplies/materials	282,465		38,701		321,166		-		-		321,166		391,507
Equipment/furnishings	71,991		9,863		81,854		12,157		-		94,011		161,683
Staff development	108,383		14,850		123,233		11,917		-		135,150		127,327
Marketing/recruitment	11,943		1,636		13,579		-		-		13,579		38,811
Technology	411,427		56,371		467,798		9,074		-		476,872		527,234
Food service	448,199		61,408		509,607		-		-		509,607		660,465
Student services	118,651		16,256		134,907		-		-		134,907		104,470
Office expense	224,278		30,728		255,006		75,636		-		330,642		444,009
Depreciation and amortization	139,802		19,154		158,956		39,739		-		198,695		190,410
Other	34,555		4,735		39,290		8,036		-		47,326		49,709
Parental activities	40,657		5,570		46,227		-		-		46,227		35,141
Interest expense	-	_			-		1,000				1,000		1,000
Total expenses	\$ 11,370,991	\$	1,525,731	\$	12,896,722	\$	1,606,199	\$	-	\$	14,502,921	\$	15,081,145

Supplemental Schedule of Functional Expenses - Voyager Year Ended June 30, 2023 (With Comparative Totals for 2022)

		Program services					
	Regular education	Special education	Total program services	General and administrative	Fundraising	2023 Total	2022 Total
Personnel services costs Administrative staff personnel Instructional personnel	\$ - 1,844,382	\$ - 252,939	\$ - 2,097,321	\$ 458,337 	\$ - -	\$ 458,337 2,097,321	\$ 351,911 2,342,145
Total personnel services costs	1,844,382	252,939	2,097,321	458,337	-	2,555,658	2,694,056
Fringe benefits and payroll taxes Retirement Management company fees Accounting/audit services	285,300 23,989 369,874 -	39,089 3,287 41,771 -	324,389 27,276 411,645 -	70,890 5,961 21,666 6,819	- - - -	395,279 33,237 433,311 6,819	434,362 43,146 457,115 7,132
Other purchased/professional/ consulting services Repairs and maintenance Insurance	900 12,655 9,361	4,094 1,734 1,283	4,994 14,389 10,644	5,649 3,144 2,326	- - -	10,643 17,533 12,970	11,776 5,539 11,703
Utilities Supplies/materials Equipment/furnishings Staff development	380 69,399 27,242 9,792	52 9,508 3,732 1,342	432 78,907 30,974 11,134	95 - 6,769 1,895	- - -	527 78,907 37,743 13,029	4,357 84,983 13,824 41,271
Marketing/recruitment Technology Food service	8,652 130,601 181,501	1,185 17,894 24,867	9,837 148,495 206,368	10,238	- - -	9,837 158,733 206,368	45,450 169,267 136,533
Student services Office expense Depreciation and amortization Other	62,356 75,115 66,675 19,201	8,543 10,292 9,135 2,631	70,899 85,407 75,810 21,832	27,394 18,953 5,253	- - -	70,899 112,801 94,763 27,085	39,340 171,180 171,363 16,059
Parental activities Interest expense	5,833	799 	6,632	1,672		6,632 1,672	1,000
Total expenses	\$ 3,203,208	\$ 434,177	\$ 3,637,385	\$ 647,061	\$ -	\$ 4,284,446	\$ 4,559,456

Supplemental Schedule of Functional Expenses - Legacy Year Ended June 30, 2023 (With Comparative Totals for 2022)

		Program services					
	Regular education	Special education	Total program services	General and administrative	Fundraising	2023 Total	2022 Total
Personnel services costs Administrative staff personnel Instructional personnel	\$ - 1,401,712	\$ - 207,261	\$ - 1,608,973	\$ 366,935 -	\$ -	\$ 366,935 1,608,973	\$ 272,527 894,375
Total personnel services costs	1,401,712	207,261	1,608,973	366,935	-	1,975,908	1,166,902
Fringe benefits and payroll taxes Retirement Management company fees	213,222 8,555 324,765	29,214 1,172 36,677	242,436 9,727 361,442	55,289 2,218 19,023	- - -	297,725 11,945 380,465	186,503 6,696 267,216
Accounting/audit services Other purchased/professional/ consulting services	-	- 595	- 595	6,817 5,425	-	6,817 6,020	7,132 13,327
Repairs and maintenance Insurance	884,376 11,326	121,168 1,552	1,005,544 12,878	229,320 2,937	- - -	1,234,864 15,815	1,232,114 10,099
Utilities Supplies/materials	126 110,580	17 15,151	143 125,731	32	<u>-</u>	175 125,731	621 166,489
Equipment/furnishings Staff development	17,981 24,926	2,464 3,416	20,445 28,342	4,663 5,052	- -	25,108 33,394	145,104 30,171
Marketing/recruitment Technology	5,077 106,316	696 14,566	5,773 120,882	- 884	- -	5,773 121,766 9,977	39,485 193,882
Food service Student services Office expense	8,775 26,213 75,340	1,202 3,591 10,322	9,977 29,804 85,662	- - 23,477	- -	29,804 109,139	13,169 269,940 162,522
Depreciation and amortization Other	92,786 17,870	12,712 2,448	105,498 20,318	26,374 4,961	- -	131,872 25,279	109,894 10,054
Parental activities	6,488	889	7,377			7,377	5,976
Total expenses	\$ 3,336,434	\$ 465,113	\$ 3,801,547	\$ 753,407	\$ -	\$ 4,554,954	\$ 4,037,296



Independent Auditor's Report on Internal Control over Financial Reporting and on Compliance and Other Matters Based on an Audit of Financial Statements

Performed in Accordance with Government Auditing Standards

To the Board of Trustees
Achievement First Brooklyn Charter Schools

We have audited in accordance with auditing standards generally accepted in the United States of America and the standards applicable to financial audits contained in *Government Auditing Standards*, issued by the Comptroller General of the United States, the financial statements of Achievement First Brooklyn Charter Schools, which comprise the statement of financial position as of June 30, 2023, and the related statements of activities and changes in net assets, functional expenses, and cash flows for the year then ended, and the related notes to the financial statements and have issued our report thereon dated October 31, 2023.

Internal Control over Financial Reporting

In planning and performing our audit of the financial statements, we considered Achievement First Brooklyn Charter Schools' internal control over financial reporting ("internal control") as a basis for designing procedures that are appropriate in the circumstances for the purpose of expressing our opinion on the financial statements, but not for the purpose of expressing an opinion on the effectiveness of Achievement First Brooklyn Charter Schools' internal control. Accordingly, we do not express an opinion on the effectiveness of Achievement First Brooklyn Charter Schools' internal control.

A deficiency in internal control exists when the design or operation of a control does not allow management or employees, in the normal course of performing their assigned functions, to prevent, or detect and correct, misstatements on a timely basis. A material weakness is a deficiency, or a combination of deficiencies, in internal control, such that there is a reasonable possibility that a material misstatement of the entity's financial statements will not be prevented, or detected and corrected on a timely basis. A significant deficiency is a deficiency, or a combination of deficiencies, in internal control that is less severe than a material weakness, yet important enough to merit attention by those charged with governance.

Our consideration of internal control was for the limited purpose described in the first paragraph of this section and was not designed to identify all deficiencies in internal control that might be material weaknesses or significant deficiencies and therefore, material weaknesses or significant deficiencies may exist that were not identified. Given these limitations, during our audit we did not identify any deficiencies in internal control that we consider to be material weaknesses. We did identify a deficiency in internal control, described in the accompanying schedule of findings and questioned costs as item 2023-001 that we consider to be a significant deficiency.



Compliance and Other Matters

As part of obtaining reasonable assurance about whether Achievement First Brooklyn Charter Schools' financial statements are free from material misstatement, we performed tests of its compliance with certain provisions of laws, regulations, contracts, and grant agreements, noncompliance with which could have a direct and material effect on the financial statements. However, providing an opinion on compliance with those provisions was not an objective of our audit and, accordingly, we do not express such an opinion. The results of our tests disclosed an instance of noncompliance or other matters that are required to be reported under *Government Auditing Standards* and which are described in the accompanying schedule of findings and questioned costs as item 2023-001.

Achievement First Brooklyn Charter Schools' Response to Findings

Achievement First Brooklyn Charter Schools' response to the findings identified in our audit is described in the accompanying schedule of findings and questioned costs. Achievement First Brooklyn Charter Schools' response was not subjected to the auditing procedures applied in the audit of the financial statements and, accordingly, we express no opinion on it.

Purpose of this Report

The purpose of this report is solely to describe the scope of our testing of internal control and compliance and the results of that testing, and not to provide an opinion on the effectiveness of the entity's internal control or on compliance. This report is an integral part of an audit performed in accordance with *Government Auditing Standards* in considering the entity's internal control and compliance. Accordingly, this communication is not suitable for any other purpose.

Hartford, Connecticut October 31, 2023



Independent Auditor's Report on Compliance for Each Major Federal Program and Report on Internal Control over Compliance Required by the Uniform Guidance

To the Board of Trustees
Achievement First Brooklyn Charter Schools

Report on Compliance for Each Major Federal Program

Opinion on Each Major Federal Program

We have audited Achievement First Brooklyn Charter Schools' compliance with the types of compliance requirements identified as subject to audit in the OMB *Compliance Supplement* that could have a direct and material effect on each of Achievement First Brooklyn Charter Schools' major federal programs for the year ended June 30, 2023. Achievement First Brooklyn Charter Schools' major federal programs are identified in the summary of auditor's results section of the accompanying schedule of findings and questioned costs.

In our opinion, Achievement First Brooklyn Charter Schools complied, in all material respects, with the compliance requirements referred to above that could have a direct and material effect on each of its major federal programs for the year ended June 30, 2023.

Basis for Opinion on Each Major Federal Program

We conducted our audit of compliance in accordance with auditing standards generally accepted in the United States of America ("GAAS"); the standards applicable to financial audits contained in Government Auditing Standards issued by the Comptroller General of the United States ("Government Auditing Standards"); and the audit requirements of Title 2 U.S. Code of Federal Regulations Part 200, Uniform Administrative Requirements, Cost Principles, and Audit Requirements for Federal Awards ("Uniform Guidance"). Our responsibilities under those standards and the Uniform Guidance are further described in the Auditor's Responsibilities for the Audit of Compliance section of our report.

We are required to be independent of Achievement First Brooklyn Charter Schools and to meet our other ethical responsibilities, in accordance with relevant ethical requirements relating to our audit. We believe that the audit evidence we have obtained is sufficient and appropriate to provide a basis for our opinion on compliance for each major federal program. Our audit does not provide a legal determination of Achievement First Brooklyn Charter Schools' compliance with the compliance requirements referred to above.

Responsibilities of Management for Compliance

Management is responsible for compliance with the requirements referred to above and for the design, implementation, and maintenance of effective internal control over compliance with the requirements of laws, statutes, regulations, rules and provisions of contracts or grant agreements applicable to Achievement First Brooklyn Charter Schools' federal programs.



Auditor's Responsibilities for the Audit of Compliance

Our objectives are to obtain reasonable assurance about whether material noncompliance with the compliance requirements referred to above occurred, whether due to fraud or error, and express an opinion on Achievement First Brooklyn Charter Schools' compliance based on our audit. Reasonable assurance is a high level of assurance but is not absolute assurance and therefore is not a guarantee that an audit conducted in accordance with GAAS, *Government Auditing Standards*, and the Uniform Guidance will always detect material noncompliance when it exists. The risk of not detecting material noncompliance resulting from fraud is higher than for that resulting from error, as fraud may involve collusion, forgery, intentional omissions, misrepresentations, or the override of internal control. Noncompliance with the compliance requirements referred to above is considered material if there is a substantial likelihood that, individually or in the aggregate, it would influence the judgment made by a reasonable user of the report on compliance about Achievement First Brooklyn Charter Schools' compliance with the requirements of each major federal program as a whole.

In performing an audit in accordance with *GAAS*, *Government Auditing Standards*, and the Uniform Guidance, we:

- Exercise professional judgment and maintain professional skepticism throughout the audit.
- Identify and assess the risks of material noncompliance, whether due to fraud or error, and
 design and perform audit procedures responsive to those risks. Such procedures include
 examining, on a test basis, evidence regarding Achievement First Brooklyn Charter Schools'
 compliance with the compliance requirements referred to above and performing such other
 procedures as we considered necessary in the circumstances.
- Obtain an understanding of Achievement First Brooklyn Charter Schools' internal control over compliance relevant to the audit in order to design audit procedures that are appropriate in the circumstances and to test and report on internal control over compliance in accordance with the Uniform Guidance, but not for the purpose of expressing an opinion on the effectiveness of Achievement First Brooklyn Charter Schools' internal control over compliance. Accordingly, no such opinion is expressed.

We are required to communicate with those charged with governance regarding, among other matters, the planned scope and timing of the audit and any significant deficiencies and material weaknesses in internal control over compliance that we identified during the audit.

Other Matters

The results of our auditing procedures disclosed an instance of noncompliance which is required to be reported in accordance with the Uniform Guidance and which is described in the accompanying schedule of findings and questioned costs as item 2023-002. Our opinion on each major federal program is not modified with respect to this matter. *Government Auditing Standards* requires the auditor to perform limited procedures on Achievement First Brooklyn Charter Schools' response to the noncompliance findings identified in our audit described in the accompanying schedule of findings and questioned costs. Achievement First Brooklyn Charter Schools' response was not subjected to the other auditing procedures applied in the audit of compliance and, accordingly, we express no opinion on the response.

Report on Internal Control over Compliance

Our consideration of internal control over compliance was for the limited purpose described in the Auditor's Responsibilities for the Audit of Compliance section above and was not designed to identify all deficiencies in internal control over compliance that might be material weaknesses or significant deficiencies in internal control over compliance and therefore, material weaknesses or significant



deficiencies may exist that were not identified. We did not identify any deficiencies in internal control over compliance that we consider to be material weaknesses. However, as discussed below, we did identify certain deficiencies in internal control over compliance that we consider to be a significant deficiency.

A deficiency in internal control over compliance exists when the design or operation of a control over compliance does not allow management or employees, in the normal course of performing their assigned functions, to prevent, or detect and correct, noncompliance with a type of compliance requirement of a federal program on a timely basis. A material weakness in internal control over compliance is a deficiency, or a combination of deficiencies, in internal control over compliance, such that there is a reasonable possibility that material noncompliance with a type of compliance requirement of a federal program will not be prevented, or detected and corrected, on a timely basis. A significant deficiency in internal control over compliance is a deficiency, or a combination of deficiencies, in internal control over compliance with a type of compliance requirement of a federal program that is less severe than a material weakness in internal control over compliance, yet important enough to merit attention by those charged with governance. We consider the deficiency in internal control over compliance described in the accompanying schedule of findings and questioned costs as item 2023-002, to be a significant deficiency.

Our audit was not designed for the purpose of expressing an opinion on the effectiveness of internal control over compliance. Accordingly, no such opinion is expressed. *Government Auditing Standards* requires the auditor to perform limited procedures on Achievement First Brooklyn Charter Schools' response to the internal control over compliance findings identified in our audit described in the accompanying schedule of findings and questioned costs. Achievement First Brooklyn Charter Schools' response was not subjected to the other auditing procedures applied in the audit of compliance and, accordingly, we express no opinion on the response.

The purpose of this report on internal control over compliance is solely to describe the scope of our testing of internal control over compliance and the results of that testing based on the requirements of the Uniform Guidance. Accordingly, this report is not suitable for any other purpose.

Hartford, Connecticut October 31, 2023

Schedule of Expenditures of Federal Awards Year Ended June 30, 2023

Federal grantor/pass-through grantor/program or cluster title	Federal Assistance Listing	Pass-through entity identifying number	Passed through to subrecipients	Total federal expenditures
U.S. Department of Education Passed through New York State Education Department				
Education Department		0021-23-4304		
		0021-23-4308		
		0021-23-4324 0021-23-4326		
		0021-23-4375		
		0021-23-4555		
		0021-23-4940 0021-23-5000		
		0021-23-5085		
Title I Grants to Local	04.040	0021-23-5265	•	Φ 0.400.000
Educational Agencies (LEAs)	84.010	0021-23-5690	\$ -	\$ 3,490,869
		0147-23-4304		
		0147-23-4308		
		0147-23-4324 0147-23-4326		
		0147-23-4375		
		0147-23-4555 0147-23-4940		
		0147-23-4940		
		0147-23-5085		
Supporting Effective Instruction State Grants	84.367	0147-23-5265 0147-23-5690	_	587,364
mistraction state statits	04.001	0147-25-5050	_	307,304
English Language	04.005	0000 00 4004		00.000
Acquisition State Grants	84.365	0293-23-4324	-	80,282
		0204-23-4555		
		0204-23-4940		
		0204-23-4375 0204-23-4325		
		0204-23-4304		
		0204-23-4308 0204-23-4326		
		0204-23-5000		
Student Support and		0204-23-5085		
Academic Enrichment Program	84.424	0204-23-5265	-	265,121
Special Education Cluster (IDEA) Special Education Grants to States (IDEA, Part B) - Total Special Education				
Cluster (IDEA)	84.027	Not applicable	-	1,408,656

Schedule of Expenditures of Federal Awards Year Ended June 30, 2023

Federal grantor/pass-through grantor/program or cluster title	Federal Assistance Listing Number	Pass-through entity identifying number	Passed through to subrecipients	Total federal expenditures
COVID-19 Education Stabilization Fund Elementary and Secondary School Emergency Relief Fund	84.425D	5890-23-4555 5890-23-4940 5890-23-4375 5890-23-4325 5890-23-4304 5890-23-4326 5890-23-5000 5890-23-5085 5890-23-5650	-	8,702,195
Passed through Achievement First, Inc. Charter Schools	84.282	Not applicable		109,826
Total U.S. Department of Education			-	14,644,313
U.S. Department of Agriculture Passed through New York State Education Department Child Nutrition Cluster School Breakfast Program (SBP)	10.553	Not applicable	_	358,620
National School Lunch Program (NSLP)	10.555	Not applicable	-	1,034,769
COVID-19 - National School Lunch Program (NSLP)	10.555	Not applicable		81,046
Total Child Nutrition Cluster				1,474,435
Total Expenditures of Federal Awards			\$ -	\$ 16,118,748

Notes to Schedule of Expenditures of Federal Awards June 30, 2023

Note 1 - Basis of presentation

The accompanying schedule of expenditures of federal awards (the "Schedule") includes the federal award activity of Achievement First Brooklyn Charter Schools (the "School") under programs of the federal government for the year ended June 30, 2023. The information in this Schedule is presented in accordance with the requirements of Title 2 U.S. Code of Federal Regulations Part 200, Uniform Administrative Requirements, Cost Principles, and Audit Requirements for Federal Awards ("Uniform Guidance"). Because the Schedule presents only a selected portion of the operations of the School, it is not intended to and does not present the financial position, changes in net assets, or cash flows of the School.

Note 2 - Summary of significant accounting policies

Expenditures reported on the Schedule are reported on the accrual basis of accounting. Such expenditures are recognized following the cost principles contained in the Uniform Guidance, wherein certain types of expenditures are not allowable or are limited as to reimbursement. Pass through identifying numbers are provided when available.

Note 3 - Indirect cost rate

The School has not elected to use the 10% de minimis indirect cost rate as allowed under the Uniform Guidance.

Schedule of Findings and Questioned Costs Year Ended June 30, 2023

I. Summary of Auditor's Results

Financial Statements:						
Type of report the auditor issufinancial statements audited vaccordance with GAAP:		Unmodified opinion				
Internal control over financial	reporting:					
· ·	Material weakness(es) identified? Significant deficiency(ies) identified?					
Noncompliance material to fir	Noncompliance material to financial statements noted?					
Federal Awards:						
Internal control over major fe	deral programs:					
Material weakness(es) ide Significant deficiency(ies)	yes <u>X</u> no X yesnone reported					
Type of auditor's report issue major federal programs:	Unmodified opinion					
Any audit findings disclosed t reported in accordance w 200.516(a)?		X_ yesno				
Identification of major program	ms:					
CFDA Number(s)	Name of Federal Program	ı or Cluster				
84.425D	COVID-19 Education State Elementary and Second Emergency Relief Fun	ary School				
10.555	Child Nutrition Cluster	u				
Dollar threshold used to distir and type B programs:	nguish between type A	<u>\$750,000</u>				
Auditee qualified as low-risk a	auditee?	yes <u>X</u> no				

Schedule of Findings and Questioned Costs Year Ended June 30, 2023

II. Findings - Financial Statement Audit

Finding No. 2023-001

Criteria

According to the Audit Guide for State University of New York ("SUNY") Authorized Charter Schools, the School is required to perform a criminal history records search which includes the fingerprinting and background checking of all prospective employees. Test results must be obtained to ensure clearance for employment.

Condition

The School did not have records of performing fingerprint and criminal history record checks for all employees hired during the year ended June 30, 2023.

Context

A sample of 40 new hires was selected from a population of 304. We identified exceptions in 5 out of the 40 new hires tested. The sample was not statistically valid.

Cause

The School did not have a clear process for following up on new hire background check clearances.

Effect

The School is not in compliance with the hiring procedures required under the laws, regulations, contracts and grant agreements requirements of the Audit Guide for SUNY Authorized Charter Schools.

Identification as a Repeat Finding

This is not a repeat finding.

Recommendation

The School should review its procedures and internal controls over its performance of fingerprint and criminal history record checks for new hires to ensure compliance with SUNY Charter School requirements. The internal controls should include assuring 100% testing and retaining documentation to support the performance of these checks.

Reporting Views of Responsible Officials

The School will review the procedures and internal controls to SUNY Charter School Requirements to ensure 100% compliance.

Schedule of Findings and Questioned Costs Year Ended June 30, 2023

III. Findings and Questioned Costs - Major Federal Award Programs Audit

Finding No. 2023-002 - COVID-19 Education Stabilization Fund - Elementary and Secondary School Emergency Relief Fund - Assistance Listing Number #84.425D

Criteria

According to 2CFR Part 200.405 of the Office of Management and Budget's Uniform Guidance, a cost is allowable to a particular Federal award or to the cost objective if the goods or services involved are chargeable or assignable to that Federal award or cost objective in accordance with the relative benefits received.

Condition

The School provided a completed claim report for reimbursement of expenses that was finalized internally but not yet submitted to the grantor. The report was not properly reviewed resulting in an overstatement of expenses incurred in the report.

Questioned Costs

The claim report was modified prior to submission to the grantor, therefore there were no questioned costs.

Context

The School submits quarterly claim reports. The final report was not properly reviewed nor prepared.

Cause

Certain costs were double counted within the claims report due to the report not being properly reviewed.

Effect

Lack of a proper review may result in an incorrect claim filing and receipt of funds in excess of allowable costs incurred.

Identification as a Repeat Finding

This is not a repeat finding.

Schedule of Findings and Questioned Costs Year Ended June 30, 2023

Recommendation

Claim reports and supporting schedules should be reviewed prior to finalization by the supervisor of the preparer of the report.

Reporting Views of Responsible Officials

We agree with the finding and will develop procedures to address the finding.



Independent Member of Nexia International cohnreznick.com

SUNY Charter Schools Institute Budget Narrative

Education Corporation Name:	Fiscal Contact:
D.44	Name:
Date:	Email:
1. What steps has the education corporation taken to ensure	it has enacted a conservative budget?

. How much of the education corporation's tier two of the ESSER funds would be spent by September 0, 2023? How much of the tier three ESSER funds does the education corporation plan to spend by eptember 30, 2024?	

3. How does the education corporation ensure the sustainability of programs enacted through the use of ESSER funding once ESSER funding period ends?			

Disclosure of Financial Interest by a Current or Former Trustee Trustee Name: Desiree Dalton Name of Charter School Education Corporation: Achievement First 1. List all positions held on the education corporation Board of Trustees ("Board") (e.g., chair, vice-chair, treasurer, secretary, parent representative, etc.). Parent Representative 2. Are you related, by blood or marriage, to any person employed by the school and/or education corporation? Yes V No If Yes, please describe the nature of your relationship and the person's position, job description, and other responsibilities with the school. 3. Are you related by blood, or marriage, or legal adoption/guardianship to any student currently enrolled in a school operated by the education corporation? If Yes, please describe the nature of your relationship and if the student could benefit from your participation. am the mother of two student enrolled for the 2022-2023 school year No they do not receive any benefits from my participation on the board.

Achievement First

4.	benefit from your participation as a board member of the education corporation?
	☐ Yes ✓ No
	If Yes, please describe the nature of your relationship and if this person could benefit from your participation.
5.	Are you a past, current, or prospective employee of the charter school, education corporation, and/or an entity that provides comprehensive management services ("CMO"), whether for-profit or not-for-profit, which contracts, or may contract, with the charter school or education corporation; or do you serve as an employee, officer, or director of, or own a controlling interest in, a business or entity that contracts, or does business with, or plans to contract or do business with, the charter school, education corporation, and/or a CMO, whether for-profit or not-for-profit, including, but not limited to, the lease of real or personal property to the said entities?
	☐ Yes ✓ No
	If Yes, please provide a description of the position(s) you hold, your responsibilities, your salary and your start date.

6. Identify each interest/transaction (and provide the requested information) that you, any of your immediate family members, and/or any persons who you reside with have held or engaged in with the charter school(s) operated by the education corporation during the time you have served on the Board, and in the six months prior to such service. If there has been no such interest or transaction, check None.

√ None

Date(s)	Nature of financial interest / transaction	Steps taken to avoid a conflict of interest, (e.g., did not vote, did not participate in discussion)	Name of person holding interest or engaging in transaction and relationship to you

Achievement First - Desiree Dalton

7. Identify each individual, business, corporation, union association, firm, partnership, franchise holding company, joint-stock company, business or real estate trust, non-profit organization, or other organization or group of people doing business with the school(s) operated by the education corporation and in which such entity, during the time of your tenure as a trustee, you and/or your immediate family member(s) or person(s) you reside with had a financial interest or other relationship. If you are a member, director, officer, or employee of an organization formally partnered with and/or doing business with the school(s) through a management or services agreement, please identify only the name of the organization, your position in the organization, and the relationship between such organization and the school(s). If there was no financial interest, check None.

√ None

Organization conducting business with the school(s)	Nature of business conducted	Approximate value of the business conducted	Name of Trustee and/or immediate family member of household holding an interest in the organization conducting business with the school(s) and the nature of the interest	Steps taken to avoid conflict of interest

Achievement First - Desiree Dalton

This document is considered a public record and, as such, may be made available to members of the public upon request under the Freedom of Information Law. The personal contact information provided below will be redacted.

Business Te	elephone:			
Business Ac	idress:			-
E-mail Addr	ess:			-
		· · · · · · · · · · · · · · · · · · ·		-
Home Telep	hone:			_
Home Addre	?ss:			
		4		-
	()	л	7/13/2023	
Signature			Date	

Acceptable signature formats include:

- Digitally certified PDF signature
- Print form, manually sign, scan to PDF

Disclosure of Financial Interest by a Current or Former Trustee

Trustee Name: Akeem Frett
Name of Charter School Education Corporation: Achievement First Brooklyn
1. List all positions held on the education corporation Board of Trustees ("Board") (e.g., chair, vice-chair, treasurer, secretary, parent representative, etc.).
No special designations
2. Are you related, by blood or marriage, to any person employed by the school and/or education corporation?
No If Yes, please describe the nature of your relationship and the person's position, job description, and other responsibilities with the school.
3. Are you related by blood, or marriage, or legal adoption/guardianship to any student currently enrolled in a school operated by the education corporation?
No If Yes, please describe the nature of your relationship and if the student could benefit from your participation.

4. Are you related, by blood or marriage, to any person that could otherwise benefit from your participation as a board member of the education corporation?

No

If **Yes**, please describe the nature of your relationship and if this person could benefit from your participation.

5. Are you a past, current, or prospective employee of the charter school, education corporation, and/or an entity that provides comprehensive management services ("CMO"), whether for-profit or not-for-profit, which contracts, or may contract, with the charter school or education corporation; or do you serve as an employee, officer, or director of, or own a controlling interest in, a business or entity that contracts, or does business with, or plans to contract or do business with, the charter school, education corporation, and/or a CMO, whether for-profit or not-for-profit, including, but not limited to, the lease of real

No

or personal property to the said entities?

If **Yes**, please provide a description of the position(s) you hold, your responsibilities, your salary and your start date.

Page 2 of 5

_

6. Identify each interest/transaction (and provide the requested information) that you, any of your immediate family members, and/or any persons who you reside with have held or engaged in with the charter school(s) operated by the education corporation during the time you have served on the Board, and in the six months prior to such service. If there has been no such interest or transaction, check **None**.

✓ None

Date(s)	Nature of financial interest / transaction	Steps taken to avoid a conflict of interest, (e.g., did not vote, did not participate in discussion)	Name of person holding interest or engaging in transaction and relationship to
			you

Page **3** of **5**

0 01 0

7. Identify each individual, business, corporation, union association, firm, partnership, franchise holding company, joint-stock company, business or real estate trust, non-profit organization, or other organization or group of people doing business with the school(s) operated by the education corporation and in which such entity, during the time of your tenure as a trustee, you and/or your immediate family member(s) or person(s) you reside with had a financial interest or other relationship. If you are a member, director, officer, or employee of an organization formally partnered with and/or doing business with the school(s) through a management or services agreement, please identify only the name of the organization, your position in the organization, and the relationship between such organization and the school(s). If there was no financial interest, check None.

✓ None

Organizati on conducting business with the school(s)	Nature of busines s conduct ed	Approxima te value of the business conducted	Name of Trustee and/or immediate family member of household holding an interest in the organization conducting business with the school(s) and the interest	Steps taken to avoid conflict of interest

Page **4** of **5**

This document is considered a public record and, as such, may be made available to members of the public upon request under the Freedom of Information Law. The personal contact information provided below will be redacted.

Business Telephone: 347-536-4651

Business Address: Deloitte, 30 Rockefeller Plaza, New York, NY

10112

E-mail Address: adfrett@gmail.com

Home Telephone: 203-415-5125

Home Address: 807C St. Ann's Ave, Bronx, NY 10451



Signature Date 07/14/2023

Acceptable signature formats include:

- Digitally certified PDF signature
- Print form, manually sign, scan to PDF

last revised 04/2022

Page **5** of **5**

Disclosure of Financial Interest by a Current or Former Trustee Trustee Name: Jonathan Atkeson Name of Charter School Education Corporation: Achievement First 1. List all positions held on the education corporation Board of Trustees ("Board") (e.g., chair, vice-chair, treasurer, secretary, parent representative, etc.). None other than board member. 2. Are you related, by blood or marriage, to any person employed by the school and/or education corporation? Yes V No If Yes, please describe the nature of your relationship and the person's position, job description, and other responsibilities with the school. 3. Are you related by blood, or marriage, or legal adoption/guardianship to any student currently enrolled in a school operated by the education corporation? Yes If Yes, please describe the nature of your relationship and if the student could benefit from your participation.

Achievement First - Jonathan Atkeson

4.	Are you related, by blood or marriage, to any person that could otherwise benefit from your participation as a board member of the education corporation?
	Yes No If Yes, please describe the nature of your relationship and if this person could benefit from your participation.
5.	Are you a past, current, or prospective employee of the charter school, education corporation, and/or an entity that provides comprehensive management services ("CMO"), whether for-profit or not-for-profit, which contracts, or may contract, with the charter school or education corporation; or do you serve as an employee, officer, or director of, or own a controlling interest in, a business or entity that contracts, or does business with, or plans to contract or do business with, the charter school, education corporation, and/or a CMO, whether for-profit or not-for-profit, including, but not limited to, the lease of real or personal property to the said entities?
	If Yes, please provide a description of the position(s) you hold, your responsibilities, your salary and your start date.

Achievement First Jonathan Atkeson

6. Identify each interest/transaction (and provide the requested information) that you, any of your immediate family members, and/or any persons who you reside with have held or engaged in with the charter school(s) operated by the education corporation during the time you have served on the Board, and in the six months prior to such service. If there has been no such interest or transaction, check **None**.

√ None

Date(s)	Nature of financial interest / transaction	Steps taken to avoid a conflict of interest, (e.g., did not vote, did not participate in discussion)	Name of person holding interest or engaging in transaction and relationship to you
			you

Achievement First - Jonathan Atkeson

7. Identify each individual, business, corporation, union association, firm, partnership, franchise holding company, joint-stock company, business or real estate trust, non-profit organization, or other organization or group of people doing business with the school(s) operated by the education corporation and in which such entity, during the time of your tenure as a trustee, you and/or your immediate family member(s) or person(s) you reside with had a financial interest or other relationship. If you are a member, director, officer, or employee of an organization formally partnered with and/or doing business with the school(s) through a management or services agreement, please identify only the name of the organization, your position in the organization, and the relationship between such organization and the school(s). If there was no financial interest, check None.

√ None

Organization conducting business with the school(s)	Nature of business conducted	Approximate value of the business conducted	Name of Trustee and/or immediate family member of household holding an interest in the organization conducting business with the school(s) and the nature of the interest	Steps taken to avoid conflict of interest

Achievement First - Jonathan Atkeson

This document is considered a public record and, as such, may be made available to members of the public upon request under the Freedom of Information Law. The personal contact information provided below will be redacted.

Business Telephone:	
Business Address:	
E-mail Address:	
E man Address.	
Home Telephone:	
Home Address:	
1	
	7/13/2023
Signature	Date

- Digitally certified PDF signature
- Print form, manually sign, scan to PDF

Tr	Trustee Name: Joshua Vidro Name of Charter School Education Corporation:				
Jo					
Na					
Ac	hievement First				
1.	List all positions held on the education corporation Board of Trustees ("Board") (e.g., chair, vice-chair, treasurer, secretary, parent representative, etc.). Board Member				
2.	Are you related, by blood or marriage, to any person employed by the school and/or education corporation? Yes No If Yes, please describe the nature of your relationship and the person's position, job description, and other responsibilities with the school.				
3.	Are you related by blood, or marriage, or legal adoption/guardianship to any student currently enrolled in a school operated by the education corporation? Yes No If Yes, please describe the nature of your relationship and if the student could benefit from your participation.				

Achievement First - Joshua Vidro

4.	Are you related, by blood or marriage, to any person that could otherwise benefit from your participation as a board member of the education corporation? Yes No If Yes, please describe the nature of your relationship and if this person could benefit from your participation.
5.	Are you a past, current, or prospective employee of the charter school, education corporation, and/or an entity that provides comprehensive management services ("CMO"), whether for-profit or not-for-profit, which contracts, or may contract, with the charter school or education corporation; or do you serve as an employee, officer, or director of, or own a controlling interest in, a business or entity that contracts, or does business with, or plans to contract or do business with, the charter school, education corporation, and/or a CMO, whether for-profit or not-for-profit, including, but not limited to, the lease of real or personal property to the said entities?
	Yes No
	If Yes , please provide a description of the position(s) you hold, your responsibilities, your salary and your start date.

Achievement First Joshua Vidro

6. Identify each interest/transaction (and provide the requested information) that you, any of your immediate family members, and/or any persons who you reside with have held or engaged in with the charter school(s) operated by the education corporation during the time you have served on the Board, and in the six months prior to such service. If there has been no such interest or transaction, check **None**.

/	None

Date(s)	Nature of financial interest / transaction	Steps taken to avoid a conflict of interest, (e.g., did not vote, did not participate in discussion)	Name of person holding interest or engaging in transaction and relationship to you

Achievement First Joshua Vidro

7. Identify each individual, business, corporation, union association, firm, partnership, franchise holding company, joint-stock company, business or real estate trust, non-profit organization, or other organization or group of people doing business with the school(s) operated by the education corporation and in which such entity, during the time of your tenure as a trustee, you and/or your immediate family member(s) or person(s) you reside with had a financial interest or other relationship. If you are a member, director, officer, or employee of an organization formally partnered with and/or doing business with the school(s) through a management or services agreement, please identify only the name of the organization, your position in the organization, and the relationship between such organization and the school(s). If there was no financial interest, check **None**.

✓ None

Organization conducting business with the school(s)	Nature of business conducted	Approximate value of the business conducted	Name of Trustee and/or immediate family member of household holding an interest in the organization conducting business with the school(s) and the nature of the interest	Steps taken to avoid conflict of interest

This document is considered a public record and, as such, may be made available to members of the public upon request under the Freedom of Information Law. The personal contact information provided below will be redacted.

Business Telephone:	
Business Address:	
E-mail Address:	
Home Telephone:	
Home Address:	
Signature	 Date

- Digitally certified PDF signature
- Print form, manually sign, scan to PDF

Tr	Trustee Name:				
Na	ame of Charter School Education Corporation:				
1.	List all positions held on the education corporation Board of Trustees ("Board") (e.g., chair, vice-chair, treasurer, secretary, parent representative, etc.).				
2.	Are you related, by blood or marriage, to any person employed by the school and/or education corporation? Yes No If Yes, please describe the nature of your relationship and the person's position, job description, and other responsibilities with the school.				
3.	Are you related by blood, or marriage, or legal adoption/guardianship to any student currently enrolled in a school operated by the education corporation? Yes No If Yes, please describe the nature of your relationship and if the student could benefit from your participation.				

4. Are you related, by blood or marriage, to any person that could otherwise benefit from your participation as a board member of the education corporation?

Yes No

If **Yes**, please describe the nature of your relationship and if this person could benefit from your participation.

5. Are you a past, current, or prospective employee of the charter school, education corporation, and/or an entity that provides comprehensive management services ("CMO"), whether for-profit or not-for-profit, which contracts, or may contract, with the charter school or education corporation; or do you serve as an employee, officer, or director of, or own a controlling interest in, a business or entity that contracts, or does business with, or plans to contract or do business with, the charter school, education corporation, and/or a CMO, whether for-profit or not-for-profit, including, but not limited to, the lease of real or personal property to the said entities?

Yes No

If **Yes**, please provide a description of the position(s) you hold, your responsibilities, your salary and your start date.

_

6. Identify each interest/transaction (and provide the requested information) that you, any of your immediate family members, and/or any persons who you reside with have held or engaged in with the charter school(s) operated by the education corporation during the time you have served on the Board, and in the six months prior to such service. If there has been no such interest or transaction, check **None**.

Date(s)	Nature of financial interest / transaction	Steps taken to avoid a conflict of interest, (e.g., did not vote, did not participate in discussion)	Name of person holding interest or engaging in transaction and relationship to

7. Identify each individual, business, corporation, union association, firm, partnership, franchise holding company, joint-stock company, business or real estate trust, non-profit organization, or other organization or group of people doing business with the school(s) operated by the education corporation and in which such entity, during the time of your tenure as a trustee, you and/or your immediate family member(s) or person(s) you reside with had a financial interest or other relationship. If you are a member, director, officer, or employee of an organization formally partnered with and/or doing business with the school(s) through a management or services agreement, please identify only the name of the organization, your position in the organization, and the relationship between such organization and the school(s). If there was no financial interest, check **None**.

Organization conducting business with the school(s)	Nature of business conducted	Approximate value of the business conducted	Name of Trustee and/or immediate family member of household holding an interest in the organization conducting business with the school(s) and the nature of the interest	Steps taken to avoid conflict of interest

This document is considered a public record and, as such, may be made available to members of the public upon request under the Freedom of Information Law. The personal contact information provided below will be redacted.

Signature	Date	
Home Address:		
Home Telephone:		
E-mail Address:		
Business Address:		
Business Telephone:		

- Digitally certified PDF signature
- Print form, manually sign, scan to PDF

Tr	Trustee Name: Name of Charter School Education Corporation:				
Na					
1.	List all positions held on the education corporation Board of Trustees ("Board") (e.g., chair, vice-chair, treasurer, secretary, parent representative, etc.).				
2.	Are you related, by blood or marriage, to any person employed by the school and/or education corporation? Yes No If Yes, please describe the nature of your relationship and the person s position, job description, and other responsibilities with the school.				
3.	Are you related by blood, or marriage, or legal adoption/guardianship to any student currently enrolled in a school operated by the education corporation? Yes No If Yes, please describe the nature of your relationship and if the student could benefit from your participation.				

4. Are you related, by blood or marriage, to any person that could otherwise benefit from your participation as a board member of the education corporation?

Yes No

If **Yes**, please describe the nature of your relationship and if this person could benefit from your participation.

5. Are you a past, current, or prospective employee of the charter school, education corporation, and/or an entity that provides comprehensive management services ("CMO"), whether for-profit or not-for-profit, which contracts, or may contract, with the charter school or education corporation; or do you serve as an employee, officer, or director of, or own a controlling interest in, a business or entity that contracts, or does business with, or plans to contract or do business with, the charter school, education corporation, and/or a CMO, whether for-profit or not-for-profit, including, but not limited to, the lease of real or personal property to the said entities?

Yes No

If **Yes**, please provide a description of the position(s) you hold, your responsibilities, your salary and your start date.

_

6. Identify each interest/transaction (and provide the requested information) that you, any of your immediate family members, and/or any persons who you reside with have held or engaged in with the charter school(s) operated by the education corporation during the time you have served on the Board, and in the six months prior to such service. If there has been no such interest or transaction, check **None**.

Date(s)	Nature of financial interest / transaction	Steps taken to avoid a conflict of interest, (e.g., did not vote, did not participate in discussion)	Name of person holding interest or engaging in transaction and relationship to you
			you

7. Identify each individual, business, corporation, union association, firm, partnership, franchise holding company, joint-stock company, business or real estate trust, non-profit organization, or other organization or group of people doing business with the school(s) operated by the education corporation and-in which such entity, during the time of your tenure as a trustee, you and/or your immediate family member(s) or person(s) you reside with had a financial interest or other relationship. If you are a member, director, officer, or employee of an organization formally partnered with and/or doing business with the school(s) through a management or services agreement, please identify only the name of the organization, your position in the organization, and the relationship between such organization and the school(s). If there was no financial interest, check **None**.

Organization conducting business with the school(s)	Nature of business conducted	Approximate value of the business conducted	Name of Trustee and/or immediate family member of household holding an interest in the organization conducting business with the school(s) and the nature of the interest	Steps taken to avoid conflict of interest

This document is considered a public record and, as such, may be made available to members of the public upon request under the Freedom of Information Law. The personal contact information provided below will be redacted.

Business Telephone:	
Business Address:	
E-mail Address:	
Home Telephone:	
Home Address:	
O	
Signature	Date

- Digitally certified PDF signature
- Print form, manually sign, scan to PDF

Tr	Trustee Name: Name of Charter School Education Corporation:				
Na					
1.	List all positions held on the education corporation Board of Trustees ("Board") (e.g., chair, vice-chair, treasurer, secretary, parent representative, etc.).				
2.	Are you related, by blood or marriage, to any person employed by the school and/or education corporation? Yes No If Yes, please describe the nature of your relationship and the person s position, job description, and other responsibilities with the school.				
3.	Are you related by blood, or marriage, or legal adoption/guardianship to any student currently enrolled in a school operated by the education corporation? Yes No If Yes, please describe the nature of your relationship and if the student could benefit from your participation.				

4. Are you related, by blood or marriage, to any person that could otherwise benefit from your participation as a board member of the education corporation?

Yes No

If **Yes**, please describe the nature of your relationship and if this person could benefit from your participation.

5. Are you a past, current, or prospective employee of the charter school, education corporation, and/or an entity that provides comprehensive management services ("CMO"), whether for-profit or not-for-profit, which contracts, or may contract, with the charter school or education corporation; or do you serve as an employee, officer, or director of, or own a controlling interest in, a business or entity that contracts, or does business with, or plans to contract or do business with, the charter school, education corporation, and/or a CMO, whether for-profit or not-for-profit, including, but not limited to, the lease of real or personal property to the said entities?

Yes No

If **Yes**, please provide a description of the position(s) you hold, your responsibilities, your salary and your start date.

_

6. Identify each interest/transaction (and provide the requested information) that you, any of your immediate family members, and/or any persons who you reside with have held or engaged in with the charter school(s) operated by the education corporation during the time you have served on the Board, and in the six months prior to such service. If there has been no such interest or transaction, check **None**.

Date(s)	Nature of financial interest / transaction	Steps taken to avoid a conflict of interest, (e.g., did not vote, did not participate in discussion)	Name of person holding interest or engaging in transaction and relationship to you
			you

7. Identify each individual, business, corporation, union association, firm, partnership, franchise holding company, joint-stock company, business or real estate trust, non-profit organization, or other organization or group of people doing business with the school(s) operated by the education corporation and-in which such entity, during the time of your tenure as a trustee, you and/or your immediate family member(s) or person(s) you reside with had a financial interest or other relationship. If you are a member, director, officer, or employee of an organization formally partnered with and/or doing business with the school(s) through a management or services agreement, please identify only the name of the organization, your position in the organization, and the relationship between such organization and the school(s). If there was no financial interest, check **None**.

Organization conducting business with the school(s)	Nature of business conducted	Approximate value of the business conducted	Name of Trustee and/or immediate family member of household holding an interest in the organization conducting business with the school(s) and the nature of the interest	Steps taken to avoid conflict of interest

This document is considered a public record and, as such, may be made available to members of the public upon request under the Freedom of Information Law. The personal contact information provided below will be redacted.

Business Telephone:	
Business Address:	
E-mail Address:	
Home Telephone:	
Home Address:	
 Signature	Date

- Digitally certified PDF signature
- Print form, manually sign, scan to PDF

Tr	Trustee Name: Name of Charter School Education Corporation:				
Na					
1.	List all positions held on the education corporation Board of Trustees ("Board") (e.g., chair, vice-chair, treasurer, secretary, parent representative, etc.).				
2.	Are you related, by blood or marriage, to any person employed by the school and/or education corporation? Yes No If Yes, please describe the nature of your relationship and the person's position, job description, and other responsibilities with the school.				
3.	Are you related by blood, or marriage, or legal adoption/guardianship to any student currently enrolled in a school operated by the education corporation? Yes No If Yes, please describe the nature of your relationship and if the student could benefit from your participation.				

4. Are you related, by blood or marriage, to any person that could otherwise benefit from your participation as a board member of the education corporation?

Yes No

If **Yes**, please describe the nature of your relationship and if this person could benefit from your participation.

5. Are you a past, current, or prospective employee of the charter school, education corporation, and/or an entity that provides comprehensive management services ("CMO"), whether for-profit or not-for-profit, which contracts, or may contract, with the charter school or education corporation; or do you serve as an employee, officer, or director of, or own a controlling interest in, a business or entity that contracts, or does business with, or plans to contract or do business with, the charter school, education corporation, and/or a CMO, whether for-profit or not-for-profit, including, but not limited to, the lease of real or personal property to the said entities?

Yes No

If **Yes**, please provide a description of the position(s) you hold, your responsibilities, your salary and your start date.

_

6. Identify each interest/transaction (and provide the requested information) that you, any of your immediate family members, and/or any persons who you reside with have held or engaged in with the charter school(s) operated by the education corporation during the time you have served on the Board, and in the six months prior to such service. If there has been no such interest or transaction, check **None**.

Date(s)	Nature of financial interest / transaction	Steps taken to avoid a conflict of interest, (e.g., did not vote, did not participate in discussion)	Name of person holding interest or engaging in transaction and relationship to

7. Identify each individual, business, corporation, union association, firm, partnership, franchise holding company, joint-stock company, business or real estate trust, non-profit organization, or other organization or group of people doing business with the school(s) operated by the education corporation and in which such entity, during the time of your tenure as a trustee, you and/or your immediate family member(s) or person(s) you reside with had a financial interest or other relationship. If you are a member, director, officer, or employee of an organization formally partnered with and/or doing business with the school(s) through a management or services agreement, please identify only the name of the organization, your position in the organization, and the relationship between such organization and the school(s). If there was no financial interest, check **None**.

Organization conducting business with the school(s)	Nature of business conducted	Approximate value of the business conducted	Name of Trustee and/or immediate family member of household holding an interest in the organization conducting business with the school(s) and the nature of the interest	Steps taken to avoid conflict of interest

This document is considered a public record and, as such, may be made available to members of the public upon request under the Freedom of Information Law. The personal contact information provided below will be redacted.

Business Telephone:		
Business Address:		
	· · · · · · · · · · · · · · · · · · ·	
E-mail Address:		
Home Telephone:		
Home Address:		
Signature	 Date	

- Digitally certified PDF signature
- Print form, manually sign, scan to PDF

Tr	Trustee Name: Name of Charter School Education Corporation:			
Na				
1.	List all positions held on the education corporation Board of Trustees ("Board") (e.g., chair, vice-chair, treasurer, secretary, parent representative, etc.).			
2.	Are you related, by blood or marriage, to any person employed by the school and/or education corporation? Yes No If Yes, please describe the nature of your relationship and the person s position, job description, and other responsibilities with the school.			
3.	Are you related by blood, or marriage, or legal adoption/guardianship to any student currently enrolled in a school operated by the education corporation? Yes No If Yes, please describe the nature of your relationship and if the student could benefit from your participation.			

4. Are you related, by blood or marriage, to any person that could otherwise benefit from your participation as a board member of the education corporation?

Yes No

If **Yes**, please describe the nature of your relationship and if this person could benefit from your participation.

5. Are you a past, current, or prospective employee of the charter school, education corporation, and/or an entity that provides comprehensive management services ("CMO"), whether for-profit or not-for-profit, which contracts, or may contract, with the charter school or education corporation; or do you serve as an employee, officer, or director of, or own a controlling interest in, a business or entity that contracts, or does business with, or plans to contract or do business with, the charter school, education corporation, and/or a CMO, whether for-profit or not-for-profit, including, but not limited to, the lease of real or personal property to the said entities?

Yes No

If **Yes**, please provide a description of the position(s) you hold, your responsibilities, your salary and your start date.

_

6. Identify each interest/transaction (and provide the requested information) that you, any of your immediate family members, and/or any persons who you reside with have held or engaged in with the charter school(s) operated by the education corporation during the time you have served on the Board, and in the six months prior to such service. If there has been no such interest or transaction, check **None**.

Date(s)	Nature of financial interest / transaction	Steps taken to avoid a conflict of interest, (e.g., did not vote, did not participate in discussion)	Name of person holding interest or engaging in transaction and relationship to you
			you

7. Identify each individual, business, corporation, union association, firm, partnership, franchise holding company, joint-stock company, business or real estate trust, non-profit organization, or other organization or group of people doing business with the school(s) operated by the education corporation and-in which such entity, during the time of your tenure as a trustee, you and/or your immediate family member(s) or person(s) you reside with had a financial interest or other relationship. If you are a member, director, officer, or employee of an organization formally partnered with and/or doing business with the school(s) through a management or services agreement, please identify only the name of the organization, your position in the organization, and the relationship between such organization and the school(s). If there was no financial interest, check **None**.

Organization conducting business with the school(s)	Nature of business conducted	Approximate value of the business conducted	Name of Trustee and/or immediate family member of household holding an interest in the organization conducting business with the school(s) and the nature of the interest	Steps taken to avoid conflict of interest

This document is considered a public record and, as such, may be made available to members of the public upon request under the Freedom of Information Law. The personal contact information provided below will be redacted.

7/18/23	
	
	7/18/23

- Digitally certified PDF signature
- Print form, manually sign, scan to PDF

Trustee Name:

TAMIKA BRAdler
Name of Charter School Education Corporation: Achievement First Brooklyn 1. List all positions held on the education corporation Board of Trustees ("Board") (e.g., chair, vice-chair, treasurer, secretary, parent representative, etc.). PARENT PRESENTATIVE
2. Are you related, by blood or marriage, to any person employed by the school and/or education corporation? Yes No If Yes, please describe the nature of your relationship and the person's position, job description, and other responsibilities with the school.
Are you related by blood, or marriage, or legal adoption/guardianship to a student currently enrolled in a school operated by the education corporation. If Yes, please describe the nature of your relationship and if the student could benefit from your participation. I'M AM BOUD TEATHUR AUNT NEPHEN RAYNAL CAVATA
Page 1 of 5

4. Are you related, by blood or marriage, to any person that could otherwise benefit from your participation as a board member of the education corporation? Yes No If Yes, please describe the nature of your relationship and if this person could benefit from your participation.
My Nephen RAYNA (carvy.
IS A Scholar At Achievement First
Since Kindergalten. Now he is 501Ng to the Josh AT Achieve ment Firs 501Ng Brooklyn High School For this upcom 5. Are you a past, current, or prospective employee of the charter school,
5. Are you a past, current, or prospective employee of the charter school, education corporation, and/or an entity that provides comprehensive management services ("CMO"), whether for-profit or not-for-profit, which contracts, or may contract, with the charter school or education corporation; or do you serve as an employee, officer, or director of, or own a controlling interest in, a business or entity that contracts, or does business with, or plans to contract or do business with, the charter school, education corporation, and/or a CMO, whether for-profit or not-for-profit, including, but not limited to, the lease of real or personal property to the said entities?
Yes No
If Yes, please provide a description of the position(s) you hold, your responsibilities, your salary and your start date.

6. Identify each interest/transaction (and provide the requested information) that you, any of your immediate family members, and/or any persons who you reside with have held or engaged in with the charter school(s) operated by the education corporation during the time you have served on the Board, and in the six months prior to such service. If there has been no such interest or transaction, check **None**.

Date(s)	Nature of financial interest / transaction	Steps taken to avoid a conflict of interest, (e.g., did not vote, did not participate in discussion)	Name of person holding interest or engaging in transaction and relationship to you	

7. Identify each individual, business, corporation, union association, firm, partnership, franchise holding company, joint-stock company, business or real estate trust, non-profit organization, or other organization or group of people doing business with the school(s) operated by the education corporation and in which such entity, during the time of your tenure as a trustee, you and/or your immediate family member(s) or person(s) you reside with had a financial interest or other relationship. If you are a member, director, officer, or employee of an organization formally partnered with and/or doing business with the school(s) through a management or services agreement, please identify only the name of the organization, your position in the organization, and the relationship between such organization and the school(s). If there was no financial interest, check None.

Organization conducting business with the school(s)	Nature of business conducted	Approximate value of the business conducted	Name of Trustee and/or immediate family member of household holding an interest in the organization conducting business with the school(s) and the nature of the interest	Steps taken to avoid conflict of interest
			IIIICICSI	

Business Address: E-mail Address: Home Telephone: 7 27 2023		7/27/20	23
E-mail Address: Home Telephone:			
E-mail Address: Home Telephone:			
E-mail Address: Home Telephone:			
E-mail Address:	Home Address:		
E-mail Address:	Home Telephone:		
E-mail Address:			
Business Address:	E-mail Address:		
Business Address:	MA		
NA	Business Address:		
Business Telephone:	NA		

Acceptable signature formats include:

- Digitally certified PDF signature
- Print form, manually sign, scan to PDF

last revised

Trustee Name:
WARREN STUART ST CLAIR YOUNG
Name of Charter School Education Corporation:
ACHIEVMENT FIRST BROOKLYN
 List all positions held on the education corporation Board of Trustees ("Board") (e.g., chair, vice-chair, treasurer, secretary, parent representative, etc.).
Treasurer
· Chair of the finance committee
2. Are you related, by blood or marriage, to any person employed by the school and/or education corporation?
Yes No If Yes, please describe the nature of your relationship and the person's position, job description, and other responsibilities with the school.
3. Are you related by blood, or marriage, or legal adoption/guardianship to any
student currently enrolled in a school operated by the education corporation?
Yes X No
If Yes , please describe the nature of your relationship and if the student could benefit from your participation.

4.	Are you related, by blood or marriage, to any person that could otherwise benefit from your participation as a board member of the education corporation?
	Yes No If Yes, please describe the nature of your relationship and if this person could benefit from your participation.
5.	Are you a past, current, or prospective employee of the charter school, education corporation, and/or an entity that provides comprehensive management services ("CMO"), whether for-profit or not-for-profit, which contracts, or may contract, with the charter school or education corporation; or do you serve as an employee, officer, or director of, or own a controlling interest in, a business or entity that contracts, or does business with, or plans to contract or do business with, the charter school, education corporation, and/or a CMO, whether for-profit or not-for-profit, including, but not limited to, the lease of real or personal property to the said entities?
	Yes No
	If Yes , please provide a description of the position(s) you hold, your responsibilities, your salary and your start date.

6. Identify each interest/transaction (and provide the requested information) that you, any of your immediate family members, and/or any persons who you reside with have held or engaged in with the charter school(s) operated by the education corporation during the time you have served on the Board, and in the six months prior to such service. If there has been no such interest or transaction, check None.

Date(s)	Nature of financial interest / transaction	Steps taken to avoid a conflict of interest, (e.g., did not vote, did not participate in discussion)	Name of person holding interest or engaging in transaction and relationship to you

7. Identify each individual, business, corporation, union association, firm, partnership, franchise holding company, joint-stock company, business or real estate trust, non-profit organization, or other organization or group of people doing business with the school(s) operated by the education corporation and in which such entity, during the time of your tenure as a trustee, you and/or your immediate family member(s) or person(s) you reside with had a financial interest or other relationship. If you are a member, director, officer, or employee of an organization formally partnered with and/or doing business with the school(s) through a management or services agreement, please identify only the name of the organization, your position in the organization, and the relationship between such organization and the school(s). If there was no financial interest, check **None**.

Organization conducting business with the school(s)	Nature of business conducted	Approximate value of the business conducted	Name of Trustee and/or immediate family member of household holding an interest in the organization conducting business with the school(s) and the nature of the interest	Steps taken to avoid conflict of interest

Business Telephone:	
Business Address:	
E-mail Address:	
Home Telephone:	
Home Address:	J
	7/25/2023
Signature	Date

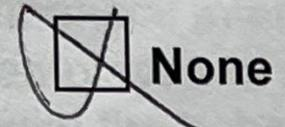
Acceptable signature formats include:

- Digitally certified PDF signature
- Print form, manually sign, scan to PDF

	Alison Richardson
Na A	ame of Charter School Education Corporation: tchievement First
1.	List all positions held on the education corporation Board of Trustees ("Board") (e.g., chair, vice-chair, treasurer, secretary, parent representative, etc.). VICE-chair Chair of Academue Commuttee
2.	Are you related, by blood or marriage, to any person employed by the school and/or education corporation? Yes No If Yes, please describe the nature of your relationship and the person's position, job description, and other responsibilities with the school.
3.	Are you related by blood, or marriage, or legal adoption/guardianship to any student currently enrolled in a school operated by the education corporation? Yes No If Yes, please describe the nature of your relationship and if the student could benefit from your participation.

4.	Are you related, by blood or marriage, to any person that could otherwise benefit from your participation as a board member of the education corporation
	Yes W No
	If Yes , please describe the nature of your relationship and if this person could benefit from your participation.
	Are you a past, current, or prospective employee of the charter school, education corporation, and/or an entity that provides comprehensive management services ("CMO"), whether for-profit or not-for-profit, which contracts, or may contract, with the charter school or education corporation; or do you serve as an employee, officer, or director of, or own a controlling interest in, a business or entity that contracts, or does business with, or plans to contract or do business with, the charter school, education corporation, and/or a CMO, whether for-profit or not-for-profit, including, but not limited to, the lease of real or personal property to the said entities? Yes No If Yes, please provide a description of the position(s) you hold, your responsibilities, your salary and your start date.

6. Identify each interest/transaction (and provide the requested information) that you, any of your immediate family members, and/or any persons who you reside with have held or engaged in with the charter school(s) operated by the education corporation during the time you have served on the Board, and in the six months prior to such service. If there has been no such interest or transaction, check **None**.



Date(s) Nature of financial interest / transaction		Steps taken to avoid a conflict of interest, (e.g., did not vote, did not participate in discussion)	Name of person holding interest or engaging in transaction and relationship to you	

7. Identify each individual, business, corporation, union association, firm, partnership, franchise holding company, joint-stock company, business or real estate trust, non-profit organization, or other organization or group of people doing business with the school(s) operated by the education corporation and in which such entity, during the time of your tenure as a trustee, you and/or your immediate family member(s) or person(s) you reside with had a financial interest or other relationship. If you are a member, director, officer, or employee of an organization formally partnered with and/or doing business with the school(s) through a management or services agreement, please identify only the name of the organization, your position in the organization, and the relationship between such organization and the school(s). If there was no financial interest, check **None**.

Organization conducting business with the school(s)	Nature of business conducted	Approximate value of the business conducted	Name of Trustee and/or immediate family member of household holding an interest in the organization conducting business with the school(s) and the nature of the interest	Steps taken to avoid conflict of interest

Business Telephone:	
Business Address:	
E-mail Address:	
Home Telephone:	
aport	
Home Address:	
abort	
	7/31/23
Signature	Date /
Acceptable signature formats include: • Digitally certified PDF signature	

• Print form, manually sign, scan to PDF

Tr	Trustee Name:				
Na	Name of Charter School Education Corporation:				
1.	List all positions held on the education corporation Board of Trustees ("Board") (e.g., chair, vice-chair, treasurer, secretary, parent representative, etc.). Board, Executive Committee				
2.	Are you related, by blood or marriage, to any person employed by the school and/or education corporation? Yes No If Yes, please describe the nature of your relationship and the person s position, job description, and other responsibilities with the school.				
3.	student currently enrolled in a school operated by the education corporation?				
	Yes No If Yes, please describe the nature of your relationship and if the student could benefit from your participation.				

4. Are you related, by blood or marriage, to any person that could otherwise benefit from your participation as a board member of the education corporation?

Yes No

If **Yes**, please describe the nature of your relationship and if this person could benefit from your participation.

5. Are you a past, current, or prospective employee of the charter school, education corporation, and/or an entity that provides comprehensive management services ("CMO"), whether for-profit or not-for-profit, which contracts, or may contract, with the charter school or education corporation; or do you serve as an employee, officer, or director of, or own a controlling interest in, a business or entity that contracts, or does business with, or plans to contract or do business with, the charter school, education corporation, and/or a CMO, whether for-profit or not-for-profit, including, but not limited to, the lease of real or personal property to the said entities?

Yes No

If **Yes**, please provide a description of the position(s) you hold, your responsibilities, your salary and your start date.

_

6. Identify each interest/transaction (and provide the requested information) that you, any of your immediate family members, and/or any persons who you reside with have held or engaged in with the charter school(s) operated by the education corporation during the time you have served on the Board, and in the six months prior to such service. If there has been no such interest or transaction, check **None**.

Date(s)	Nature of financial interest / transaction	Steps taken to avoid a conflict of interest, (e.g., did not vote, did not participate in discussion)	Name of person holding interest or engaging in transaction and relationship to you
			you

7. Identify each individual, business, corporation, union association, firm, partnership, franchise holding company, joint-stock company, business or real estate trust, non-profit organization, or other organization or group of people doing business with the school(s) operated by the education corporation and in which such entity, during the time of your tenure as a trustee, you and/or your immediate family member(s) or person(s) you reside with had a financial interest or other relationship. If you are a member, director, officer, or employee of an organization formally partnered with and/or doing business with the school(s) through a management or services agreement, please identify only the name of the organization, your position in the organization, and the relationship between such organization and the school(s). If there was no financial interest, check **None**.

Organization conducting business with the school(s)	Nature of business conducted	Approximate value of the business conducted	Name of Trustee and/or immediate family member of household holding an interest in the organization conducting business with the school(s) and the nature of the interest	Steps taken to avoid conflict of interest

Signature	Date	
	07/24/2023	
		_
Home Address:		
Home Telephone:		
		_
E-mail Address:		
		_
Business Address:		_
Business Telephone:		

Acceptable signature formats include:

- Digitally certified PDF signature
- Print form, manually sign, scan to PDF

Tr	Trustee Name:			
Name of Charter School Education Corporation:				
1.	List all positions held on the education corporation Board of Trustees ("Board") (e.g., chair, vice-chair, treasurer, secretary, parent representative, etc.).			
2.	Are you related, by blood or marriage, to any person employed by the school and/or education corporation? Yes No If Yes, please describe the nature of your relationship and the person's position, job description, and other responsibilities with the school.			
3.	Are you related by blood, or marriage, or legal adoption/guardianship to any student currently enrolled in a school operated by the education corporation? Yes No If Yes, please describe the nature of your relationship and if the student could benefit from your participation.			

4. Are you related, by blood or marriage, to any person that could otherwise benefit from your participation as a board member of the education corporation?

Yes No

If **Yes**, please describe the nature of your relationship and if this person could benefit from your participation.

5. Are you a past, current, or prospective employee of the charter school, education corporation, and/or an entity that provides comprehensive management services ("CMO"), whether for-profit or not-for-profit, which contracts, or may contract, with the charter school or education corporation; or do you serve as an employee, officer, or director of, or own a controlling interest in, a business or entity that contracts, or does business with, or plans to contract or do business with, the charter school, education corporation, and/or a CMO, whether for-profit or not-for-profit, including, but not limited to, the lease of real or personal property to the said entities?

Yes No

If **Yes**, please provide a description of the position(s) you hold, your responsibilities, your salary and your start date.

_

6. Identify each interest/transaction (and provide the requested information) that you, any of your immediate family members, and/or any persons who you reside with have held or engaged in with the charter school(s) operated by the education corporation during the time you have served on the Board, and in the six months prior to such service. If there has been no such interest or transaction, check **None**.

Date(s)	Nature of financial interest / transaction	Steps taken to avoid a conflict of interest, (e.g., did not vote, did not participate in discussion)	Name of person holding interest or engaging in transaction and relationship to

7. Identify each individual, business, corporation, union association, firm, partnership, franchise holding company, joint-stock company, business or real estate trust, non-profit organization, or other organization or group of people doing business with the school(s) operated by the education corporation and in which such entity, during the time of your tenure as a trustee, you and/or your immediate family member(s) or person(s) you reside with had a financial interest or other relationship. If you are a member, director, officer, or employee of an organization formally partnered with and/or doing business with the school(s) through a management or services agreement, please identify only the name of the organization, your position in the organization, and the relationship between such organization and the school(s). If there was no financial interest, check **None**.

Organization conducting business with the school(s)	Nature of business conducted	Approximate value of the business conducted	Name of Trustee and/or immediate family member of household holding an interest in the organization conducting business with the school(s) and the nature of the interest	Steps taken to avoid conflict of interest

Business Telephone:	
Business Address:	
E-mail Address:	
Home Telephone:	
Home Address:	
	- 7/11/23
Signature	Date

Acceptable signature formats include:

- Digitally certified PDF signature
- · Print form, manually sign, scan to PDF

T	Trustee Name: Amy Arthur Samuels				
Α					
N	ame of Charter School Education Corporation:				
	chievement First				
1.	List all positions held on the education corporation Board of Trustees ("Board") (e.g., chair, vice-chair, treasurer, secretary, parent representative, etc.).				
	Board member				
2.	Are you related, by blood or marriage, to any person employed by the school and/or education corporation?				
	Yes No				
	If Yes , please describe the nature of your relationship and the person's position, job description, and other responsibilities with the school.				
_					
3.	Are you related by blood, or marriage, or legal adoption/guardianship to any				
	student currently enrolled in a school operated by the education corporation?				
	Yes No				
	If Yes , please describe the nature of your relationship and if the student could benefit from your participation				

4. Are you related, by blood or marriage, to any person that could otherwise benefit from your participation as a board member of the education corporation?
Yes No
If Yes, please describe the nature of your relationship and if this person could benefit from your participation.

5. Are you a past, current, or prospective employee of the charter school, education corporation, and/or an entity that provides comprehensive management services ("CMO"), whether for-profit or not-for-profit, which contracts, or may contract, with the charter school or education corporation; or do you serve as an employee, officer, or director of, or own a controlling interest in, a business or entity that contracts, or does business with, or plans to contract or do business with, the charter school, education corporation, and/or a CMO, whether for-profit or not-for-profit, including, but not limited to, the lease of real or personal property to the said entities?

Yes V No

If **Yes**, please provide a description of the position(s) you hold, your responsibilities, your salary and your start date.

6. Identify each interest/transaction (and provide the requested information) that you, any of your immediate family members, and/or any persons who you reside with have held or engaged in with the charter school(s) operated by the education corporation during the time you have served on the Board, and in the six months prior to such service. If there has been no such interest or transaction, check None.

✓ None

Date(s)	Nature of financial interest / transaction	Steps taken to avoid a conflict of interest, (e.g., did not vote, did not participate in discussion)	Name of person holding interest or engaging in transaction and relationship to
		-	


7. Identify each individual, business, corporation, union association, firm, partnership, franchise holding company, joint-stock company, business or real estate trust, non-profit organization, or other organization or group of people doing business with the school(s) operated by the education corporation and in which such entity, during the time of your tenure as a trustee, you and/or your immediate family member(s) or person(s) you reside with had a financial interest or other relationship. If you are a member, director, officer, or employee of an organization formally partnered with and/or doing business with the school(s) through a management or services agreement, please identify only the name of the organization, your position in the organization, and the relationship between such organization and the school(s). If there was no financial interest, check **None**.

Organization conducting business with the school(s)	Nature of business conducted	Approximate value of the business conducted	Name of Trustee and/or immediate family member of household holding an interest in the organization conducting business with the school(s) and the nature of the interest	Steps taken to avoid conflict of interest

Business Telephone:	
Business Address:	
E-mail Address:	
Home Telephone:	
Home Address:	
	•
	07/07/0000
2: //	07/27/2023
Signature	Date

Acceptable signature formats include:

- Digitally certified PDF signature
- Print form, manually sign, scan to PDF



Month	Student	Teacher
August	6	18
September	20	20
October	20	21
November	18	18
December	16	16
	16	17
January		
February	16	16
March	21	20
April	16	17
May	21	22
June	14	14
School Based PD Days	-1	1
TOTAL	183	200
TOTAL	183	200
istrict vs. AF Comparison		
	First Day	Last Day
istrict	Sept 7	June 26
F	August 24	June 21
District Days Off	Dates	AF OFF?
Labor Day	9/4/2023	Yes
Yom Kippur	9/25/2023	No
Columbus Day/Indigenous	10/9/2023	Yes
People's Day	10/9/2023	res
Veterans Day Observed	10/11/2023	Yes
Thanksgiving	11/23/2023 - 11/24/2023	Yes
Winter Holiday	12/25/2023 - 1/5/2024	Yes
MLK Day	1/15/2024	Yes
Midwinter Recess	2/19/2024-2/23/2024	Yes
Spring Break	4/19/2024-4/26/2024	Yes
Memorial Day	5/27/2024	Yes
Juneteeth	6/19/2024	Yes
eport Card Cycles- For HS Quart		Report Card Nights
Trimester 1 Begins	8/24	
Trimester 1 Midpoint	10/7	
Trimester 2 Begins	11/13	
Trimester 2 Midpoint	1/19	
Trimester 3 Begins	3/11	
Trimester 3 Midpoint	5/3	